

# **October 11 - 13**



Women's 400m Freestyle 400 m nage libre - femmes

### **Entry List by Event**

### As of WED 9 OCT 2019

#### **Event Number 1**

	Record		Splits		Name	NAT Code	Location	Date
WR	3:56.46	57.05	1:57.11	2:57.62	LEDECKY Katie	USA	Rio de Janeiro (BRA)	7 AUG 2016
wc	4:04.26	59.32	2:00.92	3:02.58	BOYLE Lauren	NZL	Dubai (UAE)	7 NOV 2015
WJ	3:58.37	57.87	1:58.30	2:58.74	LEDECKY Katie	USA	Gold Coast (AUS)	21 AUG 2014

Name	NAT Code	Date of Birth	Location of Performance	Date of Performance	Entry Time
HOSSZU Katinka	HUN	3 MAY 1989			4:05.16
BELMONTE Mireia	ESP	10 NOV 1990			4:06.81
GOUGH Maddy	AUS	8 JUN 1999			4:07.97
SEEMANOVA Barbora	CZE	1 APR 2000			4:09.73
ACKMAN Aly	CAN	6 FEB 1993			4:11.08
DURAES Diana	POR	8 JUN 1996			4:12.16
KULLMANN Leonie	CLB	26 AUG 1999			4:13.43
TAYLOR Laura	AUS	10 SEP 1999			4:13.63
ZAMORANO SANZ Africa	ESP	11 JAN 1998			4:13.63
PEREZ BLANCO Jimena	ESP	22 AUG 1997			4:14.44
KNOP Aleksandra	POL	9 SEP 2003			4:14.46
JAKABOS Zsuzsanna	HUN	3 APR 1989			4:14.70
ERIKSSON Hanna	SWE	12 APR 1999			4:14.84
CUSINATO Ilaria	ITA	5 OCT 1999			4:16.10
MULLER Aurelie	FRA	7 JUN 1990			4:16.87
ELHENICKA Martina	CZE	10 OCT 1993			4:20.13
RYDBECK NORDEN Esther	SWE	30 NOV 2001			4:24.02
MALUKA leva	LAT	9 APR 2003			4:24.64
SIMONOVA Vitalina	RUS	18 SEP 1992			4:25.62
KLIMEK Marta	POL	24 JAN 2003			4:28.26
LUNDBLAD Alicia	SWE	6 APR 2001			4:28.33
RONNINGDAL Emilia	SWE	29 JUL 2002			4:28.55
MATOSKOVA Katerina	CZE	8 JAN 2001			4:33.62
ENKNER Johanna	AUT	26 MAY 2000			
GUVENC Gizem	TUR	9 AUG 2002			





# **October 11 - 13**

Men's 400m Freestyle 400 m nage libre - hommes



## **Entry List by Event**

### As of WED 9 OCT 2019

#### **Event Number 2**

	Record		Splits		Name	NAT Code	Location	Date
WR	3:40.07	54.42	1:51.02	2:47.17	BIEDERMANN Paul	GER	Rome (ITA)	26 JUL 2009
wc	3:43.91	53.66	1:51.02	2:48.29	RAPSYS Danas	LTU	Jinan (CHN)	8 AUG 2019
WJ	3:44.60	53.35	1:50.26	2:47.72	HORTON Mack	AUS	Brisbane (AUS)	1 APR 2014

#### Number of entries: 37

Name	NAT Code	Date of Birth	Location of Performance	Date of Performance	Entry Time
RAPSYS Danas	LTU	21 MAY 1995			3:43.36
WELLBROCK Florian	GER	19 AUG 1997			3:45.59
AUBRY David	FRA	8 NOV 1996			3:47.06
WOJDAK Wojciech	POL	13 MAR 1996			3:47.89
MILAK Kristof	HUN	20 FEB 2000			3:48.08
POTHAIN Jordan	FRA	14 OCT 1994			3:50.59
PAULSSON Adam	SWE	14 MAR 1995			3:51.28
JOLY Damien	FRA	4 JUN 1992			3:51.99
HAFNAOUI Ahmed	TUN	4 DEC 2002			3:52.05
FEI Liwei	CHN	12 MAR 2003			3:53.37
FRASER-HOLMES Thomas	AUS	9 OCT 1991			3:54.20
HAKAN Batuhan	TUR	22 JUL 1998			3:55.08
MINUTH Fynn	CLB	26 NOV 1997			3:55.29
VERRASZTO David	HUN	22 AUG 1988			3:55.60
CELIC Vuk	SRB	7 NOV 1996			3:55.76
ESCRITS Albert	ESP	22 SEP 1998			3:56.06
de CELIS MONTALBAN Sergio	ESP	18 JAN 2000			3:56.09
STEMBERK Jakub	CZE	12 OCT 2001			3:56.17
HIRAI Yasunari	CLB	2 APR 1990			3:57.34
BUJAK Dominik	POL	27 APR 1999			3:57.66
BEHNKE Kevin Jan	CLB	21 JUL 2001			3:58.21
PONS Joanllu	ESP	9 DEC 1996			3:58.58
GEMOV Ondrej	CZE	12 JUN 1999			3:58.62
ZOBEL Marius	CLB	18 NOV 1999			4:01.92
BICZO Bence	HUN	19 JAN 1993			4:02.54
JANECEK Pavel	CZE	7 APR 1994			4:09.01
SMRCEK Ondrej	CZE	21 MAR 2002			4:10.82
WANG Andrew	USA	26 DEC 2002			4:11.26
GIEFING Sebastian	AUT	12 JAN 2004			4:11.89
LAHODA Jakub	CZE	10 MAR 2000			4:14.58
LUNGEN Janne	CLB	13 MAY 2003			4:15.53
SCHNELL Sonke	CLB	21 OCT 2007			4:56.91
BUJDOSO Zsombor	HUN	3 JUL 2004			
FOLDHAZI David	HUN	6 JAN 1995			
IKARI Yuki	JPN	21 AUG 2000			
KACZOROWSKI Jakub	POL	18 MAY 1997			
NEMETH Nandor	HUN	19 NOV 1999			
Legend:					
WC World Cup Record WJ	World Junior Re	ecord WR	World Record		

Official Timekeeping by Omega

SWMM400MFR---\_32C1 1.0

FU SPRIN

Report Created by OMEGA 9 OCT 17:50







VIENNA HOUSE ANDEL'S





be mill Berlin Sports Metropolis



# October 11 - 13

Men's 400m Freestyle 400 m nage libre - hommes

# Entry List by Event

As of WED 9 OCT 2019

**Event Number 2** 



Number of entries: 37

Name NAT Date of Birth Code	Location of	Date of	Entry
	Performance	Performance	Time

Official Timekeeping by Omega

SWMM400MFR-----\_\_32C1 1.0 Report Created by OMEGA 9 OCT 17:50





















#### Women's 50m Backstroke



# Entry List by Event

### As of WED 9 OCT 2019

#### **Event Number 3**

	Record	Name	NAT Code	Location	Date
WR	26.98	LIU Xiang	CHN	Jakarta (INA)	21 AUG 2018
WC	27.35	LIU Xiang	CHN	Jinan (CHN)	8 AUG 2019
WJ	27.49	ATHERTON Minna	AUS	Brisbane (AUS)	29 JAN 2016

Name	NAT Code	Date of Birth	Location of Performance	Date of Performance	Entry Time
TOUSSAINT Kira	NED	22 MAY 1994			27.63
KROMOWIDJOJO Ranomi	NED	20 AUG 1990			28.25
ZHANG Wenwen	CHN	19 MAY 2005			28.27
HOSSZU Katinka	HUN	3 MAY 1989			28.37
ROAS Johanna	CLB	2 SEP 1993			28.40
RUCK Taylor	CAN	28 MAY 2000			28.42
LAEMMLER Nadine	CLB	19 MAY 1994			28.50
ZACHENHUBER Amelie	CLB	21 MAY 2004			28.76
HENDERSON Hanna	CAN	25 JAN 2002			29.05
FORSS Trine	SWE	19 MAY 2003			29.12
LAHL Jenny	CLB	9 DEC 1989			29.24
ROSVALL Hanna	SWE	10 FEB 2000			29.42
KURAS Magdalena	SWE	14 MAY 1988			29.51
GRABOWSKI Lena	AUT	10 SEP 2002			29.53
JOENSEN Signhild	FAR	14 NOV 2000			29.54
LILJEQVIST Ida	SWE	5 MAY 1999			30.02
JUNEVIK Sara	SWE	14 FEB 2000			30.12
ARRUA Maria	PAR	3 MAR 1999			30.24
MATOSKOVA Katerina	CZE	8 JAN 2001			31.18
ZEREN Zulal	TUR	15 APR 1995			31.22
TAUBE Karolin	CLB	2 DEC 1991			31.33
WU Amy	USA	4 APR 2002			31.59
FRANCK Marie	CLB	1 SEP 2000			31.74
BLAKEMORE Kyla	RSA	29 MAY 2001			32.36
GAMBETTA Paige	USA	20 JAN 2002			33.66
CUSINATO Ilaria	ITA	5 OCT 1999			
de LUCCAS Natalia	BRA	13 SEP 1996			
KORNET Diana	EST	21 AUG 2002			

Legend:							
wc	World Cup Record	WJ V	World Junior Record	WR	World Record		
			Official Ti	mekeepir	ng by Omega		
SWMW50	MBA	32C1 1.0	Report Create	ed by OME	EGA 9 OCT 17:50		Page 1/1
Salon	pas 农夫山	泉 RING C		peedo	UIEMMA HOUSE ANDEL'S MINUTE	Dautede Screen-Vitien 8.5	<b>be</b> Sports Metropolis





# **October 11 - 13**

Men's 200m Backstroke 200 m dos - hommes

## **Entry List by Event**

### As of WED 9 OCT 2019

#### **Event Number 4**

	Record		Splits		Name	NAT Code	Location	Date
WR	1:51.92	26.52	54.90	1:23.30	PEIRSOL Aaron	USA	Rome (ITA)	31 JUL 2009
wc	1:53.17	26.39	55.16	1:24.66	LARKIN Mitchell	AUS	Dubai (UAE)	7 NOV 2015
WJ	1:55.14	26.99	56.14	1:25.97	KOLESNIKOV Kliment	RUS	Budapest (HUN)	28 JUL 2017

#### Number of entries: 34

Name	NAT Code	Date of Birth	Location of Performance	Date of Performance	Entry Time
IRIE Ryosuke	JPN	24 JAN 1990			1:55.11
TARASEVICH Grigory	RUS	1 AUG 1995			1:57.07
DIENER Christian	CLB	3 JUN 1993			1:57.30
SKIERKA Jakub	POL	4 OCT 1998			1:57.61
WIESNER Andreas	CLB	30 JUL 1994			1:59.77
MARTENS Lukas	CLB	27 DEC 2001			1:59.92
NDOYE-BROUARD Yohann	FRA	29 NOV 2000			2:00.10
TSMYH Mikita	BLR	15 APR 1997			2:00.19
FRANTA Tomas	CZE	18 APR 1998			2:00.22
BRAUNSCHWEIG Ole	CLB	15 NOV 1997			2:00.42
DESPLANCHES Jeremy	SUI	7 AUG 1994			2:00.61
LUDVIK Tomas	CZE	31 AUG 1999			2:00.72
SALCZER Ladislas	FRA	20 DEC 2000			2:00.88
REITSHAMMER Bernhard	AUT	17 JUN 1994			2:00.93
FRASER-HOLMES Thomas	AUS	9 OCT 1991			2:02.35
OZKUL Berk	TUR	30 JUN 1998			2:02.58
VERRASZTO David	HUN	22 AUG 1988			2:02.87
KRON Kristian	SWE	9 MAR 1992			2:03.62
LUDVIK David	CZE	5 AUG 2002			2:04.25
STABER Patrick	AUT	2 JUN 1996			2:04.43
HENRIKSEN Gustav	SWE	9 JUN 2002			2:05.01
HOEKFELT Gustav	SWE	30 AUG 1994			2:05.66
AYDIN Metin	TUR	26 FEB 1995			2:06.24
JEZBERA Filip	CZE	27 SEP 2002			2:08.12
REN Alex	USA	14 AUG 2002			2:08.42
LUNGEN Janne	CLB	13 MAY 2003			2:15.66
ABOUELELA Youssef	QAT	19 JAN 2005			
ANDREW Michael	USA	18 APR 1999			
BUJDOSO Zsombor	HUN	3 JUL 2004			
FOLDHAZI David	HUN	6 JAN 1995			
M YNARCZYK Karol	POL	14 MAR 2000			
TAMMIS Tristan	EST	12 MAR 2004			
TSOPP Tristan	EST	17 JUN 2004			
YUSUPBAEV Adilbek	UZB	5 APR 2002			

Legend: wc World Cup Record WJ World Junior Record WR World Record Official Timekeeping by Omega SWMM200MBA--\_32C1 1.0 Report Created by OMEGA 9 OCT 17:50 Page 1/1 JIEMNA HOUSE Ω be mill Berlin 农夫山泉 speedo Salonpas. ANDEL'S OMEGA NGFU SPRIN Sports Metropolis





# **October 11 - 13**

Women's 200m Butterfly 200 m papillon - femmes

## **Entry List by Event**

### As of WED 9 OCT 2019

#### **Event Number 5**

	Record		Splits		Name	NAT Code	Location	Date
WR	2:01.81	27.19	58.08	1:30.20	LIU Zige	CHN	Jinan (CHN)	21 OCT 2009
wc	2:06.33	29.25	1:01.35	1:34.16	ADAMS Cammille	USA	Moscow (RUS)	12 AUG 2015
WJ	2:06.29				HASEGAWA Suzuka	JPN	Aichi (JPN)	13 APR 2017

Name	NAT Code	Date of Birth	Location of Performance	Date of Performance	Entry Time
HOSSZU Katinka	HUN	3 MAY 1989			2:06.62
JAKABOS Zsuzsanna	HUN	3 APR 1989			2:07.48
SZILAGYI Liliana	HUN	19 NOV 1996			2:07.67
TAYLOR Laura	AUS	10 SEP 1999			2:08.42
CUSINATO Ilaria	ITA	5 OCT 1999			2:08.84
HUFNAGL Claudia	AUT	20 MAY 1996			2:10.32
BELMONTE Mireia	ESP	10 NOV 1990			2:10.63
BILGIN Zehra	TUR	27 APR 2002			2:11.70
PUJADAS Julia	ESP	15 OCT 2001			2:11.72
VERRASZTO Evelin	HUN	17 JUL 1989			2:14.04
VALL MONTERO Jessica	ESP	22 NOV 1988			2:14.49
JERNSTEDT Edith	SWE	9 JAN 2002			2:14.71
SVECENA Lucie	CZE	21 AUG 1997			2:14.85
PEREZ BLANCO Jimena	ESP	22 AUG 1997			2:16.30
HAHN Saskia	CLB	31 OCT 1996			2:19.18
LU Sydney	USA	29 JUN 2004			2:19.64
BECKMANN Carla	CLB	21 FEB 1984			2:26.34







# **October 11 - 13**

Men's 100m Butterfly 100 m papillon - hommes

## **Entry List by Event**

### As of WED 9 OCT 2019

#### **Event Number 6**

	Record	Split	Name	NAT Code	Location	Date
WR	49.50	22.83	DRESSEL Caeleb	USA	Gwangju (KOR)	26 JUL 2019
wc	51.04	24.07	le CLOS Chad	RSA	Chartres (FRA)	16 AUG 2015
WJ	50.62	23.85	MILAK Kristof	HUN	Budapest (HUN)	29 JUL 2017

#### Number of entries: 45

Name	NAT Code	Date of Birth	Location of Performance	Date of Performance	Entry Time
SZABO Szebasztian	HUN	11 MAR 1996			51.28
ANDREW Michael	USA	18 APR 1999			51.53
BURDISSO Federico	ITA	20 SEP 2001			51.83
PAKHOMOV Daniil	RUS	5 AUG 1998			52.04
ZHILKIN Andrey	RUS	9 MAR 1995			52.18
LIENDO EDWARDS Joshua	CAN	20 AUG 2002			52.34
MARGEVICIUS Deividas	LTU	26 APR 1995			52.55
KLENZ Ramon	CLB	2 AUG 1998			52.59
MAJERSKI Jakub	POL	18 AUG 2000			52.64
HOCKIN Benjamin	PAR	27 SEP 1986			53.43
OZKUL Berk	TUR	30 JUN 1998			53.50
SAHNOUNE Oussama	ALG	2 AUG 1992			53.50
PINNEKER Daniel	CLB	24 JAN 1999			53.69
SUBARSKY Sascha	AUT	28 FEB 1996			53.98
TAN Jonathan Eu Jin	SGP	11 MAR 2002			54.12
BICZO Bence	HUN	19 JAN 1993			54.22
SYOUD Jaouad	ALG	17 SEP 1999			54.39
CHACON MATEOS Francisco Javier	ESP	25 MAR 1999			54.41
GSCHWENTNER Xaver	AUT	26 AUG 1999			54.63
RIHOUX Charles	FRA	7 MAR 1998			54.80
LAMMERT Kirill	CLB	27 DEC 2003			55.05
RYDAHL Johan	SWE	3 MAY 2001			55.29
GEMOV Ondrej	CZE	12 JUN 1999			55.44
STEFFAN Sebastian	AUT	1 JAN 1997			55.45
KLINGERYD JALAMO Victor	SWE	9 APR 2000			55.50
TRAMPITSCH Alexander	AUT	5 FEB 1999			55.97
PERSSON Elias	SWE	3 APR 2002			56.20
PONS Joanllu	ESP	9 DEC 1996			56.47
VARGA Stefan	SWE	27 NOV 2000			56.65
FRASER-HOLMES Thomas	AUS	9 OCT 1991			56.76
KAHL Linus	SWE	17 MAY 2001			57.04
REN Alex	USA	14 AUG 2002			57.09
IKARI Yuki	JPN	21 AUG 2000			57.15
SMRCEK Ondrej	CZE	21 MAR 2002			57.20
KIM Ryan	USA	13 MAY 2002			57.75
PIERRE-LOUIS Sebastian	CLB	11 JUL 2000			57.91
GIEFING Sebastian	AUT	12 JAN 2004			58.24
MORIDAIRA Shogo	USA	27 JUN 2001			58.44
WAGROWSKI Marcel	POL	19 DEC 1999			59.73
	QAT	12 SEP 2006			1:08.20

Official Timekeeping by Omega

SWMM100MBF----\_32C1 1.0

农夫山泉 NONGFU SPRING

Report Created by OMEGA 9 OCT 17:51







VIENNA HOUSE ANDEL'S





Page 1/2





# October 11 - 13

Men's 100m Butterfly 100 m papillon - hommes



## **Entry List by Event**

As of WED 9 OCT 2019

#### **Event Number 6**

Name	NAT Code	Date of Birth	Location of Performance	Date of Performance	Entry Time
BARTOSIEWICZ Jakub	POL	2 AUG 1995			
BUJDOSO Zsombor	HUN	3 JUL 2004			
CHUA Yi Shou Darren	SGP	20 MAR 2000			
ORAV Patrick	EST	28 FEB 2004			
STOKOWSKI Kacper	POL	6 JAN 1999			





# October 11 - 13

#### Women's 200m Breaststroke 200 m brasse - femmes



## **Entry List by Event**

### As of WED 9 OCT 2019

#### **Event Number 7**

	Record		Splits		Name	NAT Code	Location	Date
WR	2:19.11	31.80	1:07.27	1:42.89	PEDERSEN Rikke	DEN	Barcelona (ESP)	1 AUG 2013
wc	2:22.35	32.63	1:09.58	1:45.98	SCHOENMAKER Tatjana	RSA	Tokyo (JPN)	2 AUG 2019
WJ	2:19.64	32.10	1:07.59	1:43.52	GUNES Viktoria	TUR	Singapore (SGP)	30 AUG 2015

Name	NAT Code	Date of Birth	Location of Performance	Date of Entry Performance Time
VALL MONTERO Jessica	ESP	22 NOV 1988		2:23.02
GARCIA URZAINQUI Marina	ESP	6 JUN 1994		2:23.36
SIMONOVA Vitalina	RUS	18 SEP 1992		2:23.86
TRNIKOVA Nikoleta	SVK	29 JUL 2002		2:27.96
HALLMANN Weronika	POL	20 JUL 2000		2:29.59
GUTTMANN Elena	AUT	31 OCT 2001		2:30.10
HOSSZU Katinka	HUN	3 MAY 1989		2:30.16
HORSKA Kristyna	CZE	30 SEP 1997		2:31.17
PAMMER Cornelia	AUT	9 JUL 2000		2:31.61
CUSINATO Ilaria	ITA	5 OCT 1999		2:31.63
SCHOUTEN Tes	NED	31 DEC 2000		2:32.20
RASMUSSON Nelly	SWE	16 SEP 2001		2:37.97
INGENERF Carlotta	CLB	10 JAN 2006		2:39.23
LI Kaia	USA	29 NOV 2003		2:39.27
RUDOLPH Alexandra	USA	1 MAR 2002		2:39.44
WU Amy	USA	4 APR 2002		2:46.47







# **October 11 - 13**

Men's 100m Breaststroke 100 m brasse - hommes

## **Entry List by Event**

### As of WED 9 OCT 2019

#### **Event Number 8**

	Record	Split	Name	NAT Code	Location	Date
WR	56.88	26.63	PEATY Adam	GBR	Gwangju (KOR)	21 JUL 2019
wc	58.73	27.18	SHYMANOVICH Ilya	BLR	Tokyo (JPN)	2 AUG 2019
WJ	59.01	27.48	MARTINENGHI Nicolo	ITA	Indianapolis (USA)	23 AUG 2017

#### Number of entries: 39

Name	NAT Code	Date of Birth	Location of Performance	Date of Performance	Entry Time
SAKCI Huseyin	TUR	15 NOV 1997			58.85
BJERG Tobias	DEN	21 APR 1998			59.17
ANDREW Michael	USA	18 APR 1999			59.38
KAMMINGA Arno	NED	22 OCT 1995			59.39
SILADI Caba	SRB	23 AUG 1990			59.40
WATANABE Ippei	JPN	18 MAR 1997			59.58
SIDLAUSKAS Andrius	LTU	6 APR 1997			59.62
HINOMOTO Yuya	JPN	14 FEB 1997			59.72
WATANABE Hayato	JPN	12 JUL 1993			1:00.04
SCHWINGENSCHLOGL Fabian	CLB	15 AUG 1991			1:00.11
KOHINATA Kazuki	JPN	12 OCT 1994			1:00.19
ZHANG Ruixuan	CHN	11 MAR 1999			1:00.46
PETRASHOV Denis	KGZ	1 FEB 2000			1:00.94
MUSTAFIN Vladislav	UZB	26 SEP 1995			1:01.04
MATZERATH Lucas	CLB	3 MAY 2000			1:01.08
ZIEMANN Max	CLB	18 JUN 1994			1:01.76
DIETRICH Johannes	AUT	5 OCT 1993			1:01.80
ROGUSKI Bart Omiej	POL	13 MAY 1993			1:02.09
IMOUDU Melvin	CLB	27 JAN 1999			1:02.20
MIGNON Clement	FRA	21 JAN 1993			1:02.21
DESPLANCHES Jeremy	SUI	7 AUG 1994			1:02.74
PERSSON Gustav	SWE	8 JUN 2000			1:03.20
KAHL Linus	SWE	17 MAY 2001			1:03.49
SIDORCHUK Aleksey	UZB	14 MAY 2002			1:03.76
STEINHAGEN Erik	CLB	11 OCT 1989			1:04.17
EDVARDSSON Albin	SWE	12 APR 2000			1:04.51
HASSLING Emil	SWE	24 JUN 2000			1:04.71
GUSTAVSSON Julius	SWE	5 JUN 2002			1:04.77
JUNG Yurack	USA	18 MAR 2003			1:05.91
CHUNG YEE Jonathan	MRI	10 AUG 1998			1:06.58
PALM Yannick	CLB	16 MAR 2003			1:06.83
MORIDAIRA Shogo	USA	27 JUN 2001			1:06.99
AYDIN Metin	TUR	26 FEB 1995			1:07.28
KIM Ryan	USA	13 MAY 2002			1:07.67
DARGINIDIS Christos	CLB	14 APR 2004			1:11.20
BUJDOSO Zsombor	HUN	3 JUL 2004			
CHACON MATEOS Francisco Javier	ESP	25 MAR 1999			
FOLDHAZI David	HUN	6 JAN 1995			
Mc GRATH Rourke	RSA	7 AUG 2000			

Official Timekeeping by Omega

```
SWMM100MBR-
                     --_32C1 1.0
```

Salonpas

农夫山泉 NONGFU SPRING

Report Created by OMEGA 9 OCT 17:51

speedo









Page 1/2

Sports Metropolis



# October 11 - 13

Men's 100m Breaststroke 100 m brasse - hommes

## Entry List by Event

As of WED 9 OCT 2019

**Event Number 8** 



	Name	NAT Code	Date of Birth	Location of Performance	Date of Performance	Entry Time
--	------	-------------	---------------	----------------------------	------------------------	---------------







# **October 11 - 13**

Women's 50m Freestyle 50 m nage libre - femmes

## **Entry List by Event**

### As of WED 9 OCT 2019

#### **Event Number 9**

	Record	Name	NAT Code	Location	Date
WR	23.67	SJOESTROEM Sarah	SWE	Budapest (HUN)	29 JUL 2017
WC	23.83	SJOESTROEM Sarah	SWE	Kazan (RUS)	7 SEP 2018
WJ	24.33	IKEE Rikako	JPN	Tokyo (JPN)	15 SEP 2017

#### Number of entries: 45

Name	NAT Code	Date of Birth	Location of Performance	Date of Performance	Entry Time
CAMPBELL Cate	AUS	20 MAY 1992			23.81
KROMOWIDJOJO Ranomi	NED	20 AUG 1990			24.21
RUCK Taylor	CAN	28 MAY 2000			24.47
COLEMAN Michelle	SWE	31 OCT 1993			24.65
OMOTO Rika	JPN	8 MAY 1997			24.97
SEEMANOVA Barbora	CZE	1 APR 2000			25.14
ZACHENHUBER Amelie	CLB	21 MAY 2004			25.18
TOURETSKI Alexandra	SUI	20 SEP 1994			25.21
KARAKOUSKAYA Nastassia	BLR	1 AUG 1996			25.24
HENDERSON Hanna	CAN	25 JAN 2002			25.33
TOUSSAINT Kira	NED	22 MAY 1994			25.38
OZBILEN Selen	TUR	22 MAR 2001			25.48
NIKITINA Gabriela	LAT	2 JUN 1994			25.58
ROAS Johanna	CLB	2 SEP 1993			25.86
KURAS Magdalena	SWE	14 MAY 1988			25.90
JAKABOS Zsuzsanna	HUN	3 APR 1989			25.92
BECKMANN Emilie	DEN	4 FEB 1997			26.00
LILJEQVIST Ida	SWE	5 MAY 1999			26.09
SCHMIDTKE Aliena	CLB	20 NOV 1992			26.10
LAHL Jenny	CLB	9 DEC 1989			26.22
VERRASZTO Evelin	HUN	17 JUL 1989			26.25
WEIDNER Franziska	CLB	8 MAY 1996			26.31
GUVENC Gizem	TUR	9 AUG 2002			26.38
JUNEVIK Sara	SWE	14 FEB 2000			26.44
KRITININA Natalya	UZB	6 JAN 2001			26.47
PUJADAS Julia	ESP	15 OCT 2001			26.74
LUNDBLAD Alicia	SWE	6 APR 2001			26.96
KLIMEK Marta	POL	24 JAN 2003			26.98
GARCIA URZAINQUI Marina	ESP	6 JUN 1994			26.99
SIMONOVA Vitalina	RUS	18 SEP 1992			26.99
FORSS Trine	SWE	19 MAY 2003			27.03
GRAU Nadine	CLB	6 MAR 2000			27.48
FRANCK Marie	CLB	1 SEP 2000			27.55
ELHENICKA Martina	CZE	10 OCT 1993			27.57
LI Kaia	USA	29 NOV 2003			27.58
RUDOLPH Alexandra	USA	1 MAR 2002			27.74
GAMBETTA Paige	USA	20 JAN 2002			27.99
HORSKA Kristyna	CZE	30 SEP 1997			28.16
JUMABAEVA Muslima	UZB	9 NOV 2002			28.21
LU Sydney	USA	29 JUN 2004			28.22
	Of	ficial Timekeepin	a hy Omera		

Official Timekeeping by Omega

SWMW50MFR-----\_\_32C1 1.0

农夫山泉 NONGFU SPRING

2C1 1.0 Re

Report Created by OMEGA 9 OCT 17:51







ANDEL'S





Page 1/2

be mill Berlin

Sports Metropolis



# October 11 - 13

Women's 50m Freestyle 50 m nage libre - femmes



## Entry List by Event

As of WED 9 OCT 2019

#### **Event Number 9**

Name	NAT Code	Date of Birth	Location of Performance	Date of Performance	Entry Time
SZILAGYI Liliana	HUN	19 NOV 1996			28.60
CUSINATO Ilaria	ITA	5 OCT 1999			29.98
ARRUA Maria	PAR	3 MAR 1999			
KORNET Diana	EST	21 AUG 2002			
TANG Qianting	CHN	14 MAR 2004			







# **October 11 - 13**

Men's 50m Freestyle 50 m nage libre - hommes

## **Entry List by Event**

### As of WED 9 OCT 2019

### **Event Number 10**

	Record	Name	NAT Code	Location	Date
WR	20.91	CIELO FILHO Cesar	BRA	Sao Paulo (BRA)	18 DEC 2009
wc	21.27	MOROZOV Vladimir	RUS	Singapore (SGP)	15 AUG 2019
=WJ	21.75	ANDREW Michael	USA	Indianapolis (USA)	26 AUG 2017
WJ	21.75	ANDREW Michael	USA	Indianapolis (USA)	25 AUG 2017

#### Number of entries: 64

Name	NAT Code	Date of Birth	Location of Performance	Date of Performance	Entry Time
MOROZOV Vladimir	RUS	16 JUN 1992			21.44
ANDREW Michael	USA	18 APR 1999			21.46
LOBANOVSKIJ Maxim	HUN	18 JAN 1996			21.79
SAHNOUNE Oussama	ALG	2 AUG 1992			21.82
GROUSSET Maxime	FRA	24 APR 1999			21.86
PUTS Jesse	NED	1 AUG 1994			21.91
MIGNON Clement	FRA	21 JAN 1993			21.93
MATSUI Kosuke	JPN	28 MAR 1994			22.07
NEMETH Nandor	HUN	19 NOV 1999			22.18
SAKCI Huseyin	TUR	15 NOV 1997			22.19
TJON-A-JOE Renzo	SUR	8 JUL 1995			22.24
SEELIGER Bjoern	SWE	11 JAN 2000			22.27
SZABO Szebasztian	HUN	11 MAR 1996			22.37
TAN Jonathan Eu Jin	SGP	11 MAR 2002			22.46
SEGURA Juan	ESP	18 AUG 1994			22.64
REITSHAMMER Bernhard	AUT	17 JUN 1994			22.67
ERVIN Anthony	USA	26 MAY 1981			22.68
LIENDO EDWARDS Joshua	CAN	20 AUG 2002			22.69
HENX Julien	LUX	20 JUN 1995			22.71
ACIMIS Yalim	TUR	8 NOV 1994			22.72
NIKOLIC Uros	SRB	20 JUL 1996			22.73
CHUA Yi Shou Darren	SGP	20 MAR 2000			22.99
HOCKIN Benjamin	PAR	27 SEP 1986			23.02
TURSUNOV Khurshidjon	UZB	5 AUG 1994			23.02
ZHILKIN Andrey	RUS	9 MAR 1995			23.18
TRAMPITSCH Alexander	AUT	5 FEB 1999			23.19
STASELOVICH Viktar	BLR	28 MAY 1994			23.21
de CELIS MONTALBAN Sergio	ESP	18 JAN 2000			23.28
PERSSON Elias	SWE	3 APR 2002			23.28
LITKE Alexander	CLB	9 FEB 1998			23.33
PIERRE-LOUIS Sebastian	CLB	11 JUL 2000			23.40
PEKARSKI Grigori	BLR	8 JAN 1998			23.47
NIANE Abdoul K M	SEN	20 AUG 1988			23.58
HOLMBERG Sebastian	SWE	18 DEC 1991			23.61
RIHOUX Charles	FRA	7 MAR 1998			23.66
YUSUPBAEV Adilbek	UZB	5 APR 2002			23.67
STEFFAN Sebastian	AUT	1 JAN 1997			23.74
ZOBEL Marius	CLB	18 NOV 1999			23.75
MILAK Kristof	HUN	20 FEB 2000			23.87
	Of	ficial Timekeenin	a by Omega		

Official Timekeeping by Omega

SWMM50MFR--

农夫山泉 NONGFU SPRING

--\_32C1 1.0

Report Created by OMEGA 9 OCT 17:52







VIENNA HOUSE ANDEL'S





Page 1/2





# October 11 - 13

Men's 50m Freestyle 50 m nage libre - hommes



## **Entry List by Event**

As of WED 9 OCT 2019

#### **Event Number 10**

Name	NAT Code	Date of Birth	Location of Performance	Date of Performance	Entry Time
FISCHER Daniel	SWE	27 MAR 2002			23.99
ABDUJALILOV Khojiakbar	UZB	30 JAN 2002			24.08
LOTZ Gabriel	CLB	24 JUN 1996			24.22
RYDAHL Johan	SWE	3 MAY 2001			24.24
RADZISZEWSKI Krzysztof	POL	29 JAN 2002			24.26
KUNATH Alexander	CLB	10 NOV 2001			24.43
OEVERMANN Thorben	CLB	20 MAY 1997			24.60
CHELBERG Robert	CZE	17 AUG 1999			24.76
LAMMERT Kirill	CLB	27 DEC 2003			24.94
SUBARSKY Sascha	AUT	28 FEB 1996			25.25
VARGA Stefan	SWE	27 NOV 2000			26.02
LAHODA Jakub	CZE	10 MAR 2000			26.99
JUNG Yurack	USA	18 MAR 2003			27.12
ABOUELELA Youssef	QAT	19 JAN 2005			30.45
ELHAMAYDA Tameea	QAT	12 SEP 2006			31.40
ABDIJALILOV Mukhamedjan	UZB	15 JUN 2000			
BARTOSIEWICZ Jakub	POL	2 AUG 1995			
BUJDOSO Zsombor	HUN	3 JUL 2004			
FEI Liwei	CHN	12 MAR 2003			
FOLDHAZI David	HUN	6 JAN 1995			
KACZOROWSKI Jakub	POL	18 MAY 1997			
MATTHYSEN Lucian	RSA	30 MAR 1999			
Mc GRATH Rourke	RSA	7 AUG 2000			
ORAV Patrick	EST	28 FEB 2004			
TAMMIS Tristan	EST	12 MAR 2004			





# October 11 - 13

Women's 400m Individual Medley 400 m quatre nages individuel - femmes


# Entry List by Event

### As of WED 9 OCT 2019

#### **Event Number 11**

	Record		Splits		Name	NAT Code	Location	Date
WR	4:26.36	1:00.91	2:08.39	3:24.50	HOSSZU Katinka	HUN	Rio de Janeiro (BRA)	6 AUG 2016
wc	4:32.30	1:02.16	2:12.62	3:29.33	HOSSZU Katinka	HUN	Tokyo (JPN)	3 AUG 2019
WJ	4:38.53	1:04.25	2:17.68	3:34.42	VAZQUEZ RUIZ Alba	ESP	Budapest (HUN)	20 AUG 2019

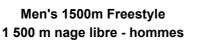
Name	NAT Code	Date of Birth	Location of Performance	Date of Performance	Entry Time
HOSSZU Katinka	HUN	3 MAY 1989			4:30.39
BELMONTE Mireia	ESP	10 NOV 1990			4:34.47
CUSINATO Ilaria	ITA	5 OCT 1999			4:34.65
JAKABOS Zsuzsanna	HUN	3 APR 1989			4:38.48
PEREZ BLANCO Jimena	ESP	22 AUG 1997			4:42.32
DURAES Diana	POR	8 JUN 1996			4:46.66
HUFNAGL Claudia	AUT	20 MAY 1996			4:47.64
HORSKA Kristyna	CZE	30 SEP 1997			4:48.98
TRNIKOVA Nikoleta	SVK	29 JUL 2002			4:50.29
SIMONOVA Vitalina	RUS	18 SEP 1992			4:52.49
JERNSTEDT Edith	SWE	9 JAN 2002			4:58.68
TITZE Julia	CLB	12 AUG 2001			4:58.87
LI Kaia	USA	29 NOV 2003			5:03.73
LU Sydney	USA	29 JUN 2004			5:09.24
ELHENICKA Martina	CZE	10 OCT 1993			5:12.52
SCHINDLER Jette Helene	CLB	17 SEP 2006			5:56.14







# October 11 - 13





# Entry List by Event

### As of WED 9 OCT 2019

#### **Event Number 12**

	Record		Spl	its		Name	NAT Code	Location	Date
WR	14:31.02	55.80	1:54.31	3:51.50	7:45.45	SUN Yang	CHN	London (GBR)	4 AUG 2012
wc	14:55.06	57.59	1:57.47	3:57.22	7:56.96	PALTRINIERI Gregorio	ITA	Moscow (RUS)	12 AUG 2015
WJ	14:46.09	56.52	1:55.88	3:55.53	7:53.07	GRGIC Franko	CRO	Budapest (HUN)	25 AUG 2019

Name	NAT Code	Date of Birth	Location of Performance	Date of Performance	Entry Time
WELLBROCK Florian	GER	19 AUG 1997			14:36.15
AUBRY David	FRA	8 NOV 1996			14:44.72
JOLY Damien	FRA	4 JUN 1992			14:53.52
WOJDAK Wojciech	POL	13 MAR 1996			14:59.99
ESCRITS Albert	ESP	22 SEP 1998			15:10.78
CELIC Vuk	SRB	7 NOV 1996			15:11.52
HAFNAOUI Ahmed	TUN	4 DEC 2002			15:16.04
MUFFELS Rob	CLB	8 DEC 1994			15:32.89
MUHLLEITNER Henning	CLB	15 JUL 1997			15:35.06
MARTENS Lukas	CLB	27 DEC 2001			15:35.34
TEKIDIS Vasileios	CLB	3 JUL 2000			16:27.90
WANG Andrew	USA	26 DEC 2002			16:33.83
BUJDOSO Zsombor	HUN	3 JUL 2004			
HAKAN Batuhan	TUR	22 JUL 1998			
RAPSYS Danas	LTU	21 MAY 1995			







Men's 50m Backstroke

## **Entry List by Event**

### As of WED 9 OCT 2019

#### **Event Number 13**

	Record	Name	NAT Code	Location	Date
WR	24.00	KOLESNIKOV Kliment	RUS	Glasgow (GBR)	4 AUG 2018
wc	24.40	MOROZOV Vladimir	RUS	Singapore (SGP)	16 AUG 2019
WJ	24.00	KOLESNIKOV Kliment	RUS	Glasgow (GBR)	4 AUG 2018

#### Number of entries: 45

Name	NAT Code	Date of Birth	Location of Performance	Date of Performance	Entry Time
MOROZOV Vladimir	RUS	16 JUN 1992			24.29
ANDREW Michael	USA	18 APR 1999			24.39
TARASEVICH Grigory	RUS	1 AUG 1995			24.64
TSMYH Mikita	BLR	15 APR 1997			24.66
IRIE Ryosuke	JPN	24 JAN 1990			24.88
REITSHAMMER Bernhard	AUT	17 JUN 1994			25.00
SEGURA Juan	ESP	18 AUG 1994			25.03
BRAUNSCHWEIG Ole	CLB	15 NOV 1997			25.06
STASELOVICH Viktar	BLR	28 MAY 1994			25.08
STOKOWSKI Kacper	POL	6 JAN 1999			25.22
HOEKFELT Gustav	SWE	30 AUG 1994			25.23
FRANTA Tomas	CZE	18 APR 1998			25.42
PUTS Jesse	NED	1 AUG 1994			25.45
SEELIGER Bjoern	SWE	11 JAN 2000			25.45
SALCZER Ladislas	FRA	20 DEC 2000			25.49
NDOYE-BROUARD Yohann	FRA	29 NOV 2000			25.55
RADZISZEWSKI Krzysztof	POL	29 JAN 2002			25.61
GLANIA Jan-Philip	CLB	8 NOV 1988			25.70
MILAK Kristof	HUN	20 FEB 2000			25.99
RAZETO Stefano	CLB	8 MAR 1986			26.17
OZKUL Berk	TUR	30 JUN 1998			26.24
VARGA Stefan	SWE	27 NOV 2000			26.64
YUSUPBAEV Adilbek	UZB	5 APR 2002			26.76
LITKE Alexander	CLB	9 FEB 1998			26.82
SKIERKA Jakub	POL	4 OCT 1998			26.82
HOLMBERG Sebastian	SWE	18 DEC 1991			27.10
SUBARSKY Sascha	AUT	28 FEB 1996			27.19
HENRIKSEN Gustav	SWE	9 JUN 2002			27.33
KRON Kristian	SWE	9 MAR 1992			27.74
LUDVIK David	CZE	5 AUG 2002			27.92
JEZBERA Filip	CZE	27 SEP 2002			28.01
LAMMERT Kirill	CLB	27 DEC 2003			28.33
TISCHBIER Jan	CLB	11 MAY 1996			29.13
ELHAMAYDA Tameea	QAT	12 SEP 2006			32.45
ABOUELELA Youssef	QAT	19 JAN 2005			
BUJDOSO Zsombor	HUN	3 JUL 2004			
CHUA Yi Shou Darren	SGP	20 MAR 2000			
DESPLANCHES Jeremy	SUI	7 AUG 1994			
FOLDHAZI David	HUN	6 JAN 1995			
M YNARCZYK Karol	POL	14 MAR 2000			

Official Timekeeping by Omega

#### SWMM50MBA---\_32C1 1.0

农夫山泉 NONGFU SPRING

Report Created by OMEGA 9 OCT 17:52







VIENNA HOUSE ANDEL'S







Men's 50m Backstroke



## **Entry List by Event**

As of WED 9 OCT 2019

**Event Number 13** 

Name	NAT Code	Date of Birth	Location of Performance	Date of Performance	Entry Time
NEMETH Nandor	HUN	19 NOV 1999			
SZABO Szebasztian	HUN	11 MAR 1996			
TAMMIS Tristan	EST	12 MAR 2004			
TAN Jonathan Eu Jin	SGP	11 MAR 2002			
TSOPP Tristan	EST	17 JUN 2004			





# **October 11 - 13**



Women's 200m Freestyle 200 m nage libre - femmes

# Entry List by Event

### As of WED 9 OCT 2019

#### **Event Number 14**

	Record		Splits		Name	NAT Code	Location	Date
WR	1:52.98	27.34	55.60	1:24.38	PELLEGRINI Federica	ITA	Rome (ITA)	29 JUL 2009
wc	1:55.41	26.88	55.82	1:25.82	HOSSZU Katinka	HUN	Dubai (UAE)	6 NOV 2015
WJ	1:55.43	27.00	56.54	1:26.15	YANG Junxuan	CHN	Gwangju (KOR)	24 JUL 2019

Name	NAT Code	Date of Birth	Location of Performance	Date of Performance	Entry Time
RUCK Taylor	CAN	28 MAY 2000			1:54.44
SEEMANOVA Barbora	CZE	1 APR 2000			1:57.16
HOSSZU Katinka	HUN	3 MAY 1989			1:57.18
JAKABOS Zsuzsanna	HUN	3 APR 1989			1:58.40
COLEMAN Michelle	SWE	31 OCT 1993			1:58.68
ACKMAN Aly	CAN	6 FEB 1993			1:58.85
KULLMANN Leonie	CLB	26 AUG 1999			1:59.83
VERRASZTO Evelin	HUN	17 JUL 1989			2:00.26
KLIMEK Marta	POL	24 JAN 2003			2:00.31
TAYLOR Laura	AUS	10 SEP 1999			2:00.44
ERIKSSON Hanna	SWE	12 APR 1999			2:00.48
GUVENC Gizem	TUR	9 AUG 2002			2:00.77
BELMONTE Mireia	ESP	10 NOV 1990			2:00.83
PUJADAS Julia	ESP	15 OCT 2001			2:01.06
KNOP Aleksandra	POL	9 SEP 2003			2:01.17
GOUGH Maddy	AUS	8 JUN 1999			2:01.35
CUSINATO Ilaria	ITA	5 OCT 1999			2:01.49
KLEIN Chiara	CLB	24 JUN 2004			2:02.13
MALUKA leva	LAT	9 APR 2003			2:02.38
DURAES Diana	POR	8 JUN 1996			2:02.86
HUFNAGL Claudia	AUT	20 MAY 1996			2:02.94
WEIDNER Franziska	CLB	8 MAY 1996			2:02.96
ROAS Johanna	CLB	2 SEP 1993			2:04.07
OZBILEN Selen	TUR	22 MAR 2001			2:04.45
LUNDBLAD Alicia	SWE	6 APR 2001			2:04.72
RONNINGDAL Emilia	SWE	29 JUL 2002			2:05.01
SIMONOVA Vitalina	RUS	18 SEP 1992			2:05.06
SZILAGYI Liliana	HUN	19 NOV 1996			2:05.70
PEREZ BLANCO Jimena	ESP	22 AUG 1997			2:06.05
RYDBECK NORDEN Esther	SWE	30 NOV 2001			2:07.35
GAMBETTA Paige	USA	20 JAN 2002			2:08.69
ENKNER Johanna	AUT	26 MAY 2000			

Legen	d:					
wc	World Cup Record	WJ	World Junior Record	WR	World Record	
SWMW	200MFR	32C1 1.0			g by Omega GA 9 OCT 17:52	Page 1/1
30010100	2001/01F K	32011.0	Report Create		GA 9 OCT 17.52	Fage I/



# October 11 - 13

Men's 200m Individual Medley 200 m quatre nages individuel - hommes

## Entry List by Event

### As of WED 9 OCT 2019

#### **Event Number 15**

	Record		Splits		Name	NAT Code	Location	Date
WR	1:54.00	24.89	53.48	1:26.51	LOCHTE Ryan	USA	Shanghai (CHN)	28 JUL 2011
wc	1:57.06	25.39	55.34	1:29.21	LARKIN Mitchell	AUS	Tokyo (JPN)	3 AUG 2019
WJ	1:57.06	25.21	55.79	1:28.93	QIN Haiyang	CHN	Budapest (HUN)	27 JUL 2017

Name	NAT Code	Date of Birth	Location of Performance	Date of Performance	Entry Time
DESPLANCHES Jeremy	SUI	7 AUG 1994			1:56.56
ANDREW Michael	USA	18 APR 1999			1:57.49
ZHILKIN Andrey	RUS	9 MAR 1995			1:58.16
FRASER-HOLMES Thomas	AUS	9 OCT 1991			1:58.76
RAPSYS Danas	LTU	21 MAY 1995			1:59.14
VERRASZTO David	HUN	22 AUG 1988			1:59.65
IKARI Yuki	JPN	21 AUG 2000			2:00.13
WAGROWSKI Marcel	POL	19 DEC 1999			2:00.70
AYDIN Metin	TUR	26 FEB 1995			2:00.95
SYOUD Jaouad	ALG	17 SEP 1999			2:01.76
SIDLAUSKAS Andrius	LTU	6 APR 1997			2:01.95
BUJAK Dominik	POL	27 APR 1999			2:02.81
LAHODA Jakub	CZE	10 MAR 2000			2:02.88
STEFFAN Sebastian	AUT	1 JAN 1997			2:03.08
CHUA Yi Shou Darren	SGP	20 MAR 2000			2:03.54
STEMBERK Jakub	CZE	12 OCT 2001			2:03.75
JANECEK Pavel	CZE	7 APR 1994			2:03.78
HASSLING Emil	SWE	24 JUN 2000			2:04.32
WIESNER Andreas	CLB	30 JUL 1994			2:04.72
KAHL Linus	SWE	17 MAY 2001			2:04.75
VARGA Stefan	SWE	27 NOV 2000			2:08.05
REN Alex	USA	14 AUG 2002			2:08.57
FISCHER Daniel	SWE	27 MAR 2002			2:09.55
LUDVIK Tomas	CZE	31 AUG 1999			2:09.73
GUSTAVSSON Julius	SWE	5 JUN 2002			2:10.85
MORIDAIRA Shogo	USA	27 JUN 2001			2:10.97
LUNGEN Gerrit	CLB	13 MAY 2003			2:13.28
ABOUELELA Youssef	QAT	19 JAN 2005			2:24.16
BUJDOSO Zsombor	HUN	3 JUL 2004			
CHACON MATEOS Francisco Javier	ESP	25 MAR 1999			
IRIE Ryosuke	JPN	24 JAN 1990			
PAKHOMOV Daniil	RUS	5 AUG 1998			







# October 11 - 13

#### Women's 100m Backstroke 100 m dos - femmes



## **Entry List by Event**

### As of WED 9 OCT 2019

#### **Event Number 16**

	Record	Split	Name	NAT Code	Location	Date
WR	57.57	27.74	SMITH Regan	USA	Gwangju (KOR)	28 JUL 2019
wc	58.34	28.54	SEEBOHM Emily	AUS	Doha (QAT)	3 NOV 2015
WJ	57.57	27.74	SMITH Regan	USA	Gwangju (KOR)	28 JUL 2019

Name	NAT Code	Date of Birth	Location of Performance	Date of Performance	Entry Time
RUCK Taylor	CAN	28 MAY 2000			58.55
HOSSZU Katinka	HUN	3 MAY 1989			59.48
TOUSSAINT Kira	NED	22 MAY 1994			59.80
LAEMMLER Nadine	CLB	19 MAY 1994			1:01.10
HENDERSON Hanna	CAN	25 JAN 2002			1:01.20
ZAMORANO SANZ Africa	ESP	11 JAN 1998			1:01.61
ZHANG Wenwen	CHN	19 MAY 2005			1:01.65
GRABOWSKI Lena	AUT	10 SEP 2002			1:01.85
ROSVALL Hanna	SWE	10 FEB 2000			1:02.39
LAHL Jenny	CLB	9 DEC 1989			1:02.63
JOENSEN Signhild	FAR	14 NOV 2000			1:03.01
FORSS Trine	SWE	19 MAY 2003			1:03.14
DIENER Eileen	CLB	15 JUL 1995			1:04.16
ZEREN Zulal	TUR	15 APR 1995			1:04.37
ARRUA Maria	PAR	3 MAR 1999			1:05.21
MATOSKOVA Katerina	CZE	8 JAN 2001			1:05.48
WU Amy	USA	4 APR 2002			1:06.97
TAUBE Karolin	CLB	2 DEC 1991			1:06.99
GAMBETTA Paige	USA	20 JAN 2002			1:07.09
BLAKEMORE Kyla	RSA	29 MAY 2001			1:07.37
FRANCK Marie	CLB	1 SEP 2000			1:08.25
KURAS Magdalena	SWE	14 MAY 1988			1:09.61
PEREZ BLANCO Jimena	ESP	22 AUG 1997			1:11.76
BELMONTE Mireia	ESP	10 NOV 1990			1:11.81
CUSINATO Ilaria	ITA	5 OCT 1999			
de LUCCAS Natalia	BRA	13 SEP 1996			







Men's 50m Breaststroke

# **Entry List by Event**

### As of WED 9 OCT 2019

#### **Event Number 17**

	Record	Name	NAT Code	Location	Date
WR	25.95	PEATY Adam	GBR	Budapest (HUN)	25 JUL 2017
WC	26.74	van der BURGH Cameron	RSA	Chartres (FRA)	15 AUG 2015
WJ	26.97	MARTINENGHI Nicolo	ITA	Riccione (ITA)	4 APR 2017

#### Number of entries: 36

23 AUG 1990 18 APR 1999 15 NOV 1997 21 APR 1998 15 AUG 1991 17 JUN 1994 22 OCT 1995			26.83
15 NOV 1997 21 APR 1998 15 AUG 1991 17 JUN 1994			26.84
21 APR 1998 15 AUG 1991 17 JUN 1994			20.04
15 AUG 1991 17 JUN 1994			26.87
17 JUN 1994			27.08
			27.29
22 OCT 1995			27.33
			27.36
27 JAN 1999			27.40
26 SEP 1995			27.41
12 JUL 1993			27.58
14 FEB 1997			27.77
6 APR 1997			27.77
18 JUN 1994			27.88
21 JAN 1993			27.93
3 MAY 2000			28.03
12 OCT 1994			28.04
11 MAR 1999			28.08
14 MAY 2002			28.30
30 JUL 1998			28.37
1 FEB 2000			28.43
13 MAY 1993			28.43
11 OCT 1989			28.66
20 MAR 2000			28.86
5 OCT 1993			29.02
8 JUN 2000			29.13
12 APR 2000			29.21
17 MAY 2001			29.71
13 MAY 2002			30.72
16 MAR 2003			30.97
18 MAR 2003			31.08
			31.25
			32.57
3 JUL 2004			
7 AUG 2000			
28 FEB 2004			
11 MAR 2002			
	7 AUG 2000 28 FEB 2004	14 APR 2004 3 JUL 2004 7 AUG 2000 28 FEB 2004	14 APR 2004 3 JUL 2004 7 AUG 2000 28 FEB 2004

wc World Cup Record

WR World Record

Official Timekeeping by Omega

SWMM50MBR--\_32C1 1.0

农夫山泉

NONGEU SPRIN

World Junior Record

Report Created by OMEGA 9 OCT 17:53





WJ



VIENNA HOUSE ANDEL'S





be mill Berlin Sports Metropolis





Women's 50m Butterfly

# **Entry List by Event**

### As of WED 9 OCT 2019

#### **Event Number 18**

	Record	Name	NAT Code	Location	Date
WR	24.43	SJOESTROEM Sarah	SWE	Boras (SWE)	5 JUL 2014
WC	25.22	SJOESTROEM Sarah	SWE	Doha (QAT)	14 SEP 2018
WJ	25.46	IKEE Rikako	JPN	Indianapolis (USA)	26 AUG 2017

#### Number of entries: 36

Name	NAT Code	Date of Birth	Location of Performance	Date of Performance	Entry Time
KROMOWIDJOJO Ranomi	NED	20 AUG 1990			25.35
CAMPBELL Cate	AUS	20 MAY 1992			25.49
BECKMANN Emilie	DEN	4 FEB 1997			25.72
SCHMIDTKE Aliena	CLB	20 NOV 1992			25.77
TOURETSKI Alexandra	SUI	20 SEP 1994			26.19
JUNEVIK Sara	SWE	14 FEB 2000			26.36
OMOTO Rika	JPN	8 MAY 1997			26.38
MIKKELSEN Amalie	DEN	15 MAY 1997			26.47
KOHLER Angelina	GER	12 NOV 2000			26.53
LILJEQVIST Ida	SWE	5 MAY 1999			26.58
COLEMAN Michelle	SWE	31 OCT 1993			26.78
SVECENA Lucie	CZE	21 AUG 1997			26.90
ZACHENHUBER Amelie	CLB	21 MAY 2004			27.00
SZILAGYI Liliana	HUN	19 NOV 1996			27.09
HOSSZU Katinka	HUN	3 MAY 1989			27.11
WROBEL Olivia	CLB	8 FEB 1998			27.13
KARAKOUSKAYA Nastassia	BLR	1 AUG 1996			27.19
ROSVALL Hanna	SWE	10 FEB 2000			27.24
VERRASZTO Evelin	HUN	17 JUL 1989			27.29
HENDERSON Hanna	CAN	25 JAN 2002			27.35
TAYLOR Laura	AUS	10 SEP 1999			27.36
NIKITINA Gabriela	LAT	2 JUN 1994			27.48
KURAS Magdalena	SWE	14 MAY 1988			27.54
RAZETO Luisa Marie	CLB	20 DEC 1992			27.75
GRAU Nadine	CLB	6 MAR 2000			28.03
ZAMORANO SANZ Africa	ESP	11 JAN 1998			28.16
CUSINATO Ilaria	ITA	5 OCT 1999			28.22
LUNDBLAD Alicia	SWE	6 APR 2001			28.34
RUDOLPH Alexandra	USA	1 MAR 2002			28.58
SIMONOVA Vitalina	RUS	18 SEP 1992			28.72
GUVENC Gizem	TUR	9 AUG 2002			29.09
MATOSKOVA Katerina	CZE	8 JAN 2001			29.64
JUMABAEVA Muslima	UZB	9 NOV 2002			29.89
VALL MONTERO Jessica	ESP	22 NOV 1988			29.94
BLAKEMORE Kyla	RSA	29 MAY 2001			30.54
KORNET Diana	EST	21 AUG 2002			



Salonpas

Official Timekeeping by Omega

speedo

WR

SWMW50MBF--\_32C1 1.0

农夫山泉 NONGFU SPRING

WJ

Ω

OMEGA

World Junior Record

Report Created by OMEGA 9 OCT 17:53

World Record

JIEMNA HOUSE

ANDEL'S





be mill Berlin Sports Metropolis



# **October 11 - 13**

### Men's 100m Freestyle 100 m nage libre - hommes



# **Entry List by Event**

### As of WED 9 OCT 2019

#### **Event Number 19**

	Record	Split	Name	NAT Code	Location	Date
WR	46.91	22.17	CIELO FILHO Cesar	BRA	Rome (ITA)	30 JUL 2009
WC	47.88	22.76	MOROZOV Vladimir	RUS	Singapore (SGP)	16 AUG 2019
WJ	47.58	23.14	CHALMERS Kyle	AUS	Rio de Janeiro (BRA)	10 AUG 2016

#### Number of entries: 67

Name	NAT Code	Date of Birth	Location of Performance	Date of Performance	Entry Time
MOROZOV Vladimir	RUS	16 JUN 1992			47.88
NEMETH Nandor	HUN	19 NOV 1999			48.10
MIGNON Clement	FRA	21 JAN 1993			48.20
SZABO Szebasztian	HUN	11 MAR 1996			48.45
SAHNOUNE Oussama	ALG	2 AUG 1992			48.51
MATSUMOTO Katsuhiro	JPN	28 FEB 1997			48.52
PUTS Jesse	NED	1 AUG 1994			49.05
GROUSSET Maxime	FRA	24 APR 1999			49.09
LIENDO EDWARDS Joshua	CAN	20 AUG 2002			49.17
TJON-A-JOE Renzo	SUR	8 JUL 1995			49.29
RYSGAARD Mathias Zander	DEN	12 JUL 1998			49.30
HOCKIN Benjamin	PAR	27 SEP 1986			49.33
MATSUI Kosuke	JPN	28 MAR 1994			49.40
SAKCI Huseyin	TUR	15 NOV 1997			49.43
NIKOLIC Uros	SRB	20 JUL 1996			49.59
CHUA Yi Shou Darren	SGP	20 MAR 2000			49.66
POTHAIN Jordan	FRA	14 OCT 1994			49.67
TAN Jonathan Eu Jin	SGP	11 MAR 2002			49.73
LOBANOVSKIJ Maxim	HUN	18 JAN 1996			49.81
ANDREW Michael	USA	18 APR 1999			49.87
TRAMPITSCH Alexander	AUT	5 FEB 1999			49.89
TURSUNOV Khurshidjon	UZB	5 AUG 1994			49.90
ACIMIS Yalim	TUR	8 NOV 1994			50.05
SEGURA Juan	ESP	18 AUG 1994			50.12
de CELIS MONTALBAN Sergio	ESP	18 JAN 2000			50.13
BOBAR Aleksa	SRB	9 DEC 1999			50.17
RIHOUX Charles	FRA	7 MAR 1998			50.20
SEELIGER Bjoern	SWE	11 JAN 2000			50.41
STOKOWSKI Kacper	POL	6 JAN 1999			50.47
ZOBEL Marius	CLB	18 NOV 1999			50.73
KROYER Marcus	DEN	3 JAN 1997			50.85
PIERRE-LOUIS Sebastian	CLB	11 JUL 2000			50.86
PERSSON Elias	SWE	3 APR 2002			51.04
PEKARSKI Grigori	BLR	8 JAN 1998			51.19
BEHNKE Kevin Jan	CLB	21 JUL 2001			51.27
STASELOVICH Viktar	BLR	28 MAY 1994			51.30
LITKE Alexander	CLB	9 FEB 1998			51.34
NIANE Abdoul K M	SEN	20 AUG 1988			51.92
RYDAHL Johan	SWE	3 MAY 2001			51.99
PAULSSON Adam	SWE	14 MAR 1995			52.20
	Of	ficial Timekeepin	a by Omega		

Official Timekeeping by Omega

SWMM100MFR---\_32C1 1.0

农夫山泉 NONGFU SPRING

Report Created by OMEGA 9 OCT 17:53







VIENNA HOUSE ANDEL'S





Page 1/2

be mill Berlin

Sports Metropolis



# October 11 - 13

Men's 100m Freestyle 100 m nage libre - hommes



## **Entry List by Event**

As of WED 9 OCT 2019

#### **Event Number 19**

Name	NAT Code	Date of Birth	Location of Performance	Date of Performance	Entry Time
FISCHER Daniel	SWE	27 MAR 2002			52.21
KRON Kristian	SWE	9 MAR 1992			52.53
OZKUL Berk	TUR	30 JUN 1998			53.02
VARGA Stefan	SWE	27 NOV 2000			53.06
LOTZ Gabriel	CLB	24 JUN 1996			53.21
LAMMERT Kirill	CLB	27 DEC 2003			53.38
ABDUJALILOV Khojiakbar	UZB	30 JAN 2002			53.69
KUNATH Alexander	CLB	10 NOV 2001			53.71
CHELBERG Robert	CZE	17 AUG 1999			54.05
LUDVIK Tomas	CZE	31 AUG 1999			54.87
REN Alex	USA	14 AUG 2002			55.34
JUNG Yurack	USA	18 MAR 2003			57.63
WANG Andrew	USA	26 DEC 2002			58.11
PASIEKA David	CLB	11 NOV 2003			1:01.96
ABOUELELA Youssef	QAT	19 JAN 2005			1:02.06
ELHAMAYDA Tameea	QAT	12 SEP 2006			1:03.84
ABDIJALILOV Mukhamedjan	UZB	15 JUN 2000			
BARTOSIEWICZ Jakub	POL	2 AUG 1995			
BUJDOSO Zsombor	HUN	3 JUL 2004			
ERVIN Anthony	USA	26 MAY 1981			
FOLDHAZI David	HUN	6 JAN 1995			
HOLMBERG Sebastian	SWE	18 DEC 1991			
KACZOROWSKI Jakub	POL	18 MAY 1997			
M YNARCZYK Karol	POL	14 MAR 2000			
MATTHYSEN Lucian	RSA	30 MAR 1999			
Mc GRATH Rourke	RSA	7 AUG 2000			
SUBARSKY Sascha	AUT	28 FEB 1996			





# October 11 - 13

#### Women's 100m Breaststroke 100 m brasse - femmes



## **Entry List by Event**

### As of WED 9 OCT 2019

#### **Event Number 20**

	Record	Split	Name	NAT Code	Location	Date
WR	1:04.13	29.80	KING Lilly	USA	Budapest (HUN)	25 JUL 2017
wc	1:05.93	30.55	ATKINSON Alia	JAM	Dubai (UAE)	6 NOV 2015
WJ	1:05.39	30.48	MEILUTYTE Ruta	LTU	Nanjing (CHN)	20 AUG 2014

Name	NAT Code	Date of Birth	Location of Performance	Date of Performance	Entry Time
VALL MONTERO Jessica	ESP	22 NOV 1988			1:06.58
TERAMURA Miho	JPN	27 SEP 1994			1:06.77
SCHOUTEN Tes	NED	31 DEC 2000			1:06.96
GARCIA URZAINQUI Marina	ESP	6 JUN 1994			1:07.55
SIMONOVA Vitalina	RUS	18 SEP 1992			1:07.56
ELENDT Anna	GER	4 SEP 2001			1:08.06
SCHRODER Matilde	DEN	23 MAR 1996			1:08.38
TANG Qianting	CHN	14 MAR 2004			1:08.66
HALLMANN Weronika	POL	20 JUL 2000			1:08.75
PAMMER Cornelia	AUT	9 JUL 2000			1:09.02
HOSSZU Katinka	HUN	3 MAY 1989			1:09.33
GUTTMANN Elena	AUT	31 OCT 2001			1:09.61
HORSKA Kristyna	CZE	30 SEP 1997			1:10.88
RASMUSSON Nelly	SWE	16 SEP 2001			1:11.31
WEIDNER Franziska	CLB	8 MAY 1996			1:11.35
TRNIKOVA Nikoleta	SVK	29 JUL 2002			1:11.57
KIENAPFEL Laura	CLB	12 SEP 2002			1:12.16
RUDOLPH Alexandra	USA	1 MAR 2002			1:14.37
LI Kaia	USA	29 NOV 2003			1:14.53
LU Sydney	USA	29 JUN 2004			1:15.09
WU Amy	USA	4 APR 2002			1:15.96
SCHINDLER Jette Helene	CLB	17 SEP 2006			1:24.30
CUSINATO Ilaria	ITA	5 OCT 1999			







# October 11 - 13

Men's 200m Butterfly 200 m papillon - hommes

# Entry List by Event

### As of WED 9 OCT 2019

#### **Event Number 21**

	Record		Splits		Name	NAT Code	Location	Date
WR	1:50.73	24.66	52.88	1:21.57	MILAK Kristof	HUN	Gwangju (KOR)	24 JUL 2019
wc	1:54.18	25.26	54.38	1:24.33	le CLOS Chad	RSA	Chartres (FRA)	15 AUG 2015
WJ	1:53.79	24.69	53.24	1:22.71	MILAK Kristof	HUN	Netanya (ISR)	30 JUN 2017

Name	NAT Code	Date of Birth	Location of Performance	Date of Performance	Entry Time
MILAK Kristof	HUN	20 FEB 2000			1:50.73
BURDISSO Federico	ITA	20 SEP 2001			1:54.39
KLENZ Ramon	CLB	2 AUG 1998			1:55.76
BICZO Bence	HUN	19 JAN 1993			1:55.86
PAKHOMOV Daniil	RUS	5 AUG 1998			1:56.90
MINUTH Fynn	CLB	26 NOV 1997			1:57.70
CHACON MATEOS Francisco Javier	ESP	25 MAR 1999			1:58.10
PONS Joanllu	ESP	9 DEC 1996			1:58.28
GEMOV Ondrej	CZE	12 JUN 1999			1:58.53
PINNEKER Daniel	CLB	24 JAN 1999			1:58.70
VERRASZTO David	HUN	22 AUG 1988			1:58.70
STABER Patrick	AUT	2 JUN 1996			1:58.96
GSCHWENTNER Xaver	AUT	26 AUG 1999			1:59.36
JANECEK Pavel	CZE	7 APR 1994			1:59.60
MAJERSKI Jakub	POL	18 AUG 2000			2:00.70
MARGEVICIUS Deividas	LTU	26 APR 1995			2:00.89
LIENDO EDWARDS Joshua	CAN	20 AUG 2002			2:02.53
GIEFING Sebastian	AUT	12 JAN 2004			2:03.25
SYOUD Jaouad	ALG	17 SEP 1999			2:03.31
KLINGERYD JALAMO Victor	SWE	9 APR 2000			2:03.65
SMRCEK Ondrej	CZE	21 MAR 2002			2:06.75
KUHN Florian	CLB	5 JAN 2003			2:10.03
KIM Ryan	USA	13 MAY 2002			2:11.40
MORIDAIRA Shogo	USA	27 JUN 2001			2:11.55
BUJDOSO Zsombor	HUN	3 JUL 2004			
IKARI Yuki	JPN	21 AUG 2000			
TAN Jonathan Eu Jin	SGP	11 MAR 2002			
WELLBROCK Florian	GER	19 AUG 1997			

Legend:							
WC	World Cup Record	WJ Wo	rld Junior Record	WR	World Record		
			Official T	imekeepin	g by Omega		
SWMM20	0MBF	32C1 1.0	Report Creat	ed by OME	GA 9 OCT 17:54		Page 1/1
Salon	pas 农夫山			speedo	VIENNA HOUSE ANDEL'S	Decide Severe-Hitera at	<b>Benin Berlin</b> Sports Metropolis



Mixed 4x100m Freestyle



## Entry List by Event

As of WED 9 OCT 2019

**Event Number 22** 

	Record		Splits		NAT (Relay)	Location	Date
WR	3:19.40	47.34	1:34.68	2:27.40	USA - United States Of America	Gwangju (KOR)	27 JUL 2019
wc	3:24.89	48.89	1:38.34	2:32.63	AUS - Australia	Tokyo (JPN)	3 AUG 2019
WJ	3:25.92	49.66	1:37.91	2:32.09	USA - United States Of America	Budapest (HUN)	22 AUG 2019

ΝΑΤ	Entry Time
POL - Poland	3:27.63
TUR - Turkey	3:31.38
DEN - Denmark	3:44.51





# October 11 - 13



Men's 400m Individual Medley 400 m quatre nages individuel - hommes

## Entry List by Event

### As of WED 9 OCT 2019

#### **Event Number 23**

	Record		Splits		Name	NAT Code	Location	Date
WR	4:03.84	54.92	1:56.49	3:07.05	PHELPS Michael	USA	Beijing (CHN)	10 AUG 2008
wc	4:11.41	55.65	2:00.31	3:11.48	SETO Daiya	JPN	Tokyo (JPN)	4 AUG 2019
WJ	4:11.93	57.49	2:01.54	3:12.12	PAPASTAMOS Apostolos	GRE	Budapest (HUN)	24 AUG 2019

Name	NAT Code	Date of Birth	Location of Performance	Date of Performance	Entry Time
VERRASZTO David	HUN	22 AUG 1988			4:10.65
IKARI Yuki	JPN	21 AUG 2000			4:12.54
DESPLANCHES Jeremy	SUI	7 AUG 1994			4:12.86
PONS Joanllu	ESP	9 DEC 1996			4:13.30
FRASER-HOLMES Thomas	AUS	9 OCT 1991			4:14.32
PAULSSON Adam	SWE	14 MAR 1995			4:17.32
STABER Patrick	AUT	2 JUN 1996			4:17.36
KLENZ Ramon	CLB	2 AUG 1998			4:18.68
BUJAK Dominik	POL	27 APR 1999			4:19.42
SYOUD Jaouad	ALG	17 SEP 1999			4:24.21
WAGROWSKI Marcel	POL	19 DEC 1999			4:24.61
LAHODA Jakub	CZE	10 MAR 2000			4:27.37
HASSLING Emil	SWE	24 JUN 2000			4:28.51
REN Alex	USA	14 AUG 2002			4:36.28
MORIDAIRA Shogo	USA	27 JUN 2001			4:37.21
LUDVIK David	CZE	5 AUG 2002			4:37.97
WANG Andrew	USA	26 DEC 2002			4:46.66
LUNGEN Gerrit	CLB	13 MAY 2003			4:49.93
ANDREW Michael	USA	18 APR 1999			
BUJDOSO Zsombor	HUN	3 JUL 2004			
PAKHOMOV Daniil	RUS	5 AUG 1998			





# October 11 - 13



Women's 800m Freestyle 800 m nage libre - femmes

## **Entry List by Event**

### As of WED 9 OCT 2019

#### **Event Number 24**

	Record		Splits		Name	NAT Code	Location	Date
WR	8:04.79	57.98	1:59.42	4:01.98	LEDECKY Katie	USA	Rio de Janeiro (BRA)	12 AUG 2016
wc	8:22.24	1:00.67	2:03.00	4:09.44	MELVERTON Kiah	AUS	Tokyo (JPN)	4 AUG 2019
WJ	8:11.00	59.44	2:01.48	4:05.70	LEDECKY Katie	USA	Shenandoah (USA)	19 JUN 2014

Name	NAT Code	Date of Birth	Location of Performance	Date of Performance	Entry Time
BELMONTE Mireia	ESP	10 NOV 1990			8:24.28
GOUGH Maddy	AUS	8 JUN 1999			8:25.94
PEREZ BLANCO Jimena	ESP	22 AUG 1997			8:32.38
HOSSZU Katinka	HUN	3 MAY 1989			8:34.58
DURAES Diana	POR	8 JUN 1996			8:35.53
MULLER Aurelie	FRA	7 JUN 1990			8:43.84
JAKABOS Zsuzsanna	HUN	3 APR 1989			8:50.81
ELHENICKA Martina	CZE	10 OCT 1993			8:54.29
TAYLOR Laura	AUS	10 SEP 1999			8:54.32
SIMONOVA Vitalina	RUS	18 SEP 1992			9:01.22
RYDBECK NORDEN Esther	SWE	30 NOV 2001			9:02.25
CUSINATO Ilaria	ITA	5 OCT 1999			
ENKNER Johanna	AUT	26 MAY 2000			







# **October 11 - 13**

Women's 100m Butterfly 100 m papillon - femmes

## **Entry List by Event**

### As of WED 9 OCT 2019

#### **Event Number 25**

	Record	Split	Name	NAT Code	Location	Date
WR	55.48	26.01	SJOESTROEM Sarah	SWE	Rio de Janeiro (BRA)	7 AUG 2016
wc	56.46	26.24	SJOESTROEM Sarah	SWE	Doha (QAT)	15 SEP 2018
WJ	56.46	26.37	OLEKSIAK Penny	CAN	Rio de Janeiro (BRA)	7 AUG 2016

Name	NAT Code	Date of Birth	Location of Performance	Date of Performance	Entry Time
HOSSZU Katinka	HUN	3 MAY 1989			57.80
KOHLER Angelina	GER	12 NOV 2000			57.85
JAKABOS Zsuzsanna	HUN	3 APR 1989			58.39
BECKMANN Emilie	DEN	4 FEB 1997			58.40
SZILAGYI Liliana	HUN	19 NOV 1996			58.53
SCHMIDTKE Aliena	CLB	20 NOV 1992			58.89
HENDERSON Hanna	CAN	25 JAN 2002			59.06
TOURETSKI Alexandra	SUI	20 SEP 1994			59.17
TAYLOR Laura	AUS	10 SEP 1999			59.36
MIKKELSEN Amalie	DEN	15 MAY 1997			59.63
SVECENA Lucie	CZE	21 AUG 1997			59.75
VERRASZTO Evelin	HUN	17 JUL 1989			59.94
JERNSTEDT Edith	SWE	9 JAN 2002			1:00.09
JUNEVIK Sara	SWE	14 FEB 2000			1:00.24
HUFNAGL Claudia	AUT	20 MAY 1996			1:00.58
BILGIN Zehra	TUR	27 APR 2002			1:00.63
CUSINATO Ilaria	ITA	5 OCT 1999			1:01.25
LU Sydney	USA	29 JUN 2004			1:01.44
WROBEL Olivia	CLB	8 FEB 1998			1:02.19
GUVENC Gizem	TUR	9 AUG 2002			1:02.30
LILJEQVIST Ida	SWE	5 MAY 1999			1:02.48
PUJADAS Julia	ESP	15 OCT 2001			1:02.60
VALL MONTERO Jessica	ESP	22 NOV 1988			1:03.03
LUNDBLAD Alicia	SWE	6 APR 2001			1:03.36
SIMONOVA Vitalina	RUS	18 SEP 1992			1:04.29
WU Amy	USA	4 APR 2002			1:05.38
JUMABAEVA Muslima	UZB	9 NOV 2002			1:07.33
KORNET Diana	EST	21 AUG 2002			
TERAMURA Miho	JPN	27 SEP 1994			







Men's 50m Butterfly

## **Entry List by Event**

### As of WED 9 OCT 2019

#### **Event Number 26**

	Record	Name	NAT Code	Location	Date
WR	22.27	GOVOROV Andrii	UKR	Rome (ITA)	1 JUL 2018
WC	22.82	GOVOROV Andrii	UKR	Doha (QAT)	15 SEP 2018
WJ	23.22	ANDREW Michael	USA	Indianapolis (USA)	27 AUG 2017

#### Number of entries: 59

Name	NAT Code	Date of Birth	Location of Performance	Date of Performance	Entry Time
ANDREW Michael	USA	18 APR 1999			22.80
SZABO Szebasztian	HUN	11 MAR 1996			22.90
ZHILKIN Andrey	RUS	9 MAR 1995			23.06
MOROZOV Vladimir	RUS	16 JUN 1992			23.38
PEKARSKI Grigori	BLR	8 JAN 1998			23.47
PUTS Jesse	NED	1 AUG 1994			23.62
MILAK Kristof	HUN	20 FEB 2000			23.63
PAKHOMOV Daniil	RUS	5 AUG 1998			23.86
HOCKIN Benjamin	PAR	27 SEP 1986			23.90
HENX Julien	LUX	20 JUN 1995			23.91
MATSUI Kosuke	JPN	28 MAR 1994			23.98
MARGEVICIUS Deividas	LTU	26 APR 1995			23.99
HOLMBERG Sebastian	SWE	18 DEC 1991			24.01
LIENDO EDWARDS Joshua	CAN	20 AUG 2002			24.17
RAZETO Stefano	CLB	8 MAR 1986			24.21
KLENZ Ramon	CLB	2 AUG 1998			24.22
NEMETH Nandor	HUN	19 NOV 1999			24.23
MAJERSKI Jakub	POL	18 AUG 2000			24.28
OZKUL Berk	TUR	30 JUN 1998			24.29
SAKCI Huseyin	TUR	15 NOV 1997			24.29
SAHNOUNE Oussama	ALG	2 AUG 1992			24.35
BJERG Tobias	DEN	21 APR 1998			24.47
TRAMPITSCH Alexander	AUT	5 FEB 1999			24.55
LOBANOVSKIJ Maxim	HUN	18 JAN 1996			24.57
RYDAHL Johan	SWE	3 MAY 2001			24.63
SUBARSKY Sascha	AUT	28 FEB 1996			24.64
PERSSON Elias	SWE	3 APR 2002			24.86
LAMMERT Kirill	CLB	27 DEC 2003			24.97
KAHL Linus	SWE	17 MAY 2001			25.08
ZIEMANN Max	CLB	18 JUN 1994			25.26
GSCHWENTNER Xaver	AUT	26 AUG 1999			25.31
ACIMIS Yalim	TUR	8 NOV 1994			25.34
LITKE Alexander	CLB	9 FEB 1998			25.48
GEMOV Ondrej	CZE	12 JUN 1999			25.49
TAN Jonathan Eu Jin	SGP	11 MAR 2002			25.54
BICZO Bence	HUN	19 JAN 1993			25.57
CHACON MATEOS Francisco Javier	ESP	25 MAR 1999			25.65
KIM Ryan	USA	13 MAY 2002			25.70
CHUA Yi Shou Darren	SGP	20 MAR 2000			26.00
AYDIN Metin	TUR	26 FEB 1995			26.01
		ficial Timekeepin	g by Omega		

Official Timekeeping by Omega

SWMM50MBF-----\_\_32C1 1.0

农夫山泉 NONGFU SPRING

32C1 1.0

Report Created by OMEGA 9 OCT 17:54







ANDEL'S





Page 1/2

be min Berlin

Sports Metropolis





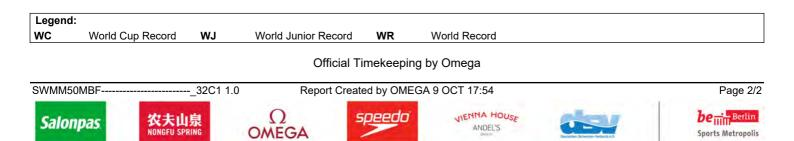


## **Entry List by Event**

As of WED 9 OCT 2019

#### **Event Number 26**

Name	NAT Code	Date of Birth	Location of Performance	Date of Performance	Entry Time
KLINGERYD JALAMO Victor	SWE	9 APR 2000			26.01
FISCHER Daniel	SWE	27 MAR 2002			26.04
SMRCEK Ondrej	CZE	21 MAR 2002			26.19
PIERRE-LOUIS Sebastian	CLB	11 JUL 2000			26.20
EDVARDSSON Albin	SWE	12 APR 2000			26.27
LUNGEN Janne	CLB	13 MAY 2003			26.58
KUHN Florian	CLB	5 JAN 2003			26.65
TISCHBIER Jan	CLB	11 MAY 1996			27.39
GIEFING Sebastian	AUT	12 JAN 2004			27.42
CHELBERG Robert	CZE	17 AUG 1999			27.93
ELHAMAYDA Tameea	QAT	12 SEP 2006			28.31
ABOUELELA Youssef	QAT	19 JAN 2005			29.72
ABDIJALILOV Mukhamedjan	UZB	15 JUN 2000			
BARTOSIEWICZ Jakub	POL	2 AUG 1995			
BUJDOSO Zsombor	HUN	3 JUL 2004			
JUNG Yurack	USA	18 MAR 2003			
Mc GRATH Rourke	RSA	7 AUG 2000			
ORAV Patrick	EST	28 FEB 2004			
TAMMIS Tristan	EST	12 MAR 2004			





# October 11 - 13

#### Women's 200m Backstroke 200 m dos - femmes



### **Entry List by Event**

### As of WED 9 OCT 2019

#### **Event Number 27**

	Record		Splits		Name	NAT Code	Location	Date
WR	2:03.35	29.06	1:00.37	1:31.84	SMITH Regan	USA	Gwangju (KOR)	26 JUL 2019
wc	2:06.94	30.11	1:03.10	1:36.05	SEEBOHM Emily	AUS	Dubai (UAE)	6 NOV 2015
WJ	2:03.35	29.06	1:00.37	1:31.84	SMITH Regan	USA	Gwangju (KOR)	26 JUL 2019

Name	NAT Code	Date of Birth	Location of Performance	Date of Performance	Entry Time
RUCK Taylor	CAN	28 MAY 2000			2:06.41
HOSSZU Katinka	HUN	3 MAY 1989			2:06.94
ZAMORANO SANZ Africa	ESP	11 JAN 1998			2:09.60
GRABOWSKI Lena	AUT	10 SEP 2002			2:10.27
LAEMMLER Nadine	CLB	19 MAY 1994			2:10.97
ZHANG Wenwen	CHN	19 MAY 2005			2:11.79
CUSINATO Ilaria	ITA	5 OCT 1999			2:13.60
JAKABOS Zsuzsanna	HUN	3 APR 1989			2:14.12
ZEREN Zulal	TUR	15 APR 1995			2:15.52
ROSVALL Hanna	SWE	10 FEB 2000			2:15.74
JOENSEN Signhild	FAR	14 NOV 2000			2:15.84
DIENER Eileen	CLB	15 JUL 1995			2:18.41
TAYLOR Laura	AUS	10 SEP 1999			2:19.37
MATOSKOVA Katerina	CZE	8 JAN 2001			2:20.52
LI Kaia	USA	29 NOV 2003			2:22.27
GAMBETTA Paige	USA	20 JAN 2002			2:22.71
PEREZ BLANCO Jimena	ESP	22 AUG 1997			2:23.99
ARRUA Maria	PAR	3 MAR 1999			2:24.48
BELMONTE Mireia	ESP	10 NOV 1990			2:25.11
TAUBE Karolin	CLB	2 DEC 1991			2:26.89
BLAKEMORE Kyla	RSA	29 MAY 2001			
de LUCCAS Natalia	BRA	13 SEP 1996			







# **October 11 - 13**

Men's 100m Backstroke 100 m dos - hommes

## **Entry List by Event**

### As of WED 9 OCT 2019

#### **Event Number 28**

	Record	Split	Name	NAT Code	Location	Date
WR	51.85	25.13	MURPHY Ryan	USA	Rio de Janeiro (BRA)	13 AUG 2016
wc	52.11	25.24	LARKIN Mitchell	AUS	Dubai (UAE)	6 NOV 2015
WJ	52.53	25.53	KOLESNIKOV Kliment	RUS	Glasgow (GBR)	6 AUG 2018

#### Number of entries: 39

Name	NAT Code	Date of Birth	Location of Performance	Date of Performance	Entry Time
IRIE Ryosuke	JPN	24 JAN 1990			52.53
TARASEVICH Grigory	RUS	1 AUG 1995			53.29
ANDREW Michael	USA	18 APR 1999			53.40
NDOYE-BROUARD Yohann	FRA	29 NOV 2000			53.80
TSMYH Mikita	BLR	15 APR 1997			53.81
REITSHAMMER Bernhard	AUT	17 JUN 1994			53.90
FRANTA Tomas	CZE	18 APR 1998			54.16
GLANIA Jan-Philip	CLB	8 NOV 1988			54.24
SEGURA Juan	ESP	18 AUG 1994			54.52
BRAUNSCHWEIG Ole	CLB	15 NOV 1997			54.79
HOEKFELT Gustav	SWE	30 AUG 1994			54.87
STOKOWSKI Kacper	POL	6 JAN 1999			55.08
AYDIN Metin	TUR	26 FEB 1995			55.27
SALCZER Ladislas	FRA	20 DEC 2000			55.31
STASELOVICH Viktar	BLR	28 MAY 1994			55.36
WIESNER Andreas	CLB	30 JUL 1994			55.53
SKIERKA Jakub	POL	4 OCT 1998			55.60
MARTENS Lukas	CLB	27 DEC 2001			55.67
SEELIGER Bjoern	SWE	11 JAN 2000			55.89
OZKUL Berk	TUR	30 JUN 1998			55.91
RADZISZEWSKI Krzysztof	POL	29 JAN 2002			57.09
LUDVIK Tomas	CZE	31 AUG 1999			57.50
HENRIKSEN Gustav	SWE	9 JUN 2002			57.56
KRON Kristian	SWE	9 MAR 1992			57.56
VARGA Stefan	SWE	27 NOV 2000			57.71
YUSUPBAEV Adilbek	UZB	5 APR 2002			58.01
LUDVIK David	CZE	5 AUG 2002			58.84
JEZBERA Filip	CZE	27 SEP 2002			59.23
ABDUJALILOV Khojiakbar	UZB	30 JAN 2002			1:00.53
PASIEKA David	CLB	11 NOV 2003			1:09.04
ABOUELELA Youssef	QAT	19 JAN 2005			
BUJDOSO Zsombor	HUN	3 JUL 2004			
ELHAMAYDA Tameea	QAT	12 SEP 2006			
IKARI Yuki	JPN	21 AUG 2000			
LIENDO EDWARDS Joshua	CAN	20 AUG 2002			
M YNARCZYK Karol	POL	14 MAR 2000			
NEMETH Nandor	HUN	19 NOV 1999			
TAMMIS Tristan	EST	12 MAR 2004			
TSOPP Tristan	EST	17 JUN 2004			

Official Timekeeping by Omega

SWMM100MBA-

农夫山泉

FU SPR

--\_32C1 1.0

Report Created by OMEGA 9 OCT 17:54







VIENNA HOUSE ANDEL'S





be mill Berlin

Sports Metropolis



# October 11 - 13

Men's 100m Backstroke 100 m dos - hommes



### Entry List by Event

As of WED 9 OCT 2019

**Event Number 28** 

Name NAT Date of Birth F	Location of Date of Performance Performance	Entry Time
--------------------------	---	---------------





FINA Swimming World Cup 2019 Berlin (GER) October 11 - 13

#### Women's 50m Breaststroke



### **Entry List by Event**

#### As of WED 9 OCT 2019

#### **Event Number 29**

	Record	Name	NAT Code	Location	Date
WR	29.40	KING Lilly	USA	Budapest (HUN)	30 JUL 2017
WC	30.26	ATKINSON Alia	JAM	Dubai (UAE)	7 NOV 2015
WJ	29.86	MEILUTYTE Ruta	LTU	Dubai (UAE)	26 AUG 2013

Name	NAT Code	Date of Birth	Location of Performance	Date of Performance	Entry Time
VALL MONTERO Jessica	ESP	22 NOV 1988			30.89
ELENDT Anna	GER	4 SEP 2001			30.93
SCHOUTEN Tes	NED	31 DEC 2000			30.97
SCHRODER Matilde	DEN	23 MAR 1996			31.23
PAMMER Cornelia	AUT	9 JUL 2000			31.45
TANG Qianting	CHN	14 MAR 2004			31.46
HALLMANN Weronika	POL	20 JUL 2000			31.49
GARCIA URZAINQUI Marina	ESP	6 JUN 1994			31.72
SIMONOVA Vitalina	RUS	18 SEP 1992			32.01
GUTTMANN Elena	AUT	31 OCT 2001			32.11
TRNIKOVA Nikoleta	SVK	29 JUL 2002			32.98
KIENAPFEL Laura	CLB	12 SEP 2002			33.12
TITZE Julia	CLB	12 AUG 2001			33.18
RASMUSSON Nelly	SWE	16 SEP 2001			33.71
RUDOLPH Alexandra	USA	1 MAR 2002			34.48
BATHGE Ilka	CLB	21 DEC 1996			35.24
WU Amy	USA	4 APR 2002			35.78
CUSINATO Ilaria	ITA	5 OCT 1999			





# **FINA Swimming World Cup 2019 Berlin (GER) October 11 - 13**





Men's 200m Breaststroke 200 m brasse - hommes

### **Entry List by Event**

### As of WED 9 OCT 2019

#### **Event Number 30**

	Record		Splits		Name	NAT Code	Location	Date
WR	2:06.12	29.73	1:02.22	1:34.23	CHUPKOV Anton	RUS	Gwangju (KOR)	26 JUL 2019
wc	2:07.59	29.98	1:03.11	1:35.36	CHUPKOV Anton	RUS	Kazan (RUS)	9 SEP 2018
WJ	2:09.39	29.58	1:02.58	1:35.92	QIN Haiyang	CHN	Budapest (HUN)	27 JUL 2017

Name	NAT Code	Date of Birth	Location of Performance	Date of Performance	Entry Time
WATANABE Ippei	JPN	18 MAR 1997			2:06.73
KOHINATA Kazuki	JPN	12 OCT 1994			2:08.42
KAMMINGA Arno	NED	22 OCT 1995			2:08.48
SIDLAUSKAS Andrius	LTU	6 APR 1997			2:09.71
ZHANG Ruixuan	CHN	11 MAR 1999			2:09.86
WATANABE Hayato	JPN	12 JUL 1993			2:10.41
ROGUSKI Bart Omiej	POL	13 MAY 1993			2:11.32
PETRASHOV Denis	KGZ	1 FEB 2000			2:11.65
DESPLANCHES Jeremy	SUI	7 AUG 1994			2:12.45
DIETRICH Johannes	AUT	5 OCT 1993			2:13.14
VERRASZTO David	HUN	22 AUG 1988			2:14.44
MATZERATH Lucas	CLB	3 MAY 2000			2:15.77
PERSSON Gustav	SWE	8 JUN 2000			2:17.21
KAHL Linus	SWE	17 MAY 2001			2:19.18
BOTT Justin	CLB	30 JUN 1998			2:20.24
GUSTAVSSON Julius	SWE	5 JUN 2002			2:20.99
CHUNG YEE Jonathan	MRI	10 AUG 1998			2:21.81
MORIDAIRA Shogo	USA	27 JUN 2001			2:23.36
PALM Yannick	CLB	16 MAR 2003			2:25.11
JUNG Yurack	USA	18 MAR 2003			2:26.15
KIM Ryan	USA	13 MAY 2002			2:26.59
LUNGEN Gerrit	CLB	13 MAY 2003			2:27.02
ANDREW Michael	USA	18 APR 1999			
BUJDOSO Zsombor	HUN	3 JUL 2004			







### **October 11 - 13**

Women's 100m Freestyle 100 m nage libre - femmes

### **Entry List by Event**

### As of WED 9 OCT 2019

#### **Event Number 31**

	Record	Split	Name	NAT Code	Location	Date
WR	51.71	24.83	SJOESTROEM Sarah	SWE	Budapest (HUN)	23 JUL 2017
wc	52.34	25.29	CAMPBELL Cate	AUS	Jinan (CHN)	10 AUG 2019
WJ	52.70	25.70	OLEKSIAK Penny	CAN	Rio de Janeiro (BRA)	11 AUG 2016

#### Number of entries: 41

FUCK Taylor   CAN   28 MAY 2000   52.2     KROMOWIDJOJO Ranomi   NED   20 AUG 1990   53.2     COLEMAN Michelle   SWE   31 OCT 1993   53.6     SEEMANOVA Barbora   C2E   1 APR 2000   64.1     TOUSSAINT Kira   NED   22 MAY 1994   55.1     ACKANA Aly   CAN   6 FEB 1993   55.3     OZBILEN Selen   TUR   22 MAY 1994   55.3     CAS Johanna   CLB   2 SET 1993   55.4     MEIDNER FINANA   CAN   25 JAN 2002   55.4     MAUKA leva   LAT   9 APR 2003   55.7     VERNASZTO Evelin   HUN   31 AY 1989   55.7     VERNASZTO Evelin   HUN   37 JUL 1989   55.7     VERNASZTO Evelin   TUR   9 AUG 2002   56.6     KURAS Magdalena   SWE   12 APR 1999   56.7     VERNASZTO Evelin   TUR 9 AUG 2002   56.7     KURAS Magdalena   SWE   14 MAY 1988   56.7     JUNEVIK Sara   SWE   6 APR 2001	Name	NAT Code	Date of Birth	Location of Performance	Date of Performance	Entry Time
RUCK Taylor   CAN   28 MAY 2000   52.7     KROMOWIDJOJO Ranomi   NED   20 AUG 1990   53.2     COLEMAN Michelle   SWE   31 OCT 1993   53.6     SEEMANOVA Barbora   CZE   1 APR 2000   64.1     TOUSSAINT Kira   NED   22 MAY 1994   55.1     ACKANA Aly   CAN   6 FEB 1993   55.1     OZBILEN Selen   TUR   22 MAY 1994   55.3     CAS Johanna   CLB   2 SEF 1993   55.4     WEIDNER Franziska   CLB   8 MAY 1986   55.7     VERASZTO Evelin   HUN   3 MAY 1989   55.7     VERRASZTO Evelin   HUN   17 JUL 1989   56.2     GUVENC Gizem   TVR   9 AUG 2002   56.6     KLEN Chiara   SUE   12 APR 1999   56.7     JUNEVIK Sara   SWE   14 HAY 1988   56.7     JUNEVIK Sara   SWE   14 HAY 1988   56.7     JUNEVIK Sara   SWE   6 APR 2001   57.0     KUMEK Alexandra   POL   9 SEP 2003 <td>CAMPBELL Cate</td> <td>AUS</td> <td>20 MAY 1992</td> <td></td> <td></td> <td>52.03</td>	CAMPBELL Cate	AUS	20 MAY 1992			52.03
KROMVDJQJQ Ranomi   NED   20 AUG 1990   53.2     COLEMAN Michelle   SWE   31 OCT 1993   53.6     SEEMAN/OVA Barbora   CZE   1 APR 2000   53.1     TOUSSAINT Kira   NED   22 MAY 1994   55.1     OZBILEN Selen   TUR   22 MAR 2001   55.3     OZBILEN Selen   TUR   22 MAR 2001   55.4     OZBILEN Selen   TUR   22 MAR 2001   55.4     MALUKA leva   CLB   2 SEP 1993   55.4     MALUKA leva   LAT   9 APR 2003   55.5     MALUKA leva   LAT   9 APR 2003   55.6     GUVENC Gizem   TUR   9 AUG 2002   56.1     GUVENC Kara   SWE   14 FEB 2000   56.5     GUNETSKI Alexandra   SWE   6 APR 2001						52.72
SEEMANOVA Barbora   CZE   1 APR 2000   541     TOUSSAINT Kira   NED   22 MAY 1994   551     ACKMAN Aly   CAN   6 FEB 1993   553     OZBILEN Selen   TUR   22 MAR 2001   553     MAS Johanna   CLB   2 SEP 1993   554     HENDERSON Hanna   CAN   25 JAN 2002   554     MEIDER Franziska   CLB   8 MAY 1996   555     HOSSZU Katinka   HUN   3 MAY 1989   557     VERRASZTO Evelin   HUN   17 JUL 1989   556     GUVENG Gizem   TUR   9 AUG 2002   561     KUEIN Chiara   CLB   24 JUN 2004   562     KURAS Magdalena   SWE   14 MAY 1988   564     TOURETSKI Alexandra   SUI   20 SEP 1994   565     JUNEVIK Sara   SWE   6 APR 2001   570     KURAS Magdalena   SWE   6 APR 2001   570     JUNEVIK Sara   SWE   6 APR 2001   570     KURAS Magdalena   SWE   6 APR 2001 <td< td=""><td>KROMOWIDJOJO Ranomi</td><td></td><td>20 AUG 1990</td><td></td><td></td><td>53.29</td></td<>	KROMOWIDJOJO Ranomi		20 AUG 1990			53.29
TOUSSAINT Kira   NED   22 MAY 1994   55.1     ACKMAN Aly   CAN   6 FEB 1993   55.1     COZBLEN Selen   TUR   22 MAY 2001   55.3     ROAS Johanna   CLB   2 SEP 1993   55.4     WEIDNER Franziska   CLB   8 MAY 1996   55.4     MALUKA leva   LAT   9 APR 2003   55.7     VERRASZTO Evelin   HUN   7 MUN 17 JUL 1989   55.7     VERRASZTO Evelin   HUN   7 MUN 2002   56.1     KUERASZTO Evelin   HUN   7 MUL 1989   55.7     VERRASZTO Evelin   HUN   7 JUL 1989   56.7     KUERASZTO Evelin   HUN   7 JUL 1989   56.6     KUENC Rizama   SWE   12 APR 1999   56.6     KUENC Alara   POL   2 JUN 2004   56.2     VERRASZTO Evelin   SWE   14 FEB 2000   56.5     JUNEVIK Sara   SWE   14 FEB 2000   57.5     JUNEVIK Sara   SWE   6 APR 2001   57.5     KULMAN Leonie   CLB   2 GAUG 1999	COLEMAN Michelle		31 OCT 1993			53.63
ACKMAN Aly CAN 6 FEB 1993 55.1   OZBILEN Selen TUR 22 MAR 2001 55.3   OXAS Johanna CLB 2 SEP 1993 55.4   HENDERSON Hanna CAN 25 JAN 2002 55.4   WEIDNER Franziska CLB 8 MAY 1996 55.5   HOSSZU Katinka HUN 3 MAY 1989 55.7   VERNASZTO Evelin HUN 17 JUL 1989 55.7   GUVENC Gizem TUR 9 AUG 2002 56.1   GUVENC Gizem TUR 9 AUG 2002 56.1   KLEIN Chiara CLB 24 JUN 2004 56.2   TOURETSKI Alexandra SWE 14 MAY 1988 56.5   JUNEVIK Sara SWE 6 APR 2001 57.0   KUIMEK Marta POL 24 JAN 2003 57.0   KUUMBAN Aloria SWE 6 APR 2001 57.0   KIVID Raura AUS 10 SEP 1999 57.5 <td>SEEMANOVA Barbora</td> <td>CZE</td> <td>1 APR 2000</td> <td></td> <td></td> <td>54.19</td>	SEEMANOVA Barbora	CZE	1 APR 2000			54.19
OZBILEN Selen   TUR   22 MAR 2001   55.3     ROAS Johanna   CLB   2 SEP 1993   55.4     HENDERSON Hanna   CAN   25 JAN 2002   55.4     WEIDNER Franziska   CLB   8 MAY 1996   55.5     MALUKA leva   LAT   9 APR 2003   55.5     OSSZU Katinka   HUN   3 MAY 1989   55.7     ERIKSSON Hanna   SWE   12 APR 1999   56.0     GUVENC Gizem   TUR   9 AUG 2002   66.1     KURAS Magdalena   SWE   14 MAY 1988   56.4     GUVENC Gizem   TUR   9 AUG 2002   56.5     JUNEVIK Sara   SUI   20 SEP 1994   56.5     JUNEVIK Sara   SUE   24 JAN 2003   57.0     JUNEVIK Sara   SWE   6 APR 2001   57.0     KULIMANN Leonie   CLB   26 AUG 1999   57.7     RONNINGDAL Emilia   LAT   2 JUN 1994   57.7     RONNINGDAL Emilia   LAT   2 JUN 1994   57.7     RONNINGDAL Emilia   SWE   29 JUL 2002 </td <td>TOUSSAINT Kira</td> <td>NED</td> <td>22 MAY 1994</td> <td></td> <td></td> <td>55.12</td>	TOUSSAINT Kira	NED	22 MAY 1994			55.12
ROAS Johanna   CLB   2 SEP 1993   554     HENDERSON Hanna   CAN   25 JAN 2002   554     MALUKA leva   LAT   9 APR 2003   555     HOSSZU Katinka   HUN   3 MAY 1999   557     VERRASZTO Evelin   HUN   3 MAY 1999   557     ERIKSSON Hanna   SWE   12 APR 1999   560     GUVENC Gizem   TUR   9 AUG 2002   661     KLEIN Chiara   CLB   24 JUN 2004   552     KURAS Magdalena   SWE   14 MAY 1988   564     TOURETSKI Alexandra   SUI   20 SEP 1994   565     KLIMEK Marta   POL   24 JAN 2003   577     KUMAS Magdalena   SWE   14 KMAY 1988   564     KUMAS Magdalena   SWE   14 KMAY 1988   564     TOURETSKI Alexandra   SUI   20 SEP 1994   565     KLIMEK Marta   POL   24 JAN 2003   570     KUMASandra   POL   9 SEP 2003   570     KULMANN Leonie   CLB   20 AU 2002	ACKMAN Aly	CAN	6 FEB 1993			55.16
HENDERSON Hanna   CAN   25 JAN 2002   55.4     WEIDNER Franziska   CLB   8 MAY 1996   55.5     HOSSZU Katinka   HUN   3 MAY 1989   55.7     VERRASZTO Evelin   HUN   17 JUL 1989   55.7     ERIKSSON Hanna   SWE   12 APR 1999   56.7     GUVENC Gizem   TUR   9 AUG 2002   56.1     KLEIN Chiara   CLB   24 JUN 2004   56.2     KURAS Magdalena   SWE   14 MAY 1988   56.5     JUNEVIK Sara   SUI   20 SEP 1994   56.5     JUNEVIK Sara   SWE   14 FEB 2000   56.5     LUNDBLAD Alicia   SWE   64 APR 2001   57.7     KULMKANN Leonie   CLB   26 AUG 1999   57.7     KULMANN Leonie   CLB   26 AUG 1999   57.7     KULMANN Leonie   CLB   9 DEC 1989   57.7     RONNINGDAL Emilia   SWE   19 MAY 2003   57.7     SUBCIN ZAMAR   SUI   20 SEP 1999   57.7     RONNINGDAL Emilia   SWE   2	OZBILEN Selen	TUR	22 MAR 2001			55.30
WEIDNER Franziska   CLB   8 MAY 1996   55.4     MALUKA leva   LAT   9 APR 2003   55.5     OSSZU Katinka   HUN   3 MAY 1899   55.7     VERRASZTO Evelin   HUN   17 JUL 1989   55.7     VERKASZTO Evelin   HUN   17 JUL 1989   55.7     VERKASZTO Evelin   TUR   9 AUG 2002   56.1     KUEIN Chiara   CLB   24 JUN 2004   56.2     KURAS Magdalena   SWE   14 MAY 1988   56.4     TOURETSKI Alexandra   SWI   20 SEP 1994   56.5     JUNEVIK Sara   SWE   14 FEB 2000   56.5     LUNDBLAD Alicia   SWE   6 APR 2001   57.0     KUNCA Aleksandra   POL   9 SEP 2003   57.0     KUNTAN Leonie   CLB   26 AUG 1999   57.4     KUILMANN Leonie   CLB   20 AUG 1999   57.4     KURALVA   VB   9 SEP 2003   57.5     FORSS Trine   SWE   19 MAY 2003   57.5     SUNOVA VItalina   RUS   18 SEP 19	ROAS Johanna	CLB	2 SEP 1993			55.43
MALUKA leva   LAT   9 APR 2003   55.5     HOSSZU Katinka   HUN   3 MAY 1989   55.7     VERRASZTO Evelin   HUN   17 JUL 1989   55.7     VERRASZTO Evelin   HUN   17 JUL 1989   55.7     GUVENC Gizem   TUR   9 AUG 2002   66.1     KLEIN Chiara   CLB   24 JUN 2004   56.2     KURAS Magdalena   SWE   14 MAY 1988   56.4     TOURETSKI Alexandra   SUI   20 SEP 1994   56.5     JUNEVIK Sara   SWE   14 MAY 1988   56.4     KUIMEK Marta   POL   24 JAN 2003   57.0     LUNDBLAD Alicia   SWE   6 APR 2001   57.0     KULMEM Nata   POL   9 SEP 2003   57.0     KULMANN Leonie   CLB   26 AUG 1999   57.4     KULLMANN Leonie   CLB   26 AUG 1999   57.4     KULLMANN Leonie   CLB   9 DEC 1989   57.4     KULLMANN Leonie   SWE   19 MAY 2003   57.9     SIMONOVA Vitalina   RUS   18 SE	HENDERSON Hanna	CAN	25 JAN 2002			55.47
HOSSZU Katinka HUN 3 MAY 1989 55.7   VERRASZTO Evelin HUN 17 JUL 1989 55.7   ERIKSSON Hanna SWE 12 APR 1999 56.0   GUVENC Gizem TUR 9 AUG 2002 56.1   KLEIN Chiara CLB 24 JUN 2004 56.2   KURAS Magdalena SWE 14 MAY 1988 56.4   TOURETSKI Alexandra SUI 20 SEP 1994 56.5   JUNEVIK Sara SWE 14 FEB 2000 56.5   KLIMEK Marta POL 24 JAN 2003 57.0   LUNDBLAD Alicia SWE 6 APR 2001 57.0   KULLMANN Leonie CLB 26 AUG 1999 57.3   TAYLOR Laura AUS 10 SEP 1999 57.4   KULLMANN Leonie CLB 26 AUG 1999 57.4   RONNINGDAL Emilia SWE 29 JUL 2002 57.6   RONNINGDAL Emilia SWE 29 JUL 2002 57.9   FORSS Trine SWE 19 MAY 2003 57.9   SUMONOVA Vitalina RUS 1 SEP 1992 58.0   RUDOLPH Alexandra USA 1 MAR	WEIDNER Franziska	CLB	8 MAY 1996			55.49
VERRASZTO Evelin   HUN   17 JUL 1989   55.7     ERIKSSON Hanna   SWE   12 APR 1999   66.0     GUVENC Gizem   TUR   9 AUG 2002   66.1     KLEIN Chiara   CLB   24 JUN 2004   65.2     KURAS Magdalena   SWE   14 MAY 1988   66.4     TOURETSKI Alexandra   SUI   20 SEP 1994   65.5     JUNEVIK Sara   SWE   14 FEB 2000   65.5     KLIMK Marta   POL   24 JAN 2003   67.0     LUNDBLAD Alicia   SWE   6 APR 2001   57.0     KULLMANN Leonie   CLB   26 AUG 1999   57.4     NIKITINA Gabriela   LAT   2 JUN 1994   57.3     TALOR Laura   AUS   10 SEP 1999   57.4     LAHL Jenny   CLB   9 DEC 1989   57.4     RONNINCDAL Emilia   SWE   19 MAY 2003   57.9     SIMONOVA Vitalina   RUS   18 SEP 1992   57.4     GUDUPH Alexandra   UZB   1 MAR 2002   57.9     SIMONOVA Vitalina   RUS <td< td=""><td>MALUKA leva</td><td>LAT</td><td></td><td></td><td></td><td>55.57</td></td<>	MALUKA leva	LAT				55.57
ERIKSSON Hanna   SWE   12 APR 1999   56.0     GUVENC Gizem   TUR   9 AUG 2002   56.1     KLEIN Chiara   CLB   24 JUN 2004   56.2     KURAS Magdalena   SWE   14 MAY 1988   56.4     TOURETSKI Alexandra   SUI   20 SEP 1994   56.5     JUNEVIK Sara   SWE   14 FEB 2000   56.5     KLIMEK Marta   POL   24 JAN 2003   57.0     LUNDBLAD Alicia   SWE   6 APR 2001   57.0     KULMANN Leonie   CLB   26 AUG 1999   57.4     NIKITINA Gabriela   LAT   2 JUN 1994   57.5     CONNINGDAL Emilia   SWE   29 JUL 2002   57.6     BILGIN Zehra   TUR   27 APR 2003   57.9     SIMONOVA Vitalina   RUS   18 SEP 1992   57.4     RUDULPH Alexandra   USA   1 MAR 2002   57.9     SIMONOVA Vitalina   RUS   18 SEP 1992   56.0     RUDULPH Alexandra   USA   1 MAR 2002   57.9     SILAGYI Lilina   HUN	HOSSZU Katinka	HUN	3 MAY 1989			55.75
GUVENC Gizem   TUR   9 AUG 2002   56.1     KLEIN Chiara   CLB   24 JUN 2004   56.2     KURAS Magdalena   SWE   14 MAY 1988   56.4     TOURETSKI Alexandra   SUI   20 SEP 1994   56.5     JUNEVIK Sara   SWE   14 FEB 2000   56.5     KLIMEK Marta   POL   24 JAN 2003   57.0     LUNDBLAD Alicia   SWE   6 APR 2001   57.0     KNOP Aleksandra   POL   9 SEP 2003   57.1     KULLMANN Leonie   CLB   26 AUG 1999   57.4     KILTINA Gabriela   LAT   2 JUN 1994   57.3     TAYLOR Laura   AUS   10 SEP 1999   57.4     LAHL Jenny   CLB   9 DEC 1989   57.4     RONNINGDAL Emilia   SWE   19 JUL 2002   57.6     BILGIN Zehra   TUR   27 APR 2002   57.9     FORSS Trine   SWE   19 MAY 2003   57.9     SIMONOVA Vitalina   RUS   18 SEP 1992   56.0     RUDLPH Alexandra   UZB   6 JAN 2	VERRASZTO Evelin	HUN	17 JUL 1989			55.76
KLEIN Chiara CLB 24 JUN 2004 56.2   KURAS Magdalena SWE 14 MAY 1988 56.4   TOURETSKI Alexandra SUI 20 SEP 1994 56.5   JUNEVIK Sara SWE 14 FEB 2000 56.5   KLIMEK Marta POL 24 JAN 2003 57.0   LUNDBLAD Alicia SWE 6 APR 2001 57.0   KULMANN Leonie CLB 26 AUG 1999 57.1   KULLMANN Leonie CLB 26 AUG 1999 57.4   LAHL Jenny CLB 9 DEC 1989 57.4   RONNINGDAL Emilia SWE 19 DEC 1989 57.4   BLGIN Zehra TUR 27 APR 2002 57.8   FORSS Trine SWE 19 MAY 2003 57.9   SIMONOVA Vitalina RUS 18 SEP 1992 58.0   RUDLPH Alexandra USA 1 MAR 2002 58.7   SZILAGYI Liliana HUN 19 NOV 1996 59.0   GAMBETTA Paige USA 20 JAN 2001 59.1   GAMBETTA Paige USA 20 JAN 2002 100.2   RAZETO Luisa Marie CLB 20 DEC		SWE	12 APR 1999			56.01
KURAS Magdalena   SWE   14 MAY 1988   56.4     TOURETSKI Alexandra   SUI   20 SEP 1994   56.5     JUNEVIK Sara   SWE   14 FEB 2000   56.5     KLIMEK Marta   POL   24 JAN 2003   57.0     LUNDBLAD Alicia   SWE   6 APR 2001   57.0     KNOP Aleksandra   POL   9 SEP 2003   57.1     KULLMANN Leonie   CLB   26 AUG 1999   57.1     KULLMANN Leonie   CLB   26 AUG 1999   57.4     TAYLOR Laura   AUS   10 SEP 1999   57.4     LAHL Jenny   CLB   9 DEC 1989   57.4     RONNINGDAL Emilia   SWE 29 JUL 2002   57.9     BILGIN Zehra   TUR   27 APR 2002   57.9     FORSS Trine   SWE   19 MAY 2003   57.9     SIMONOVA Vitalina   RUS   18 SEP 1992   58.0     KUDLPH Alexandra   UZB   6 JAN 2001   59.0     SZILAGYI Liliana   HUN   19 NOV 1996   59.0     GAMBETTA Paige   UZB   6 JAN 2001	GUVENC Gizem	TUR	9 AUG 2002			56.12
TOURETSKI Alexandra   SUI   20 SEP 1994   56.5     JUNEVIK Sara   SWE   14 FEB 2000   56.5     KLIMEK Marta   POL   24 JAN 2003   57.0     LUNDBLAD Alicia   SWE   6 APR 2001   57.0     KNOP Aleksandra   POL   9 SEP 2003   57.1     KULLMANN Leonie   CLB   26 AUG 1999   57.1     NIKITINA Gabriela   LAT   2 JUN 1994   57.3     TAYLOR Laura   AUS   10 SEP 1999   57.4     LAHL Jenny   CLB   9 DEC 1989   57.4     RONNINGDAL Emilia   SWE   29 JUL 2002   57.6     BILGIN Zehra   TUR   27 APR 2002   57.9     FORSS Trine   SWE   19 MAY 2003   57.9     SIMONOVA Vitalina   RUS   18 SEP 1992   58.0     KITININA Natalya   UZB   6 JAN 2001   59.0     GAMBETTA Paige   USA   20 JAN 2002   100.2     RAZETO Luisa Marie   CLB   20 DEC 1992   100.0     MATOSKOVA Katerina   CZE	KLEIN Chiara	CLB	24 JUN 2004			56.21
TOURETSKI Alexandra   SUI   20 SEP 1994   56.5     JUNEVIK Sara   SWE   14 FEB 2000   56.5     KLIMEK Marta   POL   24 JAN 2003   57.0     LUNDBLAD Alicia   SWE   6 APR 2001   57.0     KNOP Aleksandra   POL   9 SEP 2003   57.1     KULLMANN Leonie   CLB   26 AUG 1999   57.1     NIKITINA Gabriela   LAT   2 JUN 1994   57.3     TAYLOR Laura   AUS   10 SEP 1999   57.4     LAHL Jenny   CLB   9 DEC 1989   57.4     RONNINGDAL Emilia   SWE   29 JUL 2002   57.6     BILGIN Zehra   TUR   27 APR 2002   57.9     FORSS Trine   SWE   19 MAY 2003   57.9     SIMONOVA Vitalina   RUS   18 SEP 1992   58.0     RUDDLPH Alexandra   UZB   6 JAN 2001   59.0     SZILAGYI Liiana   HUN   19 NOV 1996   59.0     GAMBETTA Paige   UZB   6 JAN 2001   59.0     MATOSKOVA Katerina   CZE <t< td=""><td>KURAS Magdalena</td><td>SWE</td><td></td><td></td><td></td><td>56.47</td></t<>	KURAS Magdalena	SWE				56.47
KLIMEK Marta   POL   24 JAN 2003   57.0     LUNDBLAD Alicia   SWE   6 APR 2001   57.0     KNOP Aleksandra   POL   9 SEP 2003   57.1     KULLMANN Leonie   CLB   26 AUG 1999   57.1     NIKITINA Gabriela   LAT   2 JUN 1994   57.3     TAYLOR Laura   AUS   10 SEP 1999   57.4     LAHL Jenny   CLB   9 DEC 1989   57.4     RONNINGDAL Emilia   SWE   29 JUL 2002   57.9     FORSS Trine   SWE   19 MAY 2003   57.9     SIMONOVA Vitalina   RUS   18 SEP 1992   58.0     RUDOLPH Alexandra   USA   1 MAR 2002   58.0     SZILAGYI Liliana   HUN   19 NOV 1996   59.0     GAMBETTA Paige   USA   20 JAN 2001   59.0     RAZETO Luisa Marie   CLB   20 DEC 1992   100.0     RAZETO Luisa Marie   CLB   20 DEC 1992   100.0     KLEINEBEKEL Pia   CLB   2 MAR 2002   100.0	-	SUI	20 SEP 1994			56.51
LUNDBLAD Alicia   SWE   6 APR 2001   57.0     KNOP Aleksandra   POL   9 SEP 2003   57.1     KULLMANN Leonie   CLB   26 AUG 1999   57.1     NIKITINA Gabriela   LAT   2 JUN 1994   57.3     TAYLOR Laura   AUS   10 SEP 1999   57.4     LAHL Jenny   CLB   9 DEC 1989   57.5     RONNINGDAL Emilia   SWE   29 JUL 2002   57.6     BILGIN Zehra   TUR   27 APR 2002   57.9     FORSS Trine   SWE   19 MAY 2003   57.9     SIMONOVA Vitalina   RUS   18 SEP 1992   58.0     RUDOLPH Alexandra   USA   1 MAR 2002   58.0     SZILAGYI Liliana   HUN   19 NOV 1996   59.0     GAMBETTA Paige   USA   20 JAN 2002   1:00.2     RAZETO Luisa Marie   CLB   20 DEC 1992   1:00.5     MATOSKOVA Katerina   CZE   8 JAN 2001   1:00.6     ELHENICKA Martina   CZE   10 OCT 1993   1:00.6     KLEINEBEKEL Pia   CLB	JUNEVIK Sara	SWE	14 FEB 2000			56.55
KNOP Aleksandra   POL   9 SEP 2003   57.1     KULLMANN Leonie   CLB   26 AUG 1999   57.1     NIKITINA Gabriela   LAT   2 JUN 1994   57.3     TAYLOR Laura   AUS   10 SEP 1999   57.4     LAHL Jenny   CLB   9 DEC 1989   57.5     RONNINGDAL Emilia   SWE   29 JUL 2002   57.6     BILGIN Zehra   TUR   27 APR 2002   57.9     FORSS Trine   SWE   19 MAY 2003   57.9     SIMONOVA Vitalina   RUS   18 SEP 1992   58.0     RUDOLPH Alexandra   USA   1 MAR 2002   58.0     SZILAGYI Liliana   HUN   19 NOV 1996   59.0     GAMBETTA Paige   USA   20 JAN 2002   10.02     MATOSKOVA Katerina   CZE   8 JAN 2001   100.6     ELHENICKA Martina   CZE   10 OCT 1993   100.0     KLEINEBEKEL Pia   CLB   2 MAR 2002   10.01	KLIMEK Marta	POL	24 JAN 2003			57.02
KULLMANN Leonie   CLB   26 AUG 1999   57.1     NIKITINA Gabriela   LAT   2 JUN 1994   57.3     TAYLOR Laura   AUS   10 SEP 1999   57.4     LAHL Jenny   CLB   9 DEC 1989   57.5     RONNINGDAL Emilia   SWE   29 JUL 2002   57.6     BILGIN Zehra   TUR   27 APR 2002   57.9     FORSS Trine   SWE   19 MAY 2003   57.9     SIMONOVA Vitalina   RUS   18 SEP 1992   58.0     RUDOLPH Alexandra   USA   1 MAR 2002   58.7     SZILAGYI Liliana   HUN   19 NOV 1996   59.0     GAMBETTA Paige   USA   20 JAN 2002   100.2     RAZETO Luisa Marie   CLB   20 DEC 1992   100.2     MATOSKOVA Katerina   CZE   8 JAN 2001   100.8     KLEINEBEKEL Pia   CLB   2 MAR 2002   100.7	LUNDBLAD Alicia	SWE	6 APR 2001			57.03
NIKITINA Gabriela LAT 2 JUN 1994 57.3   TAYLOR Laura AUS 10 SEP 1999 57.4   LAHL Jenny CLB 9 DEC 1989 57.5   RONNINGDAL Emilia SWE 29 JUL 2002 57.6   BILGIN Zehra TUR 27 APR 2002 57.6   FORSS Trine SWE 19 MAY 2003 57.6   SIMONOVA Vitalina RUS 18 SEP 1992 58.0   RUDOLPH Alexandra USA 1 MAR 2002 58.0   SZILAGYI Liliana HUN 19 NOV 1996 59.0   KRITININA Natalya UZB 6 JAN 2001 59.0   GAMBETTA Paige USA 20 JEC 1992 1:00.2   MATOSKOVA Katerina CZE 8 JAN 2001 1:00.2   KLEINEBEKEL Pia CLB 2 MAR 2002 1:00.4	KNOP Aleksandra	POL	9 SEP 2003			57.10
TAYLOR Laura AUS 10 SEP 1999 57.4   LAHL Jenny CLB 9 DEC 1989 57.5   RONNINGDAL Emilia SWE 29 JUL 2002 57.6   BILGIN Zehra TUR 27 APR 2002 57.9   FORSS Trine SWE 19 MAY 2003 57.9   SIMONOVA Vitalina RUS 18 SEP 1992 58.0   RUDOLPH Alexandra USA 1 MAR 2002 58.0   SZILAGYI Liliana HUN 19 NOV 1996 59.0   GAMBETTA Paige USA 20 JAN 2002 1:00.2   RAZETO Luisa Marie CLB 20 DEC 1992 1:00.2   MATOSKOVA Katerina CZE 8 JAN 2001 1:00.8   KLEINEBEKEL Pia CLB 2 MAR 2002 1:01.1	KULLMANN Leonie	CLB	26 AUG 1999			57.14
LAHL Jenny CLB 9 DEC 1989 57.5   RONNINGDAL Emilia SWE 29 JUL 2002 57.6   BILGIN Zehra TUR 27 APR 2002 57.9   FORSS Trine SWE 19 MAY 2003 57.9   SIMONOVA Vitalina RUS 18 SEP 1992 58.0   RUDOLPH Alexandra USA 1 MAR 2002 58.7   SZILAGYI Liliana HUN 19 NOV 1996 59.0   KRITININA Natalya UZB 6 JAN 2001 59.1   GAMBETTA Paige USA 20 JAN 2002 1:00.2   RAZETO Luisa Marie CLB 20 DEC 1992 1:00.5   MATOSKOVA Katerina CZE 8 JAN 2001 1:00.8   KLEINEBEKEL Pia CLB 2 MAR 2002 1:01.1	NIKITINA Gabriela	LAT	2 JUN 1994			57.32
RONNINGDAL Emilia   SWE   29 JUL 2002   57.6     BILGIN Zehra   TUR   27 APR 2002   57.9     FORSS Trine   SWE   19 MAY 2003   57.9     SIMONOVA Vitalina   RUS   18 SEP 1992   58.0     RUDOLPH Alexandra   USA   1 MAR 2002   58.7     SZILAGYI Liliana   HUN   19 NOV 1996   59.0     KRITININA Natalya   UZB   6 JAN 2001   59.0     GAMBETTA Paige   USA   20 JAN 2002   1:00.2     RAZETO Luisa Marie   CLB   20 DEC 1992   1:00.5     MATOSKOVA Katerina   CZE   8 JAN 2001   1:00.8     KLEINEBEKEL Pia   CLB   2 MAR 2002   1:01.1	TAYLOR Laura	AUS	10 SEP 1999			57.46
BILGIN Zehra   TUR   27 APR 2002   57.9     FORSS Trine   SWE   19 MAY 2003   57.9     SIMONOVA Vitalina   RUS   18 SEP 1992   58.0     RUDOLPH Alexandra   USA   1 MAR 2002   58.7     SZILAGYI Liliana   HUN   19 NOV 1996   59.0     KRITININA Natalya   UZB   6 JAN 2001   59.1     GAMBETTA Paige   USA   20 JAN 2002   1:00.2     RAZETO Luisa Marie   CLB   20 DEC 1992   1:00.5     MATOSKOVA Katerina   CZE   8 JAN 2001   1:00.8     KLEINEBEKEL Pia   CLB   2 MAR 2002   1:01.1	LAHL Jenny	CLB	9 DEC 1989			57.56
FORSS Trine   SWE   19 MAY 2003   57.9     SIMONOVA Vitalina   RUS   18 SEP 1992   58.0     RUDOLPH Alexandra   USA   1 MAR 2002   58.7     SZILAGYI Liliana   HUN   19 NOV 1996   59.0     KRITININA Natalya   UZB   6 JAN 2001   59.1     GAMBETTA Paige   USA   20 JAN 2002   1:00.2     RAZETO Luisa Marie   CLB   20 DEC 1992   1:00.5     MATOSKOVA Katerina   CZE   8 JAN 2001   1:00.8     KLEINEBEKEL Pia   CLB   2 MAR 2002   1:01.1	RONNINGDAL Emilia	SWE	29 JUL 2002			57.65
SIMONOVA Vitalina   RUS   18 SEP 1992   58.0     RUDOLPH Alexandra   USA   1 MAR 2002   58.7     SZILAGYI Liliana   HUN   19 NOV 1996   59.0     KRITININA Natalya   UZB   6 JAN 2001   59.1     GAMBETTA Paige   USA   20 JAN 2002   1:00.2     RAZETO Luisa Marie   CLB   20 DEC 1992   1:00.5     MATOSKOVA Katerina   CZE   8 JAN 2001   1:00.8     KLEINEBEKEL Pia   CLB   2 MAR 2002   1:01.1	BILGIN Zehra	TUR	27 APR 2002			57.91
RUDOLPH AlexandraUSA1 MAR 200258.7SZILAGYI LilianaHUN19 NOV 199659.0KRITININA NatalyaUZB6 JAN 200159.1GAMBETTA PaigeUSA20 JAN 20021:00.2RAZETO Luisa MarieCLB20 DEC 19921:00.5MATOSKOVA KaterinaCZE8 JAN 20011:00.6ELHENICKA MartinaCZE10 OCT 19931:00.8KLEINEBEKEL PiaCLB2 MAR 20021:01.1	FORSS Trine	SWE	19 MAY 2003			57.98
SZILAGYI Liliana   HUN   19 NOV 1996   59.0     KRITININA Natalya   UZB   6 JAN 2001   59.1     GAMBETTA Paige   USA   20 JAN 2002   1:00.2     RAZETO Luisa Marie   CLB   20 DEC 1992   1:00.5     MATOSKOVA Katerina   CZE   8 JAN 2001   1:00.6     ELHENICKA Martina   CZE   10 OCT 1993   1:00.8     KLEINEBEKEL Pia   CLB   2 MAR 2002   1:01.1	SIMONOVA Vitalina	RUS	18 SEP 1992			58.00
KRITININA Natalya   UZB   6 JAN 2001   59.1     GAMBETTA Paige   USA   20 JAN 2002   1:00.2     RAZETO Luisa Marie   CLB   20 DEC 1992   1:00.5     MATOSKOVA Katerina   CZE   8 JAN 2001   1:00.6     ELHENICKA Martina   CZE   10 OCT 1993   1:00.8     KLEINEBEKEL Pia   CLB   2 MAR 2002   1:01.1	RUDOLPH Alexandra	USA	1 MAR 2002			58.75
GAMBETTA Paige   USA   20 JAN 2002   1:00.2     RAZETO Luisa Marie   CLB   20 DEC 1992   1:00.5     MATOSKOVA Katerina   CZE   8 JAN 2001   1:00.6     ELHENICKA Martina   CZE   10 OCT 1993   1:00.8     KLEINEBEKEL Pia   CLB   2 MAR 2002   1:01.1	SZILAGYI Liliana	HUN	19 NOV 1996			59.04
RAZETO Luisa Marie   CLB   20 DEC 1992   1:00.5     MATOSKOVA Katerina   CZE   8 JAN 2001   1:00.6     ELHENICKA Martina   CZE   10 OCT 1993   1:00.8     KLEINEBEKEL Pia   CLB   2 MAR 2002   1:01.1	KRITININA Natalya	UZB	6 JAN 2001			59.19
MATOSKOVA Katerina   CZE   8 JAN 2001   1:00.6     ELHENICKA Martina   CZE   10 OCT 1993   1:00.8     KLEINEBEKEL Pia   CLB   2 MAR 2002   1:01.1	GAMBETTA Paige	USA	20 JAN 2002			1:00.29
ELHENICKA Martina   CZE   10 OCT 1993   1:00.8     KLEINEBEKEL Pia   CLB   2 MAR 2002   1:01.1	RAZETO Luisa Marie	CLB	20 DEC 1992			1:00.58
KLEINEBEKEL Pia   CLB   2 MAR 2002   1:01.1	MATOSKOVA Katerina	CZE	8 JAN 2001			1:00.62
KLEINEBEKEL Pia   CLB   2 MAR 2002   1:01.1	ELHENICKA Martina	CZE	10 OCT 1993			1:00.81
CUSINATO Ilaria ITA 5 OCT 1999 1:01.4	KLEINEBEKEL Pia	CLB	2 MAR 2002			1:01.10
	CUSINATO Ilaria	ITA	5 OCT 1999			1:01.49

### Official Timekeeping by Omega Report Created by OMEGA 9 OCT 17:55

SWMW100MFR-----\_\_32C1 1.0

农夫山泉 NONGFU SPRING

Salonpas





NIENNA HOUSE ANDEL'S





Page 1/2

be mill Berlin

Sports Metropolis



# October 11 - 13

Women's 100m Freestyle 100 m nage libre - femmes



### Entry List by Event

As of WED 9 OCT 2019

**Event Number 31** 

Name	NAT Code	Date of Birth	Location of Performance	Date of Performance	Entry Time
JUMABAEVA Muslima	UZB	9 NOV 2002			1:02.48





### **Fina** SWIMMING WORLD CUP BERLIN (GER) 2019

# October 11 - 13

Men's 200m Freestyle 200 m nage libre - hommes

### Entry List by Event

### As of WED 9 OCT 2019

#### **Event Number 32**

	Record		Splits		Name	NAT Code	Location	Date
WR	1:42.00	24.23	50.12	1:16.30	<b>BIEDERMANN Paul</b>	GER	Rome (ITA)	28 JUL 2009
WC	1:44.38	24.55	50.99	1:18.09	RAPSYS Danas	LTU	Singapore (SGP)	17 AUG 2019
WJ	1:46.40	25.23	52.55	1:19.58	GIREV Ivan	RUS	Indianapolis (USA)	24 AUG 2017

#### Number of entries: 61

Name	NAT Code	Date of Birth	Location of Performance	Date of Performance	Entry Time
RAPSYS Danas	LTU	21 MAY 1995			1:44.38
MATSUMOTO Katsuhiro	JPN	28 FEB 1997			1:45.22
MILAK Kristof	HUN	20 FEB 2000			1:46.90
POTHAIN Jordan	FRA	14 OCT 1994			1:47.33
FRASER-HOLMES Thomas	AUS	9 OCT 1991			1:47.64
NEMETH Nandor	HUN	19 NOV 1999			1:47.80
CHUA Yi Shou Darren	SGP	20 MAR 2000			1:48.63
TAN Jonathan Eu Jin	SGP	11 MAR 2002			1:48.70
BURDISSO Federico	ITA	20 SEP 2001			1:48.95
MARTENS Lukas	CLB	27 DEC 2001			1:48.98
ZOBEL Marius	CLB	18 NOV 1999			1:49.02
TRAMPITSCH Alexander	AUT	5 FEB 1999			1:49.15
WELLBROCK Florian	GER	19 AUG 1997			1:49.18
MINUTH Fynn	CLB	26 NOV 1997			1:49.21
KROYER Marcus	DEN	3 JAN 1997			1:49.30
STOKOWSKI Kacper	POL	6 JAN 1999			1:49.44
RYSGAARD Mathias Zander	DEN	12 JUL 1998			1:49.61
IKARI Yuki	JPN	21 AUG 2000			1:49.98
PAULSSON Adam	SWE	14 MAR 1995			1:50.04
STEMBERK Jakub	CZE	12 OCT 2001			1:50.07
MUHLLEITNER Henning	CLB	15 JUL 1997			1:50.12
BOBAR Aleksa	SRB	9 DEC 1999			1:50.18
de CELIS MONTALBAN Sergio	ESP	18 JAN 2000			1:50.54
WOJDAK Wojciech	POL	13 MAR 1996			1:50.58
CHACON MATEOS Francisco Javier	ESP	25 MAR 1999			1:50.66
HAKAN Batuhan	TUR	22 JUL 1998			1:50.77
HAFNAOUI Ahmed	TUN	4 DEC 2002			1:50.86
BICZO Bence	HUN	19 JAN 1993			1:50.95
JANECEK Pavel	CZE	7 APR 1994			1:52.15
FEI Liwei	CHN	12 MAR 2003			1:52.49
STEFFAN Sebastian	AUT	1 JAN 1997			1:52.57
GROUSSET Maxime	FRA	24 APR 1999			1:53.45
VERRASZTO David	HUN	22 AUG 1988			1:53.53
PERSSON Elias	SWE	3 APR 2002			1:53.59
AUBRY David	FRA	8 NOV 1996			1:53.64
KRON Kristian	SWE	9 MAR 1992			1:54.10
PINNEKER Daniel	CLB	24 JAN 1999			1:54.34
LUDVIK Tomas	CZE	31 AUG 1999			1:54.43
FISCHER Daniel	SWE	27 MAR 2002			1:54.58
LAHODA Jakub	CZE	10 MAR 2000			1:54.87
	Of	ficial Timekeepin	a by Omega		

Official Timekeeping by Omega

SWMM200MFR-----\_\_32C1 1.0

农夫山泉 NONGFU SPRING Report Created by OMEGA 9 OCT 17:55







NIEMMA HOUSE ANDEL'S





Page 1/2

be mill Berlin

Sports Metropolis



# October 11 - 13

Men's 200m Freestyle 200 m nage libre - hommes



### **Entry List by Event**

As of WED 9 OCT 2019

#### **Event Number 32**

Name	NAT Code	Date of Birth	Location of Performance	Date of Performance	Entry Time
REN Alex	USA	14 AUG 2002			1:54.93
JOLY Damien	FRA	4 JUN 1992			1:54.96
SYOUD Jaouad	ALG	17 SEP 1999			1:55.63
GIEFING Sebastian	AUT	12 JAN 2004			1:56.32
ESCRITS Albert	ESP	22 SEP 1998			1:56.75
GEMOV Ondrej	CZE	12 JUN 1999			1:56.79
RIHOUX Charles	FRA	7 MAR 1998			1:57.10
SMRCEK Ondrej	CZE	21 MAR 2002			1:57.44
BEHNKE Kevin Jan	CLB	21 JUL 2001			1:58.28
WANG Andrew	USA	26 DEC 2002			1:59.72
LUNGEN Janne	CLB	13 MAY 2003			2:00.35
ABDIJALILOV Mukhamedjan	UZB	15 JUN 2000			
BUJDOSO Zsombor	HUN	3 JUL 2004			
FOLDHAZI David	HUN	6 JAN 1995			
GSCHWENTNER Xaver	AUT	26 AUG 1999			
KACZOROWSKI Jakub	POL	18 MAY 1997			
M YNARCZYK Karol	POL	14 MAR 2000			
MAJERSKI Jakub	POL	18 AUG 2000			
MIGNON Clement	FRA	21 JAN 1993			
ORAV Patrick	EST	28 FEB 2004			
SUBARSKY Sascha	AUT	28 FEB 1996			





# October 11 - 13

Women's 200m Individual Medley 200 m quatre nages individuel - femmes

### Entry List by Event

### As of WED 9 OCT 2019

#### **Event Number 33**

	Record		Splits		Name	NAT Code	Location	Date
WR	2:06.12	27.30	58.94	1:35.64	HOSSZU Katinka	HUN	Kazan (RUS)	3 AUG 2015
WC	2:08.15	28.18	1:01.45	1:38.32	HOSSZU Katinka	HUN	Singapore (SGP)	17 AUG 2019
WJ	2:09.98				IKEE Rikako	JPN	Tokyo (JPN)	29 JAN 2017

Name	NAT Code	Date of Birth	Location of Performance	Date of Performance	Entry Time
HOSSZU Katinka	HUN	3 MAY 1989			2:07.02
OMOTO Rika	JPN	8 MAY 1997			2:08.64
TERAMURA Miho	JPN	27 SEP 1994			2:09.86
CUSINATO Ilaria	ITA	5 OCT 1999			2:10.25
JAKABOS Zsuzsanna	HUN	3 APR 1989			2:12.75
BELMONTE Mireia	ESP	10 NOV 1990			2:14.41
ZAMORANO SANZ Africa	ESP	11 JAN 1998			2:14.44
VERRASZTO Evelin	HUN	17 JUL 1989			2:15.04
HORSKA Kristyna	CZE	30 SEP 1997			2:15.22
HUFNAGL Claudia	AUT	20 MAY 1996			2:17.10
TRNIKOVA Nikoleta	SVK	29 JUL 2002			2:17.88
PUJADAS Julia	ESP	15 OCT 2001			2:18.19
SIMONOVA Vitalina	RUS	18 SEP 1992			2:18.43
GARCIA URZAINQUI Marina	ESP	6 JUN 1994			2:18.83
TITZE Julia	CLB	12 AUG 2001			2:19.24
JERNSTEDT Edith	SWE	9 JAN 2002			2:19.64
PEREZ BLANCO Jimena	ESP	22 AUG 1997			2:20.36
RONNINGDAL Emilia	SWE	29 JUL 2002			2:21.00
LU Sydney	USA	29 JUN 2004			2:21.69
DURAES Diana	POR	8 JUN 1996			2:21.84
GUTTMANN Elena	AUT	31 OCT 2001			2:21.90
LI Kaia	USA	29 NOV 2003			2:21.95
KORNET Diana	EST	21 AUG 2002			







# October 11 - 13

Mixed 4 x 100m Medley Relay Relais 4x100 m quatre nages - mixte



### Entry List by Event

### As of WED 9 OCT 2019

#### Event Number 34

	Record		Splits		NAT (Relay)	Location	Date
WR	3:38.56	52.32	1:56.47	2:46.39	USA - United States Of America	Budapest (HUN)	26 JUL 2017
wc	3:43.79	53.43	1:51.74	2:50.02	CHN - People's Republic Of China	Jinan (CHN)	10 AUG 2019
WJ	3:44.84	53.89	1:53.20	2:51.24	USA - United States Of America	Budapest (HUN)	21 AUG 2019

ΝΑΤ	Entry Time
NED - Netherlands	3:44.67
POL - Poland	3:47.72
DEN - Denmark	3:49.10
CLB - Neckarsulmer Sport-Union	3:49.95
TUR - Turkey	3:50.49

Legend	d:						
WC	World Cup Record	WJ	World Junior Record	WR	World Record		
SWMX4	X100MMD	32C2			ng by Omega EGA 9 OCT 17:57		Page 1/1
Salo	npas 农夫山		OMEGA	peedo	NIEMMA HOUSE ANDEL'S	Landon Streemer Verberg 1.1	<b>be</b> <b>Berlin</b> Sports Metropolis





### Number of Entries by NAT

### As of WED 9 OCT 2019

NPC	Total Swimmers	Men	Women	Total Entries
ALG - Algeria	2	2		9
AUS - Australia	4	1	3	20
AUT - Austria	13	8	5	53
BLR - Belarus	4	3	1	12
BRA - Brazil	1		1	3
CAN - Canada	4	1	3	21
CHN - China	4	2	2	12
CLB - Club	58	36	22	142
CZE - Czech Republic	15	10	5	63
DEN - Denmark	6	3	3	16
ESP - Spain	11	5	6	58
EST - Estonia	4	3	1	18
FAR -	1		1	3
FRA - France	9	8	1	29
GER - Germany	3	1	2	8
HUN - Hungary	12	8	4	92
ITA - Italy	2	1	1	19
JPN - Japan	10	8	2	32
KGZ - Kyrgyzstan	1	1		3
LAT - Latvia	2		2	6
LTU - Lithuania	3	3		11
LUX - Luxembourg	1	1		2
MRI - Mauritius	1	1		2
NED - Netherlands	5	2	3	19
PAR - Paraguay	2	1	1	8
POL - Poland	14	11	3	52
POR - Portugal	1		1	5
QAT - Qatar	2	2		13
RSA - South Africa	3	2	1	11
RUS - Russian Federation	5	4	1	28
SEN - Senegal	1	1		2
SGP - Singapore	2	2		16
SRB - Serbia	4	4		8
SUI - Switzerland	2	1	1	10
SUR - Suriname	1	1		2
SVK - Slovakia	1		1	5
SWE - Sweden	28	16	12	113
TUN - Tunisia	1	1		3
TUR - Turkey	9	5	4	39
USA - United States	12	7	5	73
UZB - Uzbekistan	8	6	2	23
Total	272	172	100	1064

Official Timekeeping by Omega Report Created by OMEGA 9 OCT 17:58

SWM-----\_\_30 1.0

农夫山泉 NONGFU SPRING

Salonpas





ANDEL'S





be in Berlin

Sports Metropolis





As of WED 9 OCT 2019

NAT		Date of Birth	Height m / ft in	Event	Entry Time
ALG - Algeria	a				
-	NOUNE Oussama	2 AUG 1992	1.90 / 6'3"	Men's 50m Freestyle	21.8
				Men's 100m Freestyle	48.5
				Men's 50m Butterfly	24.3
				Men's 100m Butterfly	53.5
SYO	JD Jaouad	17 SEP 1999	-	Men's 200m Freestyle	1:55.6
				Men's 100m Butterfly	54.3
				Men's 200m Butterfly	2:03.3
				Men's 200m Individual Medley	2:01.7
				Men's 400m Individual Medley	4:24.2
AUS - Austra	lia				
CAM	PBELL Cate	20 MAY 1992	1.86 / 6'1"	Women's 50m Freestyle	23.8
				Women's 100m Freestyle	52.0
				Women's 50m Butterfly	25.4
FRAS	SER-HOLMES Thomas	9 OCT 1991	1.94 / 6'4"	Men's 200m Freestyle	1:47.6
				Men's 400m Freestyle	3:54.2
				Men's 200m Backstroke	2:02.3
				Men's 100m Butterfly	56.7
				Men's 200m Individual Medley	1:58.7
				Men's 400m Individual Medley	4:14.3
GOU	GH Maddy	8 JUN 1999	-	Women's 200m Freestyle	2:01.3
				Women's 400m Freestyle	4:07.9
				Women's 800m Freestyle	8:25.9
TAYL	.OR Laura	10 SEP 1999	-	Women's 100m Freestyle	57.4
				Women's 200m Freestyle	2:00.4
				Women's 400m Freestyle	4:13.6
				Women's 800m Freestyle	8:54.3
				Women's 200m Backstroke	2:19.3
				Women's 50m Butterfly	27.3
				Women's 100m Butterfly	59.3
				Women's 200m Butterfly	2:08.4
AUT - Austria					
DIET	RICH Johannes	5 OCT 1993	-	Men's 50m Breaststroke	29.0
				Men's 100m Breaststroke	1:01.8
				Men's 200m Breaststroke	2:13.1
ENK	NER Johanna	26 MAY 2000	-	Women's 200m Freestyle	
				Women's 400m Freestyle	
				Women's 800m Freestyle	
GIEF	ING Sebastian	12 JAN 2004	-	Men's 200m Freestyle	1:56.3
				Men's 400m Freestyle	4:11.8
				Men's 50m Butterfly	27.4
				Men's 100m Butterfly	58.2
				Men's 200m Butterfly	2:03.2
GRA	BOWSKI Lena	10 SEP 2002	-	Women's 50m Backstroke	29.5
				Women's 100m Backstroke	1:01.8
				Women's 200m Backstroke	2:10.2
GSCI	HWENTNER Xaver	26 AUG 1999	-	Men's 200m Freestyle	
				Men's 50m Butterfly	25.3
				Men's 100m Butterfly	54.6
				Men's 200m Butterfly	1:59.3
GUT	TMANN Elena	31 OCT 2001	-	Women's 50m Breaststroke	32.1

Official Timekeeping by Omega Report Created by OMEGA 9 OCT 17:32

SWM------\_\_32A 1.0

农夫山泉 NONGFU SPRING

Salonpas



speedo

NIENNA HOUSE ANDEL'S





Page 1/22





As of WED 9 OCT 2019

NAT	Date of Birth	Height m / ft in	Event	Entry Time
			Women's 100m Breaststroke	1:09.61
			Women's 200m Breaststroke	2:30.10
	00 MAX 4000	4 00 / 510	Women's 200m Individual Medley	2:21.90
HUFNAGL Claudia	20 MAY 1996	1.60 / 5'3"	Women's 200m Freestyle	2:02.94
			Women's 100m Butterfly	1:00.58 2:10.32
			Women's 200m Butterfly	2:10.32
			Women's 200m Individual Medley Women's 400m Individual Medley	4:47.64
PAMMER Cornelia	9 JUL 2000		Women's 50m Breaststroke	4.47.04
FAMIMENCOMENA	9 JOE 2000	-	Women's 100m Breaststroke	1:09.02
			Women's 200m Breaststroke	2:31.61
REITSHAMMER Bernhard	17 JUN 1994		Men's 50m Freestyle	2.51.01
REFORAMMEN Demilard	17 301 1934	-	Men's 50m Backstroke	25.00
			Men's 100m Backstroke	53.90
			Men's 200m Backstroke	2:00.93
			Men's 50m Breaststroke	27.33
STABER Patrick	2 JUN 1996	_	Men's 200m Backstroke	2:04.43
STABLET T dtilot	200111000		Men's 200m Butterfly	1:58.96
			Men's 200m Individual Medley	4:17.36
STEFFAN Sebastian	1 JAN 1997	1.90 / 6'3"	Men's 50m Freestyle	23.74
STELLAN Sebastian	1 JAN 1997	1.90703	Men's 200m Freestyle	1:52.57
			Men's 200m Preestyle Men's 100m Butterfly	55.45
			Men's 200m Individual Medley	2:03.08
SUBARSKY Sascha	28 FEB 1996	_	Men's 50m Freestyle	25.25
CODATORY Cascila	201 20 1000		Men's 100m Freestyle	20.20
			Men's 200m Freestyle	
			Men's 50m Backstroke	27.19
			Men's 50m Butterfly	24.64
			Men's 100m Butterfly	53.98
TRAMPITSCH Alexander	5 FEB 1999	-	Men's 50m Freestyle	23.19
	0.122.000		Men's 100m Freestyle	49.89
			Men's 200m Freestyle	1:49.15
			Men's 50m Butterfly	24.55
			Men's 100m Butterfly	55.97
BLR - Belarus				
KARAKOUSKAYA Nastassia	1 AUG 1996	-	Women's 50m Freestyle	25.24
			Women's 50m Butterfly	27.19
PEKARSKI Grigori	8 JAN 1998	-	Men's 50m Freestyle	23.47
			Men's 100m Freestyle	51.19
			Men's 50m Butterfly	23.47
STASELOVICH Viktar	28 MAY 1994	1.88 / 6'2"	Men's 50m Freestyle	23.21
			Men's 100m Freestyle	51.30
			Men's 50m Backstroke	25.08
			Men's 100m Backstroke	55.36
TSMYH Mikita	15 APR 1997	1.89 / 6'2"	Men's 50m Backstroke	24.66
			Men's 100m Backstroke	53.81
			Men's 200m Backstroke	2:00.19
BRA - Brazil			Managela Fore Data (	
de LUCCAS Natalia	13 SEP 1996	-	Women's 50m Backstroke	
			Women's 100m Backstroke	

Official Timekeeping by Omega

Report Created by OMEGA 9 OCT 17:32

SWM------\_\_32A 1.0

农夫山泉 NONGFU SPRING







VIENNA HOUSE ANDEL'S





**be Berlin** Sports Metropolis





As of WED 9 OCT 2019

NAT		Date of Birth	Height m / ft in	Event	Entry Time
				Women's 200m Backstroke	
CAN -	Canada				
	ACKMAN Aly	6 FEB 1993	1.65 / 5'5"	Women's 100m Freestyle	55.16
				Women's 200m Freestyle	1:58.85
				Women's 400m Freestyle	4:11.08
	HENDERSON Hanna	25 JAN 2002	-	Women's 50m Freestyle	25.33
				Women's 100m Freestyle	55.47
				Women's 50m Backstroke	29.05
				Women's 100m Backstroke	1:01.20
				Women's 50m Butterfly	27.35
				Women's 100m Butterfly	59.06
	LIENDO EDWARDS Joshua	20 AUG 2002	-	Men's 50m Freestyle	22.69
				Men's 100m Freestyle	49.17
				Men's 100m Backstroke	
				Men's 50m Butterfly	24.17
				Men's 100m Butterfly	52.34
				Men's 200m Butterfly	2:02.53
	RUCK Taylor	28 MAY 2000	1.79 / 5'10"	Women's 50m Freestyle	24.47
				Women's 100m Freestyle	52.72
				Women's 200m Freestyle	1:54.44
				Women's 50m Backstroke	28.42
				Women's 100m Backstroke	58.55
				Women's 200m Backstroke	2:06.41
CHN -	People's Republic of China				
	FEI Liwei	12 MAR 2003	-	Men's 50m Freestyle	
				Men's 200m Freestyle	1:52.49
				Men's 400m Freestyle	3:53.37
	TANG Qianting	14 MAR 2004	-	Women's 50m Freestyle	
	5			Women's 50m Breaststroke	31.46
				Women's 100m Breaststroke	1:08.66
	ZHANG Ruixuan	11 MAR 1999	-	Men's 50m Breaststroke	28.08
				Men's 100m Breaststroke	1:00.46
				Men's 200m Breaststroke	2:09.86
	ZHANG Wenwen	19 MAY 2005	-	Women's 50m Backstroke	28.27
				Women's 100m Backstroke	1:01.65
				Women's 200m Backstroke	2:11.79
CLB - 0	Club				
CLB-V	BATHGE Ilka	21 DEC 1996	_	Women's 50m Breaststroke	35.24
	BECKMANN Carla	21 FEB 1984	-	Women's 200m Breaststroke	2:26.34
	BEHNKE Kevin Jan	21 JUL 2001		Men's 100m Freestyle	51.27
		21 302 2001	-	Men's 200m Freestyle	1:58.28
				Men's 200m Freestyle	3:58.21
	BLUDAU Urs	30 JUL 1998	_	Men's 50m Breaststroke	28.37
	BOTT Justin	30 JUN 1998	-	Men's 200m Breaststroke	2:20.24
	BRAUNSCHWEIG Ole	15 NOV 1997	-	Men's 50m Backstroke	25.06
		131101 1331	-	Men's 100m Backstroke	54.79
				Men's 200m Backstroke	2:00.42
	DARGINIDIS Christos	14 APR 2004	-	Men's 50m Breaststroke	2.00.42
		14 AF IX 2004	-	Men's 100m Breaststroke	1:11.20
	DIENER Christian	3 JUN 1993	-	Men's 200m Backstroke	1:57.30
		3 JUN 1993	-	WICH S ZUUTH DAUKSLIUKE	1.57.30

SWM------\_\_32A 1.0

农夫山泉 NONGFU SPRING

Salonpas



Report Created by OMEGA 9 OCT 17:32



SE G











As of WED 9 OCT 2019

NAT	Date of Birth	Height m / ft in	Event	Entry Time
DIENER Eileen	15 JUL 1995	-	Women's 100m Backstroke	1:04.16
			Women's 200m Backstroke	2:18.41
FRANCK Marie	1 SEP 2000	-	Women's 50m Freestyle	27.55
			Women's 50m Backstroke	31.74
			Women's 100m Backstroke	1:08.25
GLANIA Jan-Philip	8 NOV 1988	-	Men's 50m Backstroke	25.70
			Men's 100m Backstroke	54.24
GRAU Nadine	6 MAR 2000	-	Women's 50m Freestyle	27.48
			Women's 50m Butterfly	28.03
HAHN Saskia	31 OCT 1996	-	Women's 200m Butterfly	2:19.18
HIRAI Yasunari	2 APR 1990	-	Men's 400m Freestyle	3:57.34
IMOUDU Melvin	27 JAN 1999	-	Men's 50m Breaststroke	27.40
			Men's 100m Breaststroke	1:02.20
INGENERF Carlotta	10 JAN 2006	-	Women's 200m Breaststroke	2:39.23
KIENAPFEL Laura	12 SEP 2002	-	Women's 50m Breaststroke	33.12
			Women's 100m Breaststroke	1:12.16
KLEIN Chiara	24 JUN 2004	-	Women's 100m Freestyle	56.21
			Women's 200m Freestyle	2:02.13
KLEINEBEKEL Pia	2 MAR 2002	-	Women's 100m Freestyle	1:01.10
KLENZ Ramon	2 AUG 1998	-	Men's 50m Butterfly	24.22
			Men's 100m Butterfly	52.59
			Men's 200m Butterfly	1:55.76
			Men's 400m Individual Medley	4:18.68
KUHN Florian	5 JAN 2003	-	Men's 50m Butterfly	26.65
			Men's 200m Butterfly	2:10.03
KULLMANN Leonie	26 AUG 1999	-	Women's 100m Freestyle	57.14
			Women's 200m Freestyle	1:59.83
	40.1101/0004		Women's 400m Freestyle	4:13.43
KUNATH Alexander	10 NOV 2001	-	Men's 50m Freestyle	24.43
	40 1407 4004		Men's 100m Freestyle	53.71
LAEMMLER Nadine	19 MAY 1994	-	Women's 50m Backstroke	28.50
			Women's 100m Backstroke	1:01.10
	0.050 1090		Women's 200m Backstroke	2:10.97
LAHL Jenny	9 DEC 1989	-	Women's 50m Freestyle	26.22
			Women's 100m Freestyle Women's 50m Backstroke	57.56 29.24
			Women's 100m Backstroke	1:02.63
LAMMERT Kirill	27 DEC 2003			24.94
	27 DEC 2003	-	Men's 50m Freestyle Men's 100m Freestyle	53.38
			Men's 50m Backstroke	28.33
			Men's 50m Backstoke	28.33
			Men's 100m Butterfly	55.05
LITKE Alexander	9 FEB 1998	_	Men's 50m Freestyle	23.33
	31ED 1990	-	Men's 100m Freestyle	51.34
			Men's 50m Backstroke	26.82
			Men's 50m Butterfly	25.48
LOTZ Gabriel	24 JUN 1996		Men's 50m Freestyle	23.48
	24 3011 1990		Men's 100m Freestyle	53.21
			Men's 50m Breaststroke	31.25
LUNGEN Gerrit	13 MAY 2003	-	Men's 200m Breaststroke	2:27.02
Longen com	10 100 2000		Men's 200m Individual Medley	2:13.28

Official Timekeeping by Omega

SWM------\_\_32A 1.0

-----\_32A 1.0

农夫山泉 NONGFU SPRING Report Created by OMEGA 9 OCT 17:32







VIENNA HOUSE ANDEL'S





Page 4/22





As of WED 9 OCT 2019

NAT	Date of Birth	Height m / ft in	Event	Entry Time
			Men's 400m Individual Medley	4:49.93
LUNGEN Janne	13 MAY 2003	_	Men's 200m Freestyle	2:00.35
	10 10/17 2000		Men's 400m Freestyle	4:15.53
			Men's 200m Backstroke	2:15.66
			Men's 50m Butterfly	26.58
MARTENS Lukas	27 DEC 2001	-	Men's 200m Freestyle	1:48.98
	21 820 2001		Men's 1500m Freestyle	15:35.34
			Men's 100m Backstroke	55.67
			Men's 200m Backstroke	1:59.92
MATZERATH Lucas	3 MAY 2000	-	Men's 50m Breaststroke	28.03
			Men's 100m Breaststroke	1:01.08
			Men's 200m Breaststroke	2:15.77
MINUTH Fynn	26 NOV 1997	-	Men's 200m Freestyle	1:49.21
			Men's 400m Freestyle	3:55.29
			Men's 200m Butterfly	1:57.70
MUFFELS Rob	8 DEC 1994	-	Men's 1500m Freestyle	15:32.89
MUHLLEITNER Henning	15 JUL 1997	-	Men's 200m Freestyle	1:50.12
Ũ			Men's 1500m Freestyle	15:35.06
OEVERMANN Thorben	20 MAY 1997	-	Men's 50m Freestyle	24.60
PALM Yannick	16 MAR 2003	-	Men's 50m Breaststroke	30.97
			Men's 100m Breaststroke	1:06.83
			Men's 200m Breaststroke	2:25.11
PASIEKA David	11 NOV 2003	-	Men's 100m Freestyle	1:01.96
			Men's 100m Backstroke	1:09.04
PIERRE-LOUIS Sebastian	11 JUL 2000	-	Men's 50m Freestyle	23.40
			Men's 100m Freestyle	50.86
			Men's 50m Butterfly	26.20
			Men's 100m Butterfly	57.91
PINNEKER Daniel	24 JAN 1999	-	Men's 200m Freestyle	1:54.34
			Men's 100m Butterfly	53.69
			Men's 200m Butterfly	1:58.70
RAZETO Luisa Marie	20 DEC 1992	-	Women's 100m Freestyle	1:00.58
			Women's 50m Butterfly	27.75
RAZETO Stefano	8 MAR 1986	-	Men's 50m Backstroke	26.17
			Men's 50m Butterfly	24.21
ROAS Johanna	2 SEP 1993	-	Women's 50m Freestyle	25.86
			Women's 100m Freestyle	55.43
			Women's 200m Freestyle	2:04.07
			Women's 50m Backstroke	28.40
SCHINDLER Jette Helene	17 SEP 2006	-	Women's 100m Breaststroke	1:24.30
			Women's 400m Individual Medley	5:56.14
SCHMIDTKE Aliena	20 NOV 1992	-	Women's 50m Freestyle	26.10
			Women's 50m Butterfly	25.77
			Women's 100m Butterfly	58.89
SCHNELL Sonke	21 OCT 2007	-	Men's 400m Freestyle	4:56.91
SCHWINGENSCHLOGL Fabian	15 AUG 1991	-	Men's 50m Breaststroke	27.29
			Men's 100m Breaststroke	1:00.11
STEINHAGEN Erik	11 OCT 1989	-	Men's 50m Breaststroke	28.66
			Men's 100m Breaststroke	1:04.17
TAUBE Karolin	2 DEC 1991	-	Women's 50m Backstroke	31.33
			Women's 100m Backstroke	1:06.99

Official Timekeeping by Omega

SWM------\_\_32A 1.0

农夫山泉 NONGFU SPRING





Report Created by OMEGA 9 OCT 17:32



ANDEL'S









As of WED 9 OCT 2019

NAT	Date of Birth	Height m / ft in	Event	Entry Time
			Women's 200m Backstroke	2:26.89
TEKIDIS Vasileios	3 JUL 2000	-	Men's 1500m Freestyle	16:27.90
TISCHBIER Jan	11 MAY 1996	-	Men's 50m Backstroke	29.13
Hooriblertoan			Men's 50m Butterfly	27.39
TITZE Julia	12 AUG 2001	-	Women's 50m Breaststroke	33.18
	12 400 2001		Women's 200m Individual Medley	2:19.24
			Women's 200m Individual Medley	4:58.87
WEIDNER Franziska	8 MAY 1996	-	Women's 50m Freestyle	26.31
WEIDNERTTUIZISKa	0 10/11 1000		Women's 100m Freestyle	55.49
			Women's 200m Freestyle	2:02.96
			Women's 200m Preestyle	1:11.35
WIESNER Andreas	30 JUL 1994		Men's 100m Backstroke	55.53
WIESINER Andreas	50 JOE 1994	-		
			Men's 200m Backstroke	1:59.77
			Men's 200m Individual Medley	2:04.72
WROBEL Olivia	8 FEB 1998	-	Women's 50m Butterfly	27.13
	04 1414 0004		Women's 100m Butterfly	1:02.19
ZACHENHUBER Amelie	21 MAY 2004	-	Women's 50m Freestyle	25.18
			Women's 50m Backstroke	28.76
			Women's 50m Butterfly	27.00
ZIEMANN Max	18 JUN 1994	-	Men's 50m Breaststroke	27.88
			Men's 100m Breaststroke	1:01.76
			Men's 50m Butterfly	25.26
ZOBEL Marius	18 NOV 1999	-	Men's 50m Freestyle	23.75
			Men's 100m Freestyle	50.73
			Men's 200m Freestyle	1:49.02
			Men's 400m Freestyle	4:01.92
CZE - Czech Republic				
CHELBERG Robert	17 AUG 1999	-	Men's 50m Freestyle	24.76
			Men's 100m Freestyle	54.05
			Men's 50m Butterfly	27.93
ELHENICKA Martina	10 OCT 1993	1.74 / 5'9"	Women's 50m Freestyle	27.57
			Women's 100m Freestyle	1:00.81
			Women's 400m Freestyle	4:20.13
			Women's 800m Freestyle	8:54.29
			Women's 400m Individual Medley	5:12.52
FRANTA Tomas	18 APR 1998	1.87 / 6'2"	Men's 50m Backstroke	25.42
			Men's 100m Backstroke	54.16
			Men's 200m Backstroke	2:00.22
GEMOV Ondrej	12 JUN 1999	-	Men's 200m Freestyle	1:56.79
			Men's 400m Freestyle	3:58.62
			Men's 50m Butterfly	25.49
			Men's 100m Butterfly	55.44
			Men's 200m Butterfly	1:58.53
HORSKA Kristyna	30 SEP 1997	1.68 / 5'6"	Women's 50m Freestyle	28.16
	30 3EF 1997	1.00/00	Women's 100m Breaststroke	1:10.88
			Women's 200m Breaststroke	2:31.17
			Women's 200m Individual Medley	2:15.22
			,	
JANECEK Pavel	7 APR 1994	1.95 / 6'5"	Women's 400m Individual Medley Men's 200m Freestyle	4:48.98
JAINEGEN FAVEI	/ APK 1994	1.95/05	5	1:52.15 4:09.01
			Men's 400m Freestyle	
			Men's 200m Butterfly	1:59.60

Official Timekeeping by Omega Report Created by OMEGA 9 OCT 17:32

SWM------\_\_32A 1.0

农夫山泉 NONGFU SPRING







VIENNA HOUSE









As of WED 9 OCT 2019

AT	Date of Birth	Height m / ft in	Event	Entry Tir
			Men's 200m Individual Medley	2:03
JEZBERA Filip	27 SEP 2002	-	Men's 50m Backstroke	28
			Men's 100m Backstroke	59
			Men's 200m Backstroke	2:08
LAHODA Jakub	10 MAR 2000	-	Men's 50m Freestyle	26
			Men's 200m Freestyle	1:54
			Men's 400m Freestyle	4:14
			Men's 200m Individual Medley	2:02
			Men's 400m Individual Medley	4:27
LUDVIK David	5 AUG 2002	-	Men's 50m Backstroke	27
			Men's 100m Backstroke	58
			Men's 200m Backstroke	2:04
			Men's 400m Individual Medley	4:37
LUDVIK Tomas	31 AUG 1999	1.81 / 5'11"	Men's 100m Freestyle	54
			Men's 200m Freestyle	1:54
			Men's 100m Backstroke	57
			Men's 200m Backstroke	2:00
			Men's 200m Individual Medley	2:09
MATOSKOVA Katerina	8 JAN 2001	-	Women's 100m Freestyle	1:00
			Women's 400m Freestyle	4:33
			Women's 50m Backstroke	3
			Women's 100m Backstroke	1:0
			Women's 200m Backstroke	2:20
			Women's 50m Butterfly	29
SEEMANOVA Barbora	1 APR 2000	1.70 / 5'7"	Women's 50m Freestyle	2
			Women's 100m Freestyle	54
			Women's 200m Freestyle	1:5
			Women's 400m Freestyle	4:09
SMRCEK Ondrej	21 MAR 2002	-	Men's 200m Freestyle	1:5
-			Men's 400m Freestyle	4:10
			Men's 50m Butterfly	20
			Men's 100m Butterfly	57
			Men's 200m Butterfly	2:00
STEMBERK Jakub	12 OCT 2001	-	Men's 200m Freestyle	1:50
			Men's 400m Freestyle	3:50
			Men's 200m Individual Medley	2:03
SVECENA Lucie	21 AUG 1997	1.75 / 5'9"	Women's 50m Butterfly	20
			Women's 100m Butterfly	59
			Women's 200m Butterfly	2:14
N - Denmark				
BECKMANN Emilie	4 FEB 1997	_	Women's 50m Freestyle	20
22010011012000			Women's 50m Butterfly	25
			Women's 100m Butterfly	58
BJERG Tobias	21 APR 1998	-	Men's 50m Breaststroke	27
			Men's 100m Breaststroke	59
			Men's 50m Butterfly	24
KROYER Marcus	3 JAN 1997	-	Men's 100m Freestyle	50
			Men's 200m Freestyle	1:49
MIKKELSEN Amalie	15 MAY 1997	-	Women's 50m Butterfly	26
			Women's 100m Butterfly	59
RYSGAARD Mathias Zander	12 JUL 1998	-	Men's 100m Freestyle	49
	12 002 1990			

SWM-----\_\_32A 1.0

农夫山泉 NONGFU SPRING

Salonpas



Report Created by OMEGA 9 OCT 17:32



ANDEL'S





Page 7/22







As of WED 9 OCT 2019

NAT	Date of Birth	Height m / ft in	Event	Entry Time
			Men's 200m Freestyle	1:49.61
SCHRODER Matilde	23 MAR 1996	-	Women's 50m Breaststroke Women's 100m Breaststroke	31.23 1:08.38
			Women's Toom Dreastsuoke	1.00.30
ESP - Spain	10 NOV (1000	1 70 / 517"	Wemen's 200m Freestyle	0.00.93
BELMONTE Mireia	10 NOV 1990	1.70 / 5'7"	Women's 200m Freestyle Women's 400m Freestyle	2:00.83 4:06.81
			Women's 800m Freestyle	8:24.28
			Women's 100m Backstroke	1:11.81
			Women's 200m Backstroke	2:25.11
			Women's 200m Butterfly	2:20:11
			Women's 200m Individual Medley	2:10:03
			Women's 200m Individual Medley	4:34.47
CHACON MATEOS F.J.	25 MAR 1999	_	Men's 200m Freestyle	1:50.66
CHACON MATEOUT.S.	23 MAR 1999		Men's 100m Breaststroke	1.50.00
			Men's 50m Butterfly	25.65
			Men's 100m Butterfly	54.41
			Men's 200m Butterfly	1:58.10
			Men's 200m Individual Medley	1.00.10
de CELIS MONTALBAN	18 JAN 2000	_	Men's 50m Freestyle	23.28
	10 0/11 2000		Men's 100m Freestyle	50.13
			Men's 200m Freestyle	1:50.54
			Men's 400m Freestyle	3:56.09
ESCRITS Albert	22 SEP 1998	1.82 / 6'0"	Men's 200m Freestyle	1:56.75
Looking Albert	22 021 1000	1.02 / 0 0	Men's 400m Freestyle	3:56.06
			Men's 1500m Freestyle	15:10.78
GARCIA URZAINQUI Marina	6 JUN 1994	1.66 / 5'5"	Women's 50m Freestyle	26.99
		1.00700	Women's 50m Breaststroke	31.72
			Women's 100m Breaststroke	1:07.55
			Women's 200m Breaststroke	2:23.36
			Women's 200m Individual Medley	2:18.83
PEREZ BLANCO Jimena	22 AUG 1997	1.69 / 5'7"	Women's 200m Freestyle	2:06.05
			Women's 400m Freestyle	4:14.44
			Women's 800m Freestyle	8:32.38
			Women's 100m Backstroke	1:11.76
			Women's 200m Backstroke	2:23.99
			Women's 200m Butterfly	2:16.30
			Women's 200m Individual Medley	2:20.36
			Women's 400m Individual Medley	4:42.32
PONS Joanllu	9 DEC 1996	1.70 / 5'7"	Men's 400m Freestyle	3:58.58
			Men's 100m Butterfly	56.47
			Men's 200m Butterfly	1:58.28
			Men's 400m Individual Medley	4:13.30
PUJADAS Julia	15 OCT 2001	-	Women's 50m Freestyle	26.74
			Women's 200m Freestyle	2:01.06
			Women's 100m Butterfly	1:02.60
			Women's 200m Butterfly	2:11.72
			Women's 200m Individual Medley	2:18.19
SEGURA Juan	18 AUG 1994	-	Men's 50m Freestyle	22.64
			Men's 100m Freestyle	50.12
			Men's 50m Backstroke	25.03
			Men's 100m Backstroke	54.52

Official Timekeeping by Omega

SWM-------\_32A 1.0

农夫山泉 NONGFU SPRING

Salonpas.





VIENNA HOUSE ANDEL'S





Page 8/22





As of WED 9 OCT 2019

NAT		Date of Birth	Height m / ft in	Event	Entry Time
VALL	MONTERO Jessica	22 NOV 1988	1.64 / 5'5"	Women's 50m Breaststroke	30.89
				Women's 100m Breaststroke	1:06.58
				Women's 200m Breaststroke	2:23.02
				Women's 50m Butterfly	29.94
				Women's 100m Butterfly	1:03.03
				Women's 200m Butterfly	2:14.49
ZAMC	DRANO SANZ Africa	11 JAN 1998	1.69 / 5'7"	Women's 400m Freestyle	4:13.63
				Women's 100m Backstroke	1:01.61
				Women's 200m Backstroke	2:09.60
				Women's 50m Butterfly	28.16
				Women's 200m Individual Medley	2:14.44
EST - Estonia	<b>a</b> IET Diana	21 AUG 2002		Women's 50m Freestyle	
KOKI		21 A0G 2002	-	Women's 50m Backstroke	
				Women's 50m Backstoke Women's 50m Butterfly	
				Women's 100m Butterfly	
				Women's 200m Individual Medley	
ORAN	/ Patrick	28 FEB 2004		Men's 50m Freestyle	
01010		201 20 2004		Men's 200m Freestyle	
				Men's 50m Breaststroke	
				Men's 50m Butterfly	
			Men's 100m Butterfly		
TAMMIS Tristan	12 MAR 2004	-	Men's 50m Freestyle		
			Men's 50m Backstroke		
				Men's 100m Backstroke	
				Men's 200m Backstroke	
				Men's 50m Butterfly	
TSOP	P Tristan	17 JUN 2004	-	Men's 50m Backstroke	
				Men's 100m Backstroke	
				Men's 200m Backstroke	
AR - Faroe I					
JOEN	SEN Signhild	14 NOV 2000	-	Women's 50m Backstroke	29.54
				Women's 100m Backstroke	1:03.01
				Women's 200m Backstroke	2:15.84
RA - France AUBR	e RY David	8 NOV 1996	1.74 / 5'9"	Men's 200m Freestyle	1:53.64
7.0001			1.1 17 00	Men's 400m Freestyle	3:47.06
				Men's 1500m Freestyle	14:44.72
GROI	JSSET Maxime	24 APR 1999	-	Men's 50m Freestyle	21.86
on or		2174101000		Men's 100m Freestyle	49.09
				Men's 200m Freestyle	1:53.45
JOLY	Damien	4 JUN 1992	1.88 / 6'2"	Men's 200m Freestyle	1:54.96
				Men's 400m Freestyle	3:51.99
				Men's 1500m Freestyle	14:53.52
MIGN	ON Clement	21 JAN 1993	1.88 / 6'2"	Men's 50m Freestyle	21.93
				Men's 100m Freestyle	48.20
				Men's 200m Freestyle	
				Men's 50m Breaststroke	27.93
				Men's 100m Breaststroke	1:02.21
MULL	ER Aurelie	7 JUN 1990	1.69 / 5'7"	Women's 400m Freestyle	4:16.87
		Official Timekeepi	ng by Ome	ga	
				-	

农夫山泉 NONGFU SPRING





speedo

VIENNA HOUSE ANDEL'S





be in Berlin Sports Metropolis





As of WED 9 OCT 2019

NAT		Date of Birth	Height m / ft in	Event	Entry Time
				Women's 800m Freestyle	8:43.84
	NDOYE-BROUARD Yohann	29 NOV 2000	-	Men's 50m Backstroke	25.55
				Men's 100m Backstroke	53.80
				Men's 200m Backstroke	2:00.10
	POTHAIN Jordan	14 OCT 1994	1.86 / 6'1"	Men's 100m Freestyle	49.67
				Men's 200m Freestyle	1:47.33
				Men's 400m Freestyle	3:50.59
	RIHOUX Charles	7 MAR 1998	1.90 / 6'3"	Men's 50m Freestyle	23.66
				Men's 100m Freestyle	50.20
				Men's 200m Freestyle	1:57.10
				Men's 100m Butterfly	54.80
	SALCZER Ladislas	20 DEC 2000	-	Men's 50m Backstroke	25.49
				Men's 100m Backstroke	55.31
				Men's 200m Backstroke	2:00.88
GER -	Germany				
	ELENDT Anna	4 SEP 2001	-	Women's 50m Breaststroke	30.93
				Women's 100m Breaststroke	1:08.06
	KOHLER Angelina	12 NOV 2000	-	Women's 50m Butterfly	26.53
	C C			Women's 100m Butterfly	57.85
	WELLBROCK Florian	19 AUG 1997	1.91 / 6'3"	Men's 200m Freestyle	1:49.18
				Men's 400m Freestyle	3:45.59
				Men's 1500m Freestyle	14:36.15
				Men's 200m Butterfly	
HUN.	Hungary				
non	BICZO Bence	19 JAN 1993	1.82 / 6'0"	Men's 200m Freestyle	1:50.95
			1.02 / 0 0	Men's 400m Freestyle	4:02.54
				Men's 50m Butterfly	25.57
				Men's 100m Butterfly	54.22
				Men's 200m Butterfly	1:55.86
	BUJDOSO Zsombor	3 JUL 2004	-	Men's 50m Freestyle	
				Men's 100m Freestyle	
				Men's 200m Freestyle	
				Men's 400m Freestyle	
				Men's 1500m Freestyle	
				Men's 50m Backstroke	
				Men's 100m Backstroke	
				Men's 200m Backstroke	
				Men's 50m Breaststroke	
				Men's 100m Breaststroke	
				Men's 200m Breaststroke	
				Men's 50m Butterfly	
				Men's 100m Butterfly	
				Men's 200m Butterfly	
				Men's 200m Individual Medley	
				Men's 400m Individual Medley	
	FOLDHAZI David	6 JAN 1995	1.87 / 6'2"	Men's 50m Freestyle	
				Men's 100m Freestyle	
				Maula 000m Enanchila	
				Men's 200m Freestyle	
				Men's 200m Freestyle Men's 400m Freestyle Men's 50m Backstroke	

Official Timekeeping by Omega



农夫山泉 NONGFU SPRING

Salonpas.





VIENNA HOUSE ANDEL'S











As of WED 9 OCT 2019

NAT	Date of Birth	Height m / ft in	Event	Entry Time
			Men's 200m Backstroke	
			Men's 100m Breaststroke	
HOSSZU Katinka	3 MAY 1989	1.72 / 5'8"	Women's 100m Freestyle	55.75
	0 100 1000	1.72700	Women's 200m Freestyle	1:57.18
			Women's 400m Freestyle	4:05.16
			Women's 800m Freestyle	8:34.58
			Women's 50m Backstroke	28.37
			Women's 100m Backstroke	59.48
			Women's 200m Backstroke	2:06.94
			Women's 100m Breaststroke	1:09.33
			Women's 200m Breaststroke	2:30.16
			Women's 50m Butterfly	27.11
			Women's 100m Butterfly	57.80
			Women's 200m Butterfly	2:06.62
			Women's 200m Individual Medley	2:07.02
			Women's 400m Individual Medley	4:30.39
JAKABOS Zsuzsanna	3 APR 1989	1.82 / 6'0"	Women's 50m Freestyle	25.92
			Women's 200m Freestyle	1:58.40
			Women's 400m Freestyle	4:14.70
			Women's 800m Freestyle	8:50.81
			Women's 200m Backstroke	2:14.12
			Women's 100m Butterfly	58.39
			Women's 200m Butterfly	2:07.48
			Women's 200m Individual Medley	2:12.75
			Women's 400m Individual Medley	4:38.48
LOBANOVSKIJ Maxim	18 JAN 1996	2.04 / 6'8"	Men's 50m Freestyle	21.79
			Men's 100m Freestyle	49.81
			Men's 50m Butterfly	24.57
MILAK Kristof	20 FEB 2000	1.80 / 5'11"	Men's 50m Freestyle	23.87
			Men's 200m Freestyle	1:46.90
			Men's 400m Freestyle	3:48.08
			Men's 50m Backstroke	25.99
			Men's 50m Butterfly	23.63
			Men's 200m Butterfly	1:50.73
NEMETH Nandor	19 NOV 1999	-	Men's 50m Freestyle	22.18
			Men's 100m Freestyle	48.10
			Men's 200m Freestyle	1:47.80
			Men's 400m Freestyle	
			Men's 50m Backstroke	
			Men's 100m Backstroke	
			Men's 50m Butterfly	24.23
SZABO Szebasztian	11 MAR 1996	-	Men's 50m Freestyle	22.37
			Men's 100m Freestyle	48.45
			Men's 50m Backstroke	
			Men's 50m Butterfly	22.90
			Men's 100m Butterfly	51.28
SZILAGYI Liliana	19 NOV 1996	1.72 / 5'8"	Women's 50m Freestyle	28.60
			Women's 100m Freestyle	59.04
			Women's 200m Freestyle	2:05.70
			Women's 50m Butterfly	27.09
			Women's 100m Butterfly	58.53

Official Timekeeping by Omega

SWM-------\_32A 1.0

农夫山泉 NONGFU SPRING

Salonpas.





VIENNA HOUSE ANDEL'S





Page 11/22







As of WED 9 OCT 2019

NAT	Date of Birth	Height m / ft in	Event	Entry Time
			Waman'a 200m Duttarfly	0.07.67
VERRASZTO David	22 AUG 1988	1.81 / 5'11"	Women's 200m Butterfly Men's 200m Freestyle	2:07.67 1:53.53
VERRASZTO David	22 AUG 1988	1.01/511		
			Men's 400m Freestyle Men's 200m Backstroke	3:55.60 2:02.87
			Men's 200m Breaststroke	2:02.87
			Men's 200m Breaststroke Men's 200m Butterfly	1:58.70
			Men's 200m Individual Medley	1:59.65
			Men's 200m Individual Medley	4:10.65
VERRASZTO Evelin	17 JUL 1989	1.74 / 5'9"	Women's 50m Freestyle	26.25
	11 002 1000	1.1 1 00	Women's 100m Freestyle	55.76
			Women's 200m Freestyle	2:00.26
			Women's 50m Butterfly	27.29
			Women's 100m Butterfly	59.94
			Women's 200m Butterfly	2:14.04
			Women's 200m Individual Medley	2:15.04
ITA - Italy				
BURDISSO Federico	20 SEP 2001	-	Men's 200m Freestyle	1:48.95
			Men's 100m Butterfly	51.83
			Men's 200m Butterfly	1:54.39
CUSINATO Ilaria	5 OCT 1999	1.80 / 5'11"	Women's 50m Freestyle	29.98
			Women's 100m Freestyle	1:01.49
			Women's 200m Freestyle	2:01.49
			Women's 400m Freestyle	4:16.10
			Women's 800m Freestyle	
			Women's 50m Backstroke	
			Women's 100m Backstroke	
			Women's 200m Backstroke	2:13.60
			Women's 50m Breaststroke	
			Women's 100m Breaststroke	
			Women's 200m Breaststroke	2:31.63
			Women's 50m Butterfly	28.22
			Women's 100m Butterfly	1:01.25
			Women's 200m Butterfly	2:08.84
			Women's 200m Individual Medley	2:10.25
			Women's 400m Individual Medley	4:34.65
JPN - Japan				
HINOMOTO Yuya	14 FEB 1997	-	Men's 50m Breaststroke	27.77
			Men's 100m Breaststroke	59.72
IKARI Yuki	21 AUG 2000	-	Men's 200m Freestyle	1:49.98
			Men's 400m Freestyle	
			Men's 100m Backstroke	
			Men's 100m Butterfly	57.15
			Men's 200m Butterfly	0.00.40
			Men's 200m Individual Medley	2:00.13
	04 1411 4000	4 70 / 5140"	Men's 400m Individual Medley	4:12.54
IRIE Ryosuke	24 JAN 1990	1.78 / 5'10"	Men's 50m Backstroke	24.88
			Men's 100m Backstroke	52.53
			Men's 200m Backstroke	1:55.11
	40.007.4004		Men's 200m Individual Medley	00.04
KOHINATA Kazuki	12 OCT 1994	-	Men's 50m Breaststroke	28.04

Official Timekeeping by Omega

SWM-------\_32A 1.0

农夫山泉 NONGFU SPRING

Salonpas.





VIENNA HOUSE ANDEL'S





be in Berlin Sports Metropolis





As of WED 9 OCT 2019

NAT	Date of Birth	Height m / ft in	Event	Entry Time
			Men's 100m Breaststroke	1:00.19
			Men's 200m Breaststroke	2:08.42
MATSUI Kosuke	28 MAR 1994	_	Men's 50m Freestyle	2.00.42
MATSOT ROSURE	20 WAN 1994	-	Men's 100m Freestyle	49.40
			Men's 50m Butterfly	23.98
MATSUMOTO Katsuhiro	28 FEB 1997	_	Men's 100m Freestyle	48.52
	201 20 1007		Men's 200m Freestyle	1:45.22
OMOTO Rika	8 MAY 1997	_	Women's 50m Freestyle	24.97
			Women's 50m Butterfly	26.38
			Women's 200m Individual Medley	2:08.64
TERAMURA Miho	27 SEP 1994	-	Women's 100m Breaststroke	1:06.77
			Women's 100m Butterfly	
			Women's 200m Individual Medley	2:09.86
WATANABE Hayato	12 JUL 1993	-	Men's 50m Breaststroke	27.58
······			Men's 100m Breaststroke	1:00.04
			Men's 200m Breaststroke	2:10.41
WATANABE Ippei	18 MAR 1997	1.92 / 6'4"	Men's 100m Breaststroke	59.58
			Men's 200m Breaststroke	2:06.73
KGZ - Kyrgyzstan		4.00 / 014		00.40
PETRASHOV Denis	1 FEB 2000	1.86 / 6'1"	Men's 50m Breaststroke	28.43
			Men's 100m Breaststroke	1:00.94
			Men's 200m Breaststroke	2:11.65
LAT - Latvia				
MALUKA leva	9 APR 2003	-	Women's 100m Freestyle	55.57
			Women's 200m Freestyle	2:02.38
			Women's 400m Freestyle	4:24.64
NIKITINA Gabriela	2 JUN 1994	1.79 / 5'10"	Women's 50m Freestyle	25.58
			Women's 100m Freestyle	57.32
			Women's 50m Butterfly	27.48
LTU - Lithuania				
MARGEVICIUS Deividas	26 APR 1995	-	Men's 50m Butterfly	23.99
			Men's 100m Butterfly	52.55
			Men's 200m Butterfly	2:00.89
RAPSYS Danas	21 MAY 1995	1.91 / 6'3"	Men's 200m Freestyle	1:44.38
			Men's 400m Freestyle	3:43.36
			Men's 1500m Freestyle	
			Men's 200m Individual Medley	1:59.14
SIDLAUSKAS Andrius	6 APR 1997	1.86 / 6'1"	Men's 50m Breaststroke	27.77
			Men's 100m Breaststroke	59.62
			Men's 200m Breaststroke	2:09.71
			Men's 200m Individual Medley	2:01.95
LUX - Luxembourg				
HENX Julien	20 JUN 1995	1.82 / 6'0"	Men's 50m Freestyle	22.71
	20 JUN 1995	1.02/00	Men's 50m Butterfly	22.71
			Mon 9 John Butterny	23.91
MRI - Mauritius				
CHUNG YEE Jonathan	10 AUG 1998	-	Men's 100m Breaststroke	1:06.58
			Men's 200m Breaststroke	2:21.81

#### **NED** - Netherlands

Official Timekeeping by Omega

SWM-----\_32A 1.0

农夫山泉 NONGFU SPRING

Salonpas





VIENNA HOUSE ANDEL'S





be in Berlin Sports Metropolis





As of WED 9 OCT 2019

NAT	Date of Birth	Height m / ft in	Event	Entry Time
KAMMINGA Arno	22 OCT 1995	-	Men's 50m Breaststroke	27.36
			Men's 100m Breaststroke	59.39
			Men's 200m Breaststroke	2:08.48
KROMOWIDJOJO Ranomi	20 AUG 1990	1.79 / 5'10"	Women's 50m Freestyle	24.21
			Women's 100m Freestyle	53.29
			Women's 50m Backstroke	28.25
			Women's 50m Butterfly	25.35
PUTS Jesse	1 AUG 1994	1.88 / 6'2"	Men's 50m Freestyle	21.91
			Men's 100m Freestyle	49.05
			Men's 50m Backstroke	25.45
			Men's 50m Butterfly	23.62
SCHOUTEN Tes	31 DEC 2000	-	Women's 50m Breaststroke	30.97
			Women's 100m Breaststroke Women's 200m Breaststroke	1:06.96 2:32.20
TOUSSAINT Kira	22 MAY 1994	1.74 / 5'9"		2.32.20
1003SAINT RIA	22 MA F 1994	1.74/59	Women's 50m Freestyle Women's 100m Freestyle	55.12
			Women's 50m Backstroke	27.63
			Women's 100m Backstroke	59.80
				00.00
PAR - Paraguay				
ARRUA Maria	3 MAR 1999	1.64 / 5'5"	Women's 50m Freestyle	
			Women's 50m Backstroke	30.24
			Women's 100m Backstroke	1:05.21
LIQCKIN Baniamin	27 SED 4096	1.95 / 6'5"	Women's 200m Backstroke	2:24.48
HOCKIN Benjamin	27 SEP 1986	1.95/05	Men's 50m Freestyle	23.02 49.33
			Men's 100m Freestyle Men's 50m Butterfly	23.90
			Men's 100m Butterfly	53.43
			mone reem balleniy	00.10
POL - Poland	2 4110 4005		Maria For Francis	
BARTOSIEWICZ Jakub	2 AUG 1995	-	Men's 50m Freestyle	
			Men's 100m Freestyle	
			Men's 50m Butterfly Men's 100m Butterfly	
BUJAK Dominik	27 APR 1999	_	Men's 400m Freestyle	3:57.66
DOJAR DOMINIK	27 ATT 1999	-	Men's 200m Individual Medley	2:02.81
			Men's 200m Individual Medley	4:19.42
HALLMANN Weronika	20 JUL 2000	_	Women's 50m Breaststroke	31.49
	20 002 2000		Women's 100m Breaststroke	1:08.75
			Women's 200m Breaststroke	2:29.59
KACZOROWSKI Jakub	18 MAY 1997	-	Men's 50m Freestyle	
			Men's 100m Freestyle	
			Men's 200m Freestyle	
			Men's 400m Freestyle	
KLIMEK Marta	24 JAN 2003	-	Women's 50m Freestyle	26.98
			Women's 100m Freestyle	57.02
			Women's 200m Freestyle	2:00.31
			Women's 400m Freestyle	4:28.26
KNOP Aleksandra	9 SEP 2003	-	Women's 100m Freestyle	57.10
			Women's 200m Freestyle	2:01.17
			Women's 400m Freestyle	4:14.46
M YNARCZYK Karol	14 MAR 2000	-	Men's 100m Freestyle	

Official Timekeeping by Omega Report Created by OMEGA 9 OCT 17:32

SWM------\_\_32A 1.0

农夫山泉 NONGFU SPRING

Salonpas



speedo

NIENNA HOUSE ANDEL'S





Page 14/22







As of WED 9 OCT 2019

NAT	Date of Birth	Height m / ft in	Event	Entry Time
			Men's 200m Freestyle	
			Men's 50m Backstroke	
			Men's 100m Backstroke	
			Men's 200m Backstroke	
MAJERSKI Jakub	18 AUG 2000	-	Men's 200m Freestyle	
			Men's 50m Butterfly	24.2
			Men's 100m Butterfly	52.64
			Men's 200m Butterfly	2:00.7
RADZISZEWSKI Krzysztof	29 JAN 2002	-	Men's 50m Freestyle	24.20
			Men's 50m Backstroke	25.6
			Men's 100m Backstroke	57.0
ROGUSKI Bart Omiej	13 MAY 1993	-	Men's 50m Breaststroke	28.43
			Men's 100m Breaststroke	1:02.0
		4.05 / 014	Men's 200m Breaststroke	2:11.32
SKIERKA Jakub	4 OCT 1998	1.85 / 6'1"	Men's 50m Backstroke	26.82
			Men's 100m Backstroke	55.60
	6 JANI 1000	1.89 / 6'2"	Men's 200m Backstroke	1:57.6 50.4
STOKOWSKI Kacper	6 JAN 1999	1.09/02	Men's 100m Freestyle Men's 200m Freestyle	1:49.44
			Men's 50m Backstroke	25.2
			Men's 100m Backstroke	55.0
			Men's 100m Backstroke	55.00
WAGROWSKI Marcel	19 DEC 1999	_	Men's 100m Butterfly	59.73
	13 DEC 1333	-	Men's 200m Individual Medley	2:00.7
			Men's 400m Individual Medley	4:24.6
WOJDAK Wojciech	13 MAR 1996	1.92 / 6'4"	Men's 200m Freestyle	1:50.5
		1.02 / 0 1	Men's 400m Freestyle	3:47.8
			Men's 1500m Freestyle	14:59.9
POR - Portugal			-	
DURAES Diana	8 JUN 1996	1.73 / 5'8"	Women's 200m Freestyle	2:02.8
			Women's 400m Freestyle	4:12.10
			Women's 800m Freestyle	8:35.5
			Women's 200m Individual Medley	2:21.8
			Women's 400m Individual Medley	4:46.6
QAT - Qatar				
ABOUELELA Youssef	19 JAN 2005	-	Men's 50m Freestyle	30.4
			Men's 100m Freestyle	1:02.0
			Men's 50m Backstroke	
			Men's 100m Backstroke	
			Men's 200m Backstroke	
			Men's 50m Butterfly	29.72
			Men's 200m Individual Medley	2:24.1
ELHAMAYDA Tameea	12 SEP 2006	-	Men's 50m Freestyle	31.4
			Men's 100m Freestyle	1:03.8
			Men's 50m Backstroke	32.4
			Men's 100m Backstroke	<b>_</b>
			Men's 50m Butterfly Men's 100m Butterfly	28.3 1:08.2
			Men's 100m Butterfly	1:08.2
RSA - South Africa BLAKEMORE Kyla	29 MAY 2001		Women's 50m Backstroke	32.3
DLAREINURE RYIA		-		32.3
	Official Timekeep	ing by Ome	ega	
		EGA 9 OCT		Page



Salonpas



VIENNA HOUSE ANDEL'S





be iii Berlin





As of WED 9 OCT 2019

NAT	Date of Birth	Height m / ft in	Event	Entry Time
			Women's 100m Backstroke	1:07.37
			Women's 200m Backstroke	
			Women's 50m Butterfly	30.54
MATTHYSEN Lucian	30 MAR 1999	-	Men's 50m Freestyle	
			Men's 100m Freestyle	
Mc GRATH Rourke	7 AUG 2000	-	Men's 50m Freestyle	
			Men's 100m Freestyle	
			Men's 50m Breaststroke	
			Men's 100m Breaststroke	
			Men's 50m Butterfly	
RUS - Russian Federation				
MOROZOV Vladimir	16 JUN 1992	-	Men's 50m Freestyle	21.44
			Men's 100m Freestyle	47.88
			Men's 50m Backstroke	24.29
			Men's 50m Butterfly	23.38
PAKHOMOV Daniil	5 AUG 1998	1.86 / 6'1"	Men's 50m Butterfly	23.86
			Men's 100m Butterfly	52.04
			Men's 200m Butterfly	1:56.9
			Men's 200m Individual Medley	
			Men's 400m Individual Medley	
SIMONOVA Vitalina	18 SEP 1992	-	Women's 50m Freestyle	26.9
			Women's 100m Freestyle	58.00
			Women's 200m Freestyle	2:05.06
			Women's 400m Freestyle	4:25.62 9:01.22
			Women's 800m Freestyle Women's 50m Breaststroke	9.01.22 32.01
			Women's 100m Breaststroke	32.0 1:07.5
			Women's 200m Breaststroke	2:23.80
			Women's 50m Butterfly	28.72
			Women's 100m Butterfly	1:04.29
			Women's 200m Individual Medley	2:18.4
			Women's 400m Individual Medley	4:52.4
TARASEVICH Grigory	1 AUG 1995	-	Men's 50m Backstroke	24.64
			Men's 100m Backstroke	53.29
			Men's 200m Backstroke	1:57.07
ZHILKIN Andrey	9 MAR 1995	-	Men's 50m Freestyle	23.18
			Men's 50m Butterfly	23.06
			Men's 100m Butterfly	52.18
			Men's 200m Individual Medley	1:58.16
SEN - Senegal				
NIANE Abdoul K M	20 AUG 1988	1.86 / 6'1"	Men's 50m Freestyle	23.58
			Men's 100m Freestyle	51.92
SCP Singaporo				
SGP - Singapore CHUA Yi Shou Darren	20 MAR 2000	1.75 / 5'9"	Men's 50m Freestyle	22.99
	20 IVIAR 2000	1.15/39	Men's 100m Freestyle	49.66
			Men's 200m Freestyle	1:48.63
			Men's 50m Backstroke	1.40.00
			Men's 50m Breaststroke	28.86
			Men's 50m Butterfly	26.00

Official Timekeeping by Omega

Report Created by OMEGA 9 OCT 17:32

SWM------\_\_32A 1.0







VIENNA HOUSE ANDEL'S





Page 16/22





As of WED 9 OCT 2019

NAT	Date of Birth	Height m / ft in	Event	Entry Time
			Men's 200m Individual Medley	2:03.54
TAN Jonathan Eu Jin	11 MAR 2002	1.65 / 5'5"	Men's 50m Freestyle	22.46
			Men's 100m Freestyle	49.73
			Men's 200m Freestyle	1:48.70
			Men's 50m Backstroke	
			Men's 50m Breaststroke	
			Men's 50m Butterfly	25.54
			Men's 100m Butterfly Men's 200m Butterfly	54.12
SRB - Serbia				
BOBAR Aleksa	9 DEC 1999	-	Men's 100m Freestyle	50.17
			Men's 200m Freestyle	1:50.18
CELIC Vuk	7 NOV 1996	1.90 / 6'3"	Men's 400m Freestyle	3:55.76
			Men's 1500m Freestyle	15:11.52
NIKOLIC Uros	20 JUL 1996	1.88 / 6'2"	Men's 50m Freestyle	22.73
	22 4110 1000	1 95 / 614"	Men's 100m Freestyle Men's 50m Breaststroke	49.59 26.83
SILADI Caba	23 AUG 1990	1.85 / 6'1"	Men's 100m Breaststroke	20.03 59.40
			Men's 100m breaststroke	59.40
SUI - Switzerland				
DESPLANCHES Jeremy	7 AUG 1994	-	Men's 50m Backstroke	
			Men's 200m Backstroke	2:00.61
			Men's 100m Breaststroke	1:02.74
			Men's 200m Breaststroke	2:12.45
			Men's 200m Individual Medley	1:56.56 4:12.86
TOURETSKI Alexandra	20 SEP 1994	_	Men's 400m Individual Medley Women's 50m Freestyle	4.12.80
	20 021 1994	-	Women's 100m Freestyle	56.51
			Women's 50m Butterfly	26.19
			Women's 100m Butterfly	59.17
SUR - Suriname				
TJON-A-JOE Renzo	8 JUL 1995	1.95 / 6'5"	Men's 50m Freestyle	22.24
			Men's 100m Freestyle	49.29
SVK - Slovakia				
TRNIKOVA Nikoleta	29 JUL 2002	1.68 / 5'6"	Women's 50m Breaststroke	32.98
	20 001 2002	1.00700	Women's 100m Breaststroke	1:11.57
			Women's 200m Breaststroke	2:27.96
			Women's 200m Individual Medley	2:17.88
			Women's 400m Individual Medley	4:50.29
SWE - Sweden				
COLEMAN Michelle	31 OCT 1993	1.86 / 6'1"	Women's 50m Freestyle	24.65
	01 001 1990	1.00701	Women's 100m Freestyle	53.63
			Women's 200m Freestyle	1:58.68
			Women's 50m Butterfly	26.78
EDVARDSSON Albin	12 APR 2000	-	Men's 50m Breaststroke	29.21
			Men's 100m Breaststroke	1:04.51
			Men's 50m Butterfly	26.27
ERIKSSON Hanna	12 APR 1999	1.73 / 5'8"	Women's 100m Freestyle	56.01
			Women's 200m Freestyle	2:00.48
			Women's 400m Freestyle	4:14.84

Official Timekeeping by Omega Report Created by OMEGA 9 OCT 17:32

SWM------\_\_32A 1.0

农夫山泉 NONGFU SPRING







NIEMMA HOUSE ANDEL'S





Page 17/22





As of WED 9 OCT 2019

NAT	Date of Birth	Height m / ft in	Event	Entry Time
FISCHER Daniel	27 MAR 2002	-	Men's 50m Freestyle	23.99
			Men's 100m Freestyle	52.21
			Men's 200m Freestyle	1:54.58
			Men's 50m Butterfly	26.04
			Men's 200m Individual Medley	2:09.55
FORSS Trine	19 MAY 2003	-	Women's 50m Freestyle	27.03
			Women's 100m Freestyle	57.98
			Women's 50m Backstroke	29.12
			Women's 100m Backstroke	1:03.14
GUSTAVSSON Julius	5 JUN 2002	-	Men's 100m Breaststroke	1:04.77
			Men's 200m Breaststroke	2:20.99
			Men's 200m Individual Medley	2:10.85
HASSLING Emil	24 JUN 2000	1.86 / 6'1"	Men's 100m Breaststroke	1:04.71
			Men's 200m Individual Medley	2:04.32
			Men's 400m Individual Medley	4:28.51
HENRIKSEN Gustav	9 JUN 2002	-	Men's 50m Backstroke	27.33
			Men's 100m Backstroke	57.56
			Men's 200m Backstroke	2:05.01
HOEKFELT Gustav	30 AUG 1994	1.82 / 6'0"	Men's 50m Backstroke	25.23
			Men's 100m Backstroke	54.87
			Men's 200m Backstroke	2:05.66
HOLMBERG Sebastian	18 DEC 1991	1.91 / 6'3"	Men's 50m Freestyle	23.61
			Men's 100m Freestyle	
			Men's 50m Backstroke	27.10
			Men's 50m Butterfly	24.01
JERNSTEDT Edith	9 JAN 2002	-	Women's 100m Butterfly	1:00.09
			Women's 200m Butterfly	2:14.71
			Women's 200m Individual Medley	2:19.64
			Women's 400m Individual Medley	4:58.68
JUNEVIK Sara	14 FEB 2000	-	Women's 50m Freestyle	26.44
			Women's 100m Freestyle	56.55
			Women's 50m Backstroke	30.12
			Women's 50m Butterfly	26.36
			Women's 100m Butterfly	1:00.24
KAHL Linus	17 MAY 2001	-	Men's 50m Breaststroke Men's 100m Breaststroke	29.71
				1:03.49 2:19.18
			Men's 200m Breaststroke	
			Men's 50m Butterfly	25.08 57.04
			Men's 100m Butterfly	2:04.75
KLINGERYD JALAMO Victor	9 APR 2000	-	Men's 200m Individual Medley Men's 50m Butterfly	2.04.75
KLINGERTD JALAMO VICIOI	9 AFR 2000	-	Men's 100m Butterfly	55.50
			Men's 200m Butterfly	2:03.65
KRON Kristian	9 MAR 1992	1.94 / 6'4"	Men's 100m Freestyle	52.53
	3 WAN 1992	1.34/04	Men's 200m Freestyle	1:54.10
			Men's 50m Backstroke	27.74
			Men's 100m Backstroke	57.56
			Men's 200m Backstroke	2:03.62
KURAS Magdalena	14 MAY 1988	1.72 / 5'8"	Women's 50m Freestyle	25.90
	14 10/01 1900		Women's 100m Freestyle	56.47

Official Timekeeping by Omega

Report Created by OMEGA 9 OCT 17:32

SWM------\_\_32A 1.0

农夫山泉 NONGFU SPRING







VIENNA HOUSE





**be Berlin** Sports Metropolis





As of WED 9 OCT 2019

NAT	Date of Birth	Height m / ft in	Event	Entry Time
			Women's 100m Backstroke	1:09.61
			Women's 50m Backstroke	27.54
LILJEQVIST Ida	5 MAY 1999	1.81 / 5'11"	Women's 50m Freestyle	26.09
	5 MAT 1995	1.01/011	Women's 50m Backstroke	30.02
			Women's 50m Backstroke	26.58
			Women's 100m Butterfly	1:02.48
LUNDBLAD Alicia	6 APR 2001	-	Women's 50m Freestyle	26.96
	074112001		Women's 100m Freestyle	57.03
			Women's 200m Freestyle	2:04.72
			Women's 400m Freestyle	4:28.33
			Women's 50m Butterfly	28.34
			Women's 100m Butterfly	1:03.36
PAULSSON Adam	14 MAR 1995	1.91 / 6'3"	Men's 100m Freestyle	52.20
			Men's 200m Freestyle	1:50.04
			Men's 400m Freestyle	3:51.28
			Men's 400m Individual Medley	4:17.32
PERSSON Elias	3 APR 2002	-	Men's 50m Freestyle	23.28
			Men's 100m Freestyle	51.04
			Men's 200m Freestyle	1:53.59
			Men's 50m Butterfly	24.86
			Men's 100m Butterfly	56.20
PERSSON Gustav	8 JUN 2000	-	Men's 50m Breaststroke	29.13
			Men's 100m Breaststroke	1:03.20
			Men's 200m Breaststroke	2:17.21
RASMUSSON Nelly	16 SEP 2001	-	Women's 50m Breaststroke	33.71
-			Women's 100m Breaststroke	1:11.31
			Women's 200m Breaststroke	2:37.97
RONNINGDAL Emilia	29 JUL 2002	-	Women's 100m Freestyle	57.65
			Women's 200m Freestyle	2:05.01
			Women's 400m Freestyle	4:28.55
			Women's 200m Individual Medley	2:21.00
ROSVALL Hanna	10 FEB 2000	-	Women's 50m Backstroke	29.42
			Women's 100m Backstroke	1:02.39
			Women's 200m Backstroke	2:15.74
			Women's 50m Butterfly	27.24
RYDAHL Johan	3 MAY 2001	-	Men's 50m Freestyle	24.24
			Men's 100m Freestyle	51.99
			Men's 50m Butterfly	24.63
			Men's 100m Butterfly	55.29
RYDBECK NORDEN Esther	30 NOV 2001	-	Women's 200m Freestyle	2:07.35
			Women's 400m Freestyle	4:24.02
			Women's 800m Freestyle	9:02.25
SEELIGER Bjoern	11 JAN 2000	2.00 / 6'7"	Men's 50m Freestyle	22.27
			Men's 100m Freestyle	50.41
			Men's 50m Backstroke	25.45
			Men's 100m Backstroke	55.89
VARGA Stefan	27 NOV 2000	-	Men's 50m Freestyle	26.02
			Men's 100m Freestyle	53.06
			Men's 50m Backstroke	26.64
			Men's 100m Backstroke	57.71
			Men's 100m Butterfly	56.65

Official Timekeeping by Omega

Report Created by OMEGA 9 OCT 17:32

SWM------\_\_32A 1.0







VIENNA HOUSE ANDEL'S











As of WED 9 OCT 2019

NAT	Date of Birth	Height m / ft in	Event	Entry Time
			Men's 200m Individual Medley	2:08.05
TUN - Tunisia				
HAFNAOUI Ahmed	4 DEC 2002	-	Men's 200m Freestyle	1:50.86
			Men's 400m Freestyle	3:52.05
			Men's 1500m Freestyle	15:16.04
UR - Turkey				
ACIMIS Yalim	8 NOV 1994	-	Men's 50m Freestyle	22.72
			Men's 100m Freestyle	50.05
			Men's 50m Butterfly	25.34
AYDIN Metin	26 FEB 1995	-	Men's 100m Backstroke	55.27
			Men's 200m Backstroke	2:06.24
			Men's 100m Breaststroke	1:07.28
			Men's 50m Butterfly	26.01
			Men's 200m Individual Medley	2:00.95
BILGIN Zehra	27 APR 2002	-	Women's 100m Freestyle	57.91
			Women's 100m Butterfly	1:00.63
			Women's 200m Butterfly	2:11.70
GUVENC Gizem	9 AUG 2002	-	Women's 50m Freestyle	26.38
			Women's 100m Freestyle	56.12
			Women's 200m Freestyle	2:00.7
			Women's 400m Freestyle	
			Women's 50m Butterfly	29.09
			Women's 100m Butterfly	1:02.30
HAKAN Batuhan	22 JUL 1998	1.90 / 6'3"	Men's 200m Freestyle	1:50.77
			Men's 400m Freestyle	3:55.08
			Men's 1500m Freestyle	
OZBILEN Selen	22 MAR 2001	-	Women's 50m Freestyle	25.48
			Women's 100m Freestyle	55.30
			Women's 200m Freestyle	2:04.45
OZKUL Berk	30 JUN 1998	-	Men's 100m Freestyle	53.02
			Men's 50m Backstroke	26.24
			Men's 100m Backstroke	55.91
			Men's 200m Backstroke	2:02.58
			Men's 50m Butterfly	24.29
			Men's 100m Butterfly	53.50
SAKCI Huseyin	15 NOV 1997	2.03 / 6'8"	Men's 50m Freestyle	22.19
j			Men's 100m Freestyle	49.43
			Men's 50m Breaststroke	26.87
			Men's 100m Breaststroke	58.85
			Men's 50m Butterfly	24.29
ZEREN Zulal	15 APR 1995	1.77 / 5'10"	Women's 50m Backstroke	31.22
			Women's 100m Backstroke	1:04.37
			Women's 200m Backstroke	2:15.52
IOA United Otatas of A such as				
JSA - United States of America			Mania 50m Franch is	01.10
ANDREW Michael	18 APR 1999	1.96 / 6'5"	Men's 50m Freestyle	21.46
			Men's 100m Freestyle	49.87
			Men's 50m Backstroke	24.39
			Men's 100m Backstroke Men's 200m Backstroke	53.40
			Man's Zillim Backstroka	

Official Timekeeping by Omega

Report Created by OMEGA 9 OCT 17:32

SWM------\_\_32A 1.0







ANDEL'S



Page 20/22







As of WED 9 OCT 2019

т	Date of Birth	Height m / ft in	Event	Entry Time
			Men's 100m Breaststroke	59.38
			Men's 200m Breaststroke	
			Men's 50m Butterfly	22.80
			Men's 100m Butterfly	51.53
			Men's 200m Individual Medley	1:57.49
			Men's 400m Individual Medley	
ERVIN Anthony	26 MAY 1981	1.90 / 6'3"	Men's 50m Freestyle	22.68
			Men's 100m Freestyle	
GAMBETTA Paige	20 JAN 2002	-	Women's 50m Freestyle	27.99
			Women's 100m Freestyle	1:00.29
			Women's 200m Freestyle	2:08.69
			Women's 50m Backstroke	33.66
			Women's 100m Backstroke	1:07.09
			Women's 200m Backstroke	2:22.71
JUNG Yurack	18 MAR 2003	-	Men's 50m Freestyle	27.12
			Men's 100m Freestyle	57.63
			Men's 50m Breaststroke	31.08
			Men's 100m Breaststroke	1:05.91
			Men's 200m Breaststroke	2:26.15
			Men's 50m Butterfly	
KIM Ryan	13 MAY 2002	-	Men's 50m Breaststroke	30.72
			Men's 100m Breaststroke	1:07.67
			Men's 200m Breaststroke	2:26.59
			Men's 50m Butterfly	25.70
			Men's 100m Butterfly	57.75
			Men's 200m Butterfly	2:11.40
LI Kaia	29 NOV 2003	-	Women's 50m Freestyle	27.58
			Women's 200m Backstroke	2:22.27
			Women's 100m Breaststroke	1:14.53
			Women's 200m Breaststroke	2:39.27
			Women's 200m Individual Medley	2:21.95 5:03.73
	29 JUN 2004		Women's 400m Individual Medley Women's 50m Freestyle	5.03.73
LU Sydney	29 JUN 2004	-	Women's 100m Breaststroke	1:15.09
			Women's 100m Butterfly	1:01.44
			Women's 200m Butterfly	2:19.64
			Women's 200m Individual Medley	2:21.69
			Women's 400m Individual Medley	5:09.24
MORIDAIRA Shogo	27 JUN 2001	_	Men's 100m Breaststroke	1:06.99
Mor (D) in a conogo	21 0011 2001		Men's 200m Breaststroke	2:23.36
			Men's 100m Butterfly	58.44
			Men's 200m Butterfly	2:11.55
			Men's 200m Individual Medley	2:10.97
			Men's 400m Individual Medley	4:37.21
REN Alex	14 AUG 2002	-	Men's 100m Freestyle	55.34
			Men's 200m Freestyle	1:54.93
			Men's 200m Backstroke	2:08.42
			Men's 100m Butterfly	57.09
			Men's 200m Individual Medley	2:08.57
			Men's 400m Individual Medley	4:36.28
RUDOLPH Alexandra	1 MAR 2002		Women's 50m Freestyle	27.74

Official Timekeeping by Omega Report Created by OMEGA 9 OCT 17:32

SWM------\_\_32A 1.0

农夫山泉 NONGFU SPRING







NIEMMA HOUSE





Page 21/22





As of WED 9 OCT 2019

NAT	Date of Birth	Height m / ft in	Event	Entry Time
			Women's 100m Freestyle	58.75
			Women's 50m Breaststroke	34.48
			Women's 100m Breaststroke	1:14.37
			Women's 200m Breaststroke	2:39.44
			Women's 50m Butterfly	28.58
WANG Andrew	26 DEC 2002	-	Men's 100m Freestyle	58.11
			Men's 200m Freestyle	1:59.72
			Men's 400m Freestyle	4:11.26
			Men's 1500m Freestyle	16:33.83
			Men's 400m Individual Medley	4:46.66
WU Amy	4 APR 2002	-	Women's 50m Backstroke	31.59
			Women's 100m Backstroke	1:06.97
			Women's 50m Breaststroke	35.78
			Women's 100m Breaststroke	1:15.96
			Women's 200m Breaststroke	2:46.47
			Women's 100m Butterfly	1:05.38
UZB - Uzbekistan				
ABDIJALILOV Mukhamedjan	15 JUN 2000	-	Men's 50m Freestyle	
· · · · · · · · · · · · · · · · · · ·			Men's 100m Freestyle	
			Men's 200m Freestyle	
			Men's 50m Butterfly	
ABDUJALILOV Khojiakbar	30 JAN 2002	-	Men's 50m Freestyle	24.08
			Men's 100m Freestyle	53.69
			Men's 100m Backstroke	1:00.53
JUMABAEVA Muslima	9 NOV 2002	-	Women's 50m Freestyle	28.21
			Women's 100m Freestyle	1:02.48
			Women's 50m Butterfly	29.89
			Women's 100m Butterfly	1:07.33
KRITININA Natalya	6 JAN 2001	-	Women's 50m Freestyle	26.47
			Women's 100m Freestyle	59.19
MUSTAFIN Vladislav	26 SEP 1995	1.81 / 5'11"	Men's 50m Breaststroke	27.41
			Men's 100m Breaststroke	1:01.04
SIDORCHUK Aleksey	14 MAY 2002	-	Men's 50m Breaststroke	28.30
			Men's 100m Breaststroke	1:03.76
TURSUNOV Khurshidjon	5 AUG 1994	1.94 / 6'4"	Men's 50m Freestyle	23.02
			Men's 100m Freestyle	49.90
YUSUPBAEV Adilbek	5 APR 2002	-	Men's 50m Freestyle	23.67
			Men's 50m Backstroke	26.76
			Men's 100m Backstroke	58.01
			Men's 200m Backstroke	







As of WED 9 OCT 2019

NAT	Date of Birth	Height m / ft in	Event	Entry Time
ALG - Algeria				
SAHNOUNE Oussama	2 AUG 1992	1.90 / 6'3"	Men's 50m Freestyle	21.82
			Men's 100m Freestyle	48.51
			Men's 50m Butterfly	24.35
			Men's 100m Butterfly	53.50
SYOUD Jaouad	17 SEP 1999	-	Men's 200m Freestyle	1:55.63
			Men's 100m Butterfly	54.39
			Men's 200m Butterfly	2:03.31
			Men's 200m Individual Medley	2:01.76
			Men's 400m Individual Medley	4:24.21







As of WED 9 OCT 2019

NAT	Date of Birth	Height m / ft in	Event	Entry Time
AUS - Australia				
CAMPBELL Cate	20 MAY 1992	1.86 / 6'1"	Women's 50m Freestyle	23.81
			Women's 100m Freestyle	52.03
			Women's 50m Butterfly	25.49
FRASER-HOLMES Thomas	9 OCT 1991	1.94 / 6'4"	Men's 200m Freestyle	1:47.64
			Men's 400m Freestyle	3:54.20
			Men's 200m Backstroke	2:02.35
			Men's 100m Butterfly	56.76
			Men's 200m Individual Medley	1:58.76
			Men's 400m Individual Medley	4:14.32
GOUGH Maddy	8 JUN 1999	-	Women's 200m Freestyle	2:01.35
			Women's 400m Freestyle	4:07.97
			Women's 800m Freestyle	8:25.94
TAYLOR Laura	10 SEP 1999	-	Women's 100m Freestyle	57.46
			Women's 200m Freestyle	2:00.44
			Women's 400m Freestyle	4:13.63
			Women's 800m Freestyle	8:54.32
			Women's 200m Backstroke	2:19.37
			Women's 50m Butterfly	27.36
			Women's 100m Butterfly	59.36
			Women's 200m Butterfly	2:08.42

Legend:						
- Informa	ation not available					
		Offi	cial Timekeeping	by Omega		
SWM	32A 1.0	Report	Created by OMEG	A 9 OCT 17:33		Page 1/1
Salonpas	农夫山泉 NONGFU SPRING	$\Omega$ omega	speedo	VIENNA HOUSE ANDEL'S	Constant Provider of the last	Sports Metropolis





As of WED 9 OCT 2019

NAT	Date of Birth	Height m / ft in	Event	Entry Time
AUT - Austria				
DIETRICH Johannes	5 OCT 1993	-	Men's 50m Breaststroke	29.02
			Men's 100m Breaststroke	1:01.80
			Men's 200m Breaststroke	2:13.14
ENKNER Johanna	26 MAY 2000	-	Women's 200m Freestyle	
			Women's 400m Freestyle	
			Women's 800m Freestyle	
GIEFING Sebastian	12 JAN 2004	-	Men's 200m Freestyle	1:56.32
			Men's 400m Freestyle	4:11.89
			Men's 50m Butterfly	27.42
			Men's 100m Butterfly	58.24
			Men's 200m Butterfly	2:03.25
GRABOWSKI Lena	10 SEP 2002	-	Women's 50m Backstroke	29.53
			Women's 100m Backstroke	1:01.85
			Women's 200m Backstroke	2:10.27
GSCHWENTNER Xaver	26 AUG 1999	-	Men's 200m Freestyle	
			Men's 50m Butterfly	25.31
			Men's 100m Butterfly	54.63
			Men's 200m Butterfly	1:59.36
GUTTMANN Elena	31 OCT 2001	-	Women's 50m Breaststroke	32.11
			Women's 100m Breaststroke	1:09.61
			Women's 200m Breaststroke	2:30.10
			Women's 200m Individual Medley	2:21.90
HUFNAGL Claudia	20 MAY 1996	1.60 / 5'3"	Women's 200m Freestyle	2:02.94
			Women's 100m Butterfly	1:00.58
			Women's 200m Butterfly	2:10.32
			Women's 200m Individual Medley	2:17.10
			Women's 400m Individual Medley	4:47.64
PAMMER Cornelia	9 JUL 2000	-	Women's 50m Breaststroke	31.45
			Women's 100m Breaststroke	1:09.02
			Women's 200m Breaststroke	2:31.61
REITSHAMMER Bernhard	17 JUN 1994	-	Men's 50m Freestyle	22.67
			Men's 50m Backstroke	25.00
			Men's 100m Backstroke	53.90
			Men's 200m Backstroke	2:00.93
			Men's 50m Breaststroke	27.33
STABER Patrick	2 JUN 1996	-	Men's 200m Backstroke	2:04.43
			Men's 200m Butterfly	1:58.96
			Men's 400m Individual Medley	4:17.36
STEFFAN Sebastian	1 JAN 1997	1.90 / 6'3"	Men's 50m Freestyle	23.74
			Men's 200m Freestyle	1:52.57
			Men's 100m Butterfly	55.45
			Men's 200m Individual Medley	2:03.08
SUBARSKY Sascha	28 FEB 1996	-	Men's 50m Freestyle	25.25
			Men's 100m Freestyle	
			Men's 200m Freestyle	
			Men's 50m Backstroke	27.19
			Men's 50m Butterfly	24.64
			Men's 100m Butterfly	53.98
TRAMPITSCH Alexander	5 FEB 1999	-	Men's 50m Freestyle	23.19
			Men's 100m Freestyle	49.89
			Men's 200m Freestyle	1:49.15

Official Timekeeping by Omega

Report Created by OMEGA 9 OCT 17:33

SWM------\_\_32A 1.0

农夫山泉 NONGFU SPRING







VIENNA HOUSE ANDEL'S





Page 1/2





As of WED 9 OCT 2019

NAT	Date of Birth	Height m / ft in	Event	Entry Time
			Mania 50m Duttarflu	24 55

Men's 50m Butterfly Men's 100m Butterfly 24.55 55.97







NAT	Date of Birth	Height m / ft in	Event	Entry Time
BLR - Belarus				
KARAKOUSKAYA Nastassia	1 AUG 1996	-	Women's 50m Freestyle	25.24
			Women's 50m Butterfly	27.19
PEKARSKI Grigori	8 JAN 1998	-	Men's 50m Freestyle	23.47
			Men's 100m Freestyle	51.19
			Men's 50m Butterfly	23.47
STASELOVICH Viktar	28 MAY 1994	1.88 / 6'2"	Men's 50m Freestyle	23.21
			Men's 100m Freestyle	51.30
			Men's 50m Backstroke	25.08
			Men's 100m Backstroke	55.36
TSMYH Mikita	15 APR 1997	1.89 / 6'2"	Men's 50m Backstroke	24.66
			Men's 100m Backstroke	53.81
			Men's 200m Backstroke	2:00.19







NAT	Date of Birth	Height m / ft in	Event	Entry Time
BRA - Brazil				
de LUCCAS Natalia	13 SEP 1996	-	Women's 50m Backstroke	
			Women's 100m Backstroke	
			Women's 200m Backstroke	







NAT	Date of Birth	Height m / ft in	Event	Entry Time
CAN - Canada				
ACKMAN Aly	6 FEB 1993	1.65 / 5'5"	Women's 100m Freestyle	55.16
			Women's 200m Freestyle	1:58.85
			Women's 400m Freestyle	4:11.08
HENDERSON Hanna	25 JAN 2002	-	Women's 50m Freestyle	25.33
			Women's 100m Freestyle	55.47
			Women's 50m Backstroke	29.05
			Women's 100m Backstroke	1:01.20
			Women's 50m Butterfly	27.35
			Women's 100m Butterfly	59.06
LIENDO EDWARDS Joshua	20 AUG 2002	-	Men's 50m Freestyle	22.69
			Men's 100m Freestyle	49.17
			Men's 100m Backstroke	
			Men's 50m Butterfly	24.17
			Men's 100m Butterfly	52.34
			Men's 200m Butterfly	2:02.53
RUCK Taylor	28 MAY 2000	1.79 / 5'10"	Women's 50m Freestyle	24.47
			Women's 100m Freestyle	52.72
			Women's 200m Freestyle	1:54.44
			Women's 50m Backstroke	28.42
			Women's 100m Backstroke	58.55
			Women's 200m Backstroke	2:06.41

Legend:						
- Informatio	on not available					
		Off	icial Timekeeping b	oy Omega		
SWM32A 1.0 Report Created by OMEGA 9 OCT 17:33 Page 1						Page 1/1
Salonpas	农夫山泉 NONGFU SPRING	$\Omega$ OMEGA	speedo	NIEMMA HOUSE ANDEL'S	Constant Andrews	Sports Metropolis





NAT	Date of Birth	Height m / ft in	Event	Entry Time
CHN - People's Republic of China				
FEI Liwei	12 MAR 2003	-	Men's 50m Freestyle	
			Men's 200m Freestyle	1:52.49
			Men's 400m Freestyle	3:53.37
TANG Qianting	14 MAR 2004	-	Women's 50m Freestyle	
			Women's 50m Breaststroke	31.46
			Women's 100m Breaststroke	1:08.66
ZHANG Ruixuan	11 MAR 1999	-	Men's 50m Breaststroke	28.08
			Men's 100m Breaststroke	1:00.46
			Men's 200m Breaststroke	2:09.86
ZHANG Wenwen	19 MAY 2005	-	Women's 50m Backstroke	28.27
			Women's 100m Backstroke	1:01.65
			Women's 200m Backstroke	2:11.79







As of WED 9 OCT 2019

AT	Date of Birth	Height m / ft in	Event	Entry Time
_B - Club				
BATHGE Ilka	21 DEC 1996	-	Women's 50m Breaststroke	35.24
BECKMANN Carla	21 FEB 1984	-	Women's 200m Butterfly	2:26.34
BEHNKE Kevin Jan	21 JUL 2001	-	Men's 100m Freestyle	51.27
			Men's 200m Freestyle	1:58.28
			Men's 400m Freestyle	3:58.21
BLUDAU Urs	30 JUL 1998	-	Men's 50m Breaststroke	28.37
BOTT Justin	30 JUN 1998	-	Men's 200m Breaststroke	2:20.24
BRAUNSCHWEIG Ole	15 NOV 1997	-	Men's 50m Backstroke	25.06
			Men's 100m Backstroke	54.79
			Men's 200m Backstroke	2:00.42
DARGINIDIS Christos	14 APR 2004	-	Men's 50m Breaststroke	32.57
			Men's 100m Breaststroke	1:11.20
DIENER Christian	3 JUN 1993	-	Men's 200m Backstroke	1:57.30
DIENER Eileen	15 JUL 1995	-	Women's 100m Backstroke	1:04.16
			Women's 200m Backstroke	2:18.41
FRANCK Marie	1 SEP 2000	-	Women's 50m Freestyle	27.55
			Women's 50m Backstroke	31.74
			Women's 100m Backstroke	1:08.25
GLANIA Jan-Philip	8 NOV 1988	-	Men's 50m Backstroke	25.70
			Men's 100m Backstroke	54.24
GRAU Nadine	6 MAR 2000	-	Women's 50m Freestyle	27.48
	0 10/11 2000		Women's 50m Butterfly	28.03
HAHN Saskia	31 OCT 1996	-	Women's 200m Butterfly	2:19.18
HIRAI Yasunari	2 APR 1990		Men's 400m Freestyle	3:57.34
IMOUDU Melvin	27 JAN 1990		Men's 50m Breaststroke	27.40
	27 JAN 1999	-	Men's 100m Breaststroke	1:02.20
INGENERF Carlotta	10 JAN 2006	-	Women's 200m Breaststroke	2:39.23
KIENAPFEL Laura	12 SEP 2002	-	Women's 50m Breaststroke	33.12
	04 11 10 0004		Women's 100m Breaststroke	1:12.16
KLEIN Chiara	24 JUN 2004	-	Women's 100m Freestyle	56.2
			Women's 200m Freestyle	2:02.13
KLEINEBEKEL Pia	2 MAR 2002	-	Women's 100m Freestyle	1:01.10
KLENZ Ramon	2 AUG 1998	-	Men's 50m Butterfly	24.22
			Men's 100m Butterfly	52.59
			Men's 200m Butterfly	1:55.76
			Men's 400m Individual Medley	4:18.68
KUHN Florian	5 JAN 2003	-	Men's 50m Butterfly	26.65
			Men's 200m Butterfly	2:10.03
KULLMANN Leonie	26 AUG 1999	-	Women's 100m Freestyle	57.14
			Women's 200m Freestyle	1:59.83
			Women's 400m Freestyle	4:13.43
KUNATH Alexander	10 NOV 2001	-	Men's 50m Freestyle	24.43
			Men's 100m Freestyle	53.71
LAEMMLER Nadine	19 MAY 1994	-	Women's 50m Backstroke	28.50
			Women's 100m Backstroke	1:01.10
			Women's 200m Backstroke	2:10.97
LAHL Jenny	9 DEC 1989	-	Women's 50m Freestyle	26.22
			Women's 100m Freestyle	57.56
			Women's 50m Backstroke	29.24
			Women's 100m Backstroke	1:02.63
LAMMERT Kirill	27 DEC 2003		Men's 50m Freestyle	24.94

Official Timekeeping by Omega

SWM-------\_32A 1.0

农夫山泉 NONGFU SPRING

Salonpas.





VIENNA HOUSE ANDEL'S





Page 1/3

be in Berlin

Sports Metropolis





As of WED 9 OCT 2019

Mark SOm Balterfay   24     Mark SOm Butterfay   24     Mark SOm Butterfay   25     Mark SOm Fuestyle   23     Mark SOm Freestyle   24     LUYZ Gabriel   24 JUN 1996   Mark SOm Freestyle   24     LUNGEN Geritt   13 MAY 2003   Mark SOm Freestyle   24     LUNGEN Geritt   13 MAY 2003   Mark SOm Freestyle   240     LUNGEN Janne   13 MAY 2003   Mark SOm Freestyle   240     MARTENS Lukas   27 DEC 2001   Mark SOm Freestyle   216     MARTENS Lukas   27 DEC 2001   Mark SOm Freestyle   163     MARTENS Lukas   27 DEC 2001   Mark SOm Freestyle   164     Mark SOM Freestyle   153   148     Mark SOM Freestyle   153   148     Mark SOM Freestyle   150   154     Mark SOM Freestyle <td< th=""><th>NAT</th><th>Date of Birth</th><th>Height m / ft in</th><th>Event</th><th>Entry Time</th></td<>	NAT	Date of Birth	Height m / ft in	Event	Entry Time
Mark SOm Balterfay   24     Mark SOm Butterfay   24     Mark SOm Butterfay   25     Mark SOm Fuestyle   23     Mark SOm Freestyle   24     LUYZ Gabriel   24 JUN 1996   Mark SOm Freestyle   24     LUNGEN Geritt   13 MAY 2003   Mark SOm Freestyle   24     LUNGEN Geritt   13 MAY 2003   Mark SOm Freestyle   240     LUNGEN Janne   13 MAY 2003   Mark SOm Freestyle   240     MARTENS Lukas   27 DEC 2001   Mark SOm Freestyle   216     MARTENS Lukas   27 DEC 2001   Mark SOm Freestyle   163     MARTENS Lukas   27 DEC 2001   Mark SOm Freestyle   164     Mark SOM Freestyle   153   148     Mark SOM Freestyle   153   148     Mark SOM Freestyle   150   154     Mark SOM Freestyle <td< td=""><td></td><td></td><td></td><td>Man'a 100m Franctula</td><td>53.38</td></td<>				Man'a 100m Franctula	53.38
LITKE Alexander   9 FEB 1988   -   Meri's 100m Butterfly   55     LITKE Alexander   9 FEB 1988   -   Meri's 100m Freestyle   35     LOTZ Gabriel   24 JUN 1996   -   Meri's 50m Encestyle   36     LOTZ Gabriel   24 JUN 1996   -   Meri's 50m Encestyle   36     LUNGEN Gentit   13 MAY 2003   -   Meri's 200m Encestyle   36     LUNGEN Gentit   13 MAY 2003   -   Meri's 200m Encestyle   36     LUNGEN Janne   13 MAY 2003   -   Meri's 200m Encestyle   36     LUNGEN Janne   27 DEC 2001   -   Meri's 200m Encestyle   416     MARTENS Lukas   27 DEC 2001   -   Meri's 200m Encestyle   163     MATZERATH Lucas   3 MAY 2000   -   Meri's 200m Encestyle   163     MUFFELS Rob   8 DEC 1994   -   Meri's 200m Encestyle   121     MUFFELS Rob   8 DEC 1994   -   Meri's 200m Encestyle   130     MUFFELS Rob   8 DEC 1994   -   Meri's 200m Encestyle   136				3	28.33
LITKE Alexander 9 FEB 1998 - Meris 100 Freestyle 55   LITKE Alexander 9 FEB 1998 - Meris 100 Freestyle 51   Meris 100 Freestyle 24 Meris 100 Freestyle 25   LOTZ Gabriel 24 JUN 1996 - Meris 100 Freestyle 23   LUNGEN Genit 13 MAY 2003 - Meris 200 Freestyle 24   LUNGEN Genit 13 MAY 2003 - Meris 200 Freestyle 213   Meris 200 Freestyle 213 Meris 200 Freestyle 213   Meris 200 Freestyle 216 Meris 200 Freestyle 216   LUNGEN Janne 13 MAY 2003 - Meris 200 Freestyle 216   MARTENS Lukas 27 DEC 2001 - Meris 200 Freestyle 148   MATZERATH Lucas 3 MAY 2000 - Meris 200 Freestyle 153   MINUTH Fynn 26 NOV 197 - Meris 200 Freestyle 153   MUFFELS Rob 8 DEC 194 - Meris 200 Freestyle 153   MUFFELS Rob 8 DEC 194 - Meris 200 Freestyle 153   MUFFELS Rob 8 DEC 194					20.33
LIKE Alexander 9 FEB 1989 - Men's 50m Backstroke 23   LUTZ Gabriel 24 JUN 1966 - Men's 50m Backstroke 28   Men's 50m Freestyle 24 24 Men's 50m Freestyle 24   LUNGEN Gerrit 13 MAY 2003 - Men's 200m Freestyle 23   LUNGEN Gerrit 13 MAY 2003 - Men's 200m Freestyle 240   LUNGEN Janne 13 MAY 2003 - Men's 200m Freestyle 210   MARTEINS Lukas 27 DEC 2001 - Men's 200m Freestyle 210   MARTEINS Lukas 27 DEC 2001 - Men's 200m Freestyle 153   MARTEINS Lukas 27 DEC 2001 - Men's 200m Freestyle 154   MARTEINS Lukas 3 MAY 2000 - Men's 200m Freestyle 153   MATZERATH Lucas 3 MAY 2000 - Men's 200m Freestyle 154   MINUTH Fynn 26 NOV 1997 - Men's 200m Freestyle 154   MUFELS Rob 8 DEC 1994 - Men's 200m Freestyle 154   MUFELS Rob 8 DEC 1994 - Men's 200m Freestyle 155				•	55.05
Maris 100   Maris 100   1     LOTZ Gabriel   24 JUN 1996   -   Maris 50m Buckstroke   28     LOTZ Gabriel   24 JUN 1996   -   Maris 50m Freestyle   33     LUNGEN Gerrit   13 MAY 2003   -   Maris 200m Freestyle   20     LUNGEN Gerrit   13 MAY 2003   -   Maris 200m Freestyle   200     LUNGEN Janne   13 MAY 2003   -   Maris 200m Freestyle   200     Maris 200m Freestyle   200   Maris 200m Freestyle   213     MARTENS Lukas   27 DEC 2001   -   Maris 200m Freestyle   144     Maris 200m Freestyle   148   535   Maris 200m Freestyle   144     MARTENS Lukas   27 DEC 2001   -   Maris 200m Freestyle   144     Maris 100m Freestyle   148   535   Maris 200m Freestyle   144     MARTENS Lukas   27 DEC 2001   -   Maris 200m Freestyle   155     MATZERATH Lucas   3 MAY 2000   -   Maris 200m Freestyle   155     MUFFELS Rob   8 DEC 1994   -	LITKE Alexander	9 FEB 1998		-	23.33
Maris Som Butterfly   28     LOTZ Gabriel   24 JUN 196   -   Meris Som Freestyle   24     LUNGEN Gerrit   13 MAY 2003   -   Meris 2007 Freestyle   33     LUNGEN Gerrit   13 MAY 2003   -   Meris 2007 Individual Medley   213     LUNGEN Janne   13 MAY 2003   -   Meris 2007 Individual Medley   213     MART EDN Lukas   27 DEC 2011   -   Meris 2007 Freestyle   200     MARTENS Lukas   27 DEC 2011   -   Meris 2007 Freestyle   143     MATZERATH Lucas   3 MAY 2000   -   Meris 2007 Freestyle   143     MINUTH Fynn   26 NOV 1997   -   Meris 2007 Freestyle   144     MINUTH Fynn   26 NOV 1997   -   Meris 2007 Freestyle   144     MUFFELS Rob   8 DEC 1994   -   Meris 2007 Freestyle   144     MUFFELS Rob   8 DEC 1994   -   Meris 2007 Freestyle   144     Muris 2007 Freestyle   149   Meris 2007 Freestyle   144     MUFFELS Rob   8 DEC 1994   -   Meris		31 EB 1330		-	51.34
LOTZ Gabriel 24 JUN 1996 24 JUN 2007 Freestyle 35 LUNGEN Genit 31 MAY 2003 40 Men's 2000 Breeststroke 37 Men's 2000 Breeststroke 227 Men's 2000 Individual Mediey 2413 Men's 2000 Individual Mediey 2413 Men's 2000 Individual Mediey 2413 Men's 2000 Freestyle 2000 Men's 2000 Backstroke 2115 Men's 2000 Backstroke 2115 Men's 2000 Backstroke 215 Men's 2000 Breestyle 1148 Men's 2000 Backstroke 1533 MAY 2003 5 MAY 2003 5 Men's 2000 Freestyle 1533 MATZERATH Lucas 3 MAY 2000 6 Men's 2000 Freestyle 1533 MATZERATH Lucas 3 MAY 2000 7 Men's 2000 Freestyle 1533 MUFFELS Rob 8 DEC 1994 7 Men's 2000 Freestyle 1533 MUFFELS Rob 8 DEC 1994 7 Men's 2000 Freestyle 1533 MUFFELS Rob 8 DEC 1994 7 Men's 2000 Freestyle 1533 MUFFELS Rob 8 DEC 1994 7 Men's 2000 Freestyle 1533 MUFFELS Rob 8 DEC 1994 7 Men's 2000 Freestyle 1533 MUFFELS Rob 8 DEC 1994 7 Men's 2000 Freestyle 1533 MUFFELS Rob 15 JUL 1997 7 Men's 2000 Freestyle 1533 MUFFELS Rob 16 MAR 2003 7 Men's 2000 Freestyle 1533 MUFFELS Rob 16 MAR 2003 7 Men's 2000 Freestyle 1533 MUFFELS Rob 16 MAR 2003 7 Men's 1000 Freestyle 1533 MUFFELS Rob 16 MAR 2003 7 Men's 1000 Freestyle 1533 MUFFELS Rob 16 MAR 2003 7 Men's 1000 Freestyle 1533 Men's 1000 Freestyle 1533 Men's 1000 Freestyle 1533 Men's 1000 Breeststroke 225 Men's 1000 Breeststroke 236 Men's 1000 Breeststroke 236 Men's 1000 Breestyle 130 Men's 1000 Breestyle 130				-	26.82
L UTZ Gabriel 24 JUN 1996 - Men's 50m Freestyle 33 LUNGEN Gen't 13 MAY 2003 - Men's 200m Breaststroke 227 Men's 200m Individual Medley 243 Men's 200m Individual Medley 243 Men's 200m Individual Medley 243 Men's 200m Individual Medley 244 449 LUNGEN Janne 27 DEC 201 - Men's 200m Freestyle 148 MARTENS Lukas 27 DEC 201 - Men's 200m Freestyle 1535 Men's 100m Backstroke 1559 MATZERATH Lucas 3 MAY 2003 - Men's 200m Freestyle 1536 MINUTH Fynn 26 NOV 1997 - Men's 200m Freestyle 1536 MUFFELS Rob 8 DEC 1994 - Men's 200m Freestyle 1558 Men's 200m Breaststroke 257 MUFFELS Rob 8 DEC 1994 - Men's 200m Freestyle 1558 Men's 200m Breaststroke 257 MUFFELS Rob 8 DEC 1994 - Men's 200m Freestyle 1558 Men's 200m Breaststroke 257 MUFFELS Rob 16 DEC 1994 - Men's 200m Freestyle 1558 Men's 200m Breaststroke 257 MUFFELS Rob 16 DEC 1994 - Men's 200m Freestyle 1558 Men's 200m Breaststroke 258 Men's 200m Breaststroke 256 Men's 200m Breas					25.48
LUNGEN Gerrit   13 MAY 2003   -   Meris 50m Breasistroke   31 Meris 50m Breasistroke   227 Meris 200m Breasistroke   227 Meris 200m Individual Medley   243     LUNGEN Janne   13 MAY 2003   -   Meris 200m Freestyle   200 Meris 400m Individual Medley   243     LUNGEN Janne   13 MAY 2003   -   Meris 200m Freestyle   200 Meris 400m Freestyle   210     MARTENS Lukas   27 DEC 2001   -   Meris 200m Freestyle   13 Meris 200m     MARTENS Lukas   27 DEC 2001   -   Meris 200m Freestyle   1633     MARTENS Lukas   27 DEC 2001   -   Meris 200m Freestyle   1633     MATZERATH Lucas   3 MAY 2000   -   Meris 200m Freestyle   1613     MINUTH Fynn   26 NOV 1997   -   Meris 200m Freestyle   161     MUFFELS Rob   8 DEC 1994   -   Meris 500m Freestyle   1532     MUHLETITNER Henning   15 JUL 1997   -   Meris 500m Freestyle   1532     OEVERMANN Thorben   20 MAY 1997   -   Meris 500m Freestyle   1532     PALM Yannick   16 MAR 2003 <td>LOTZ Gabriel</td> <td>24 JUN 1996</td> <td>-</td> <td>-</td> <td>24.22</td>	LOTZ Gabriel	24 JUN 1996	-	-	24.22
LUNGEN Gerrit 13 MAY 2003 - Mer's 200m Breaststroke 2.27   Mer's 200m Indvidual Medley 2.13   Mer's 200m Breaststroke 2.40   Mer's 200m Breaststroke 2.40   Mer's 200m Breaststroke 2.40   Mer's 200m Breaststroke 2.40   Mer's 200m Breaststroke 2.50   Mart Zensetyle 4.16   MARTENS Lukas 2.7 DEC 2001 - Mer's 200m Breaststroke 1.53   MARTENS Lukas 2.7 DEC 2001 - Mer's 200m Breaststroke 1.53   MATZERATH Lucas 3 MAY 2000 - Mer's 200m Breaststroke 1.53   MINUTH Fynn 2.6 NOV 1997 - Mer's 200m Breaststroke 1.20   MUFFELS Rob 8 DEC 1994 - Mer's 200m Breaststroke 1.53   MUFFELS Rob 8 DEC 1994 - Mer's 200m Freestyle 1.40   MUHLEITNER Henning 15 JUL 1997 - Mer's 200m Freestyle 1.53   MUFFELS Rob 16 MAR 2003 - Mer's 200m Breaststroke 2.55   MUFFELS Rob 10 MAY 1997 - Mer's 200m Breaststroke 2.50		2.0011.000		•	53.21
LUNGEN Gerrit13 MAY 2003-Mer's 200m Breaststroke2.27 Mer's 200m Individual Mediey2.13 Mary 2001LUNGEN Janne13 MAY 2003-Mer's 200m Freestyle2.00 Mer's 200m Breaststroke2.16 Mer's 200m Breaststroke2.16 Mer's 200m BreastyleMARTENS Lukas27 DEC 2001-Mer's 200m Breastyle1.68 Mer's 200m Breastyle1.63 Mer's 200m BreastyleMARTENS Lukas27 DEC 2001-Mer's 200m Breastyle1.63 Mer's 200m Breastyle1.63 Mer's 200m BreastyleMATZERATH Lucas3 MAY 2000-Mer's 200m Breastyle1.63 Mer's 200m Breastyle2.61 Mer's 200m BreastyleMINUTH Fynn26 NOV 1997-Mer's 200m Breastyle2.61 Mer's 200m Breastyle1.63 Mer's 200m Breastyle1.63 Mer's 200m Breastyle1.63 Mer's 200m BreastyleMUFFELS Rob8 DEC 1994-Mer's 200m Breastyle1.53 Mer's 200m Breastyle1.63 Mer's 200m Breastyle1.				-	31.25
LUNGEN Janne   13 MAY 2003   -   Men's 2007 mindividual Mediey   2.13 Men's 2007 mindividual Mediey   4.49     Mark 2007   -   Men's 2007 mindividual Mediey   2.43     MARTENS Lukas   27 DEC 2001   -   Men's 2007 mindividual Mediey   2.13     MARTENS Lukas   27 DEC 2001   -   Men's 2007 mindividual Mediey   2.13     MARTENS Lukas   27 DEC 2001   -   Men's 2007 mindividual Mediey   2.13     MARTENS Lukas   27 DEC 2001   -   Men's 2007 mindividual Mediey   2.13     MATZERATH Lucas   3 MAY 2000   -   Men's 2007 mindividual Mediey   2.13     MUTH Fynn   26 NOV 1997   -   Men's 2007 mindividual Mediey   2.13     MUFFELS Rob   8 DEC 1994   -   Men's 2007 mindividual Mediey   2.13     MUFFELS Rob   8 DEC 1994   -   Men's 2007 mindividual Mediey   2.13     MUFFELS Rob   8 DEC 1994   -   Men's 2007 mindividual Mediey   2.13     MUTH Fynn   20 MAY 1997   -   Men's 2007 mindividual Mediey   2.14     MUHLLEITINER Henn	LUNGEN Gerrit	13 MAY 2003	-		2:27.02
LUNGEN Janne 13 MAY 2003 - Men's 200m Freestyle 240 Men's 200m Freestyle 215 Men's 200m Freestyle 216 Men's 200m Freestyle 216 Men's 200m Freestyle 1148 Men's 200m Freestyle 1159 MUTFELS Rob 8 DEC 1994 - Men's 200m Freestyle 1153 MUFFELS Rob 8 DEC 1994 - Men's 200m Freestyle 1153 OEVERMANN Thorben 20 MAY 1997 - Men's 200m Freestyle 1153 OEVERMANN Thorben 20 MAY 1997 - Men's 200m Freestyle 1153 OEVERMANN Thorben 20 MAY 1997 - Men's 200m Freestyle 1153 OEVERMANN Thorben 20 MAY 1997 - Men's 200m Freestyle 1153 OEVERMANN Thorben 20 MAY 1997 - Men's 200m Freestyle 1153 OEVERMANN Thorben 20 MAY 1997 - Men's 200m Freestyle 1153 OEVERMANN Thorben 20 MAY 1997 - Men's 200m Freestyle 1153 OEVERMANN Thorben 20 MAY 1997 - Men's 200m Freestyle 1153 OEVERMANN Thorben 20 MAY 1997 - Men's 200m Freestyle 1153 Men's 100m Freestyle 1153 MEn's 100m Breaststroke 225 Men's 100m Breaststroke 300 Men's 100m Freestyle 1153 Men's 100m Freestyle 1153 Men's 100m Freestyle 1101 Men's 100m Breestyle 1101 Men's 100m Freestyle 1101 Men's 100m Freestyle 1101 Men's 100m Breestyle 1101 Men's 1					2:13.28
LUNGEN Janne 13 MAY 2003 - Men's 2007 Freestyle 200 Men's 2007 Backstroke 215 Mart 2EN Lukas 27 DEC 2001 - Men's 2007 Backstroke 26 Men's 2007 Backstroke 153 MATZERATH Lucas 3 MAY 2000 - Men's 2007 Backstroke 159 MATZERATH Lucas 3 MAY 2000 - Men's 2007 Backstroke 25 MINUTH Fynn 26 NOV 1997 - Men's 2007 Breaststroke 215 MUFFELS Rob 8 DEC 1994 - Men's 2007 Breaststroke 159 MUFFELS Rob 8 DEC 1994 - Men's 2007 Breastyle 1533 OEVERMANN Thorben 20 MAY 1997 - Men's 2007 Freestyle 1533 OEVERMANN Thorben 20 MAY 1997 - Men's 2007 Freestyle 1533 OEVERMANN Thorben 20 MAY 1997 - Men's 2007 Freestyle 1533 OEVERMANN Thorben 20 MAY 1997 - Men's 2007 Freestyle 1533 OEVERMANN Thorben 20 MAY 1997 - Men's 2007 Freestyle 1533 OEVERMANN Thorben 20 MAY 1997 - Men's 2007 Freestyle 1533 OEVERMANN Thorben 20 MAY 1997 - Men's 2007 Freestyle 1533 OEVERMANN Thorben 20 MAY 1997 - Men's 2007 Freestyle 1533 OEVERMANN Thorben 20 MAY 1997 - Men's 2007 Freestyle 1533 OEVERMANN Thorben 20 MAY 1997 - Men's 2007 Freestyle 1533 OEVERMANN Thorben 20 MAY 1997 - Men's 2007 Freestyle 1533 OEVERMANN Thorben 20 MAY 1997 - Men's 2007 Freestyle 1533 OEVERMANN Thorben 20 DEC 1994 - Men's 2007 Freestyle 1533 OEVERMANN Thorben 20 DEC 1994 - Men's 2007 Freestyle 1533 Men's 1007 Breatstroke 2222 PASIEKA David 11 NOV 2003 - Men's 1007 Freestyle 1001 Men's 1007 Breatstroke 2225 PASIEKA David 11 NOV 2003 - Men's 1007 Freestyle 101 Men's 1007 Breatstroke 225 PASIEKA David 11 NOV 2003 - Men's 1007 Freestyle 101 Men's 1007 Breatstroke 1090 PIERRE-LOUIS Sebastian 11 JUL 200 - Men's 2007 Freestyle 101 Men's 1007 Breatstroke 225 PASIEKA David 11 NOV 2003 - Men's 1007 Breatstroke 225 PASIEKA David 11 NOV 2003 - Men's 1007 Breatstroke 225 PASIEKA David 11 NOV 2003 - Men's 1007 Breatstroke 226 Men's 1007 Breatstroke 226 Men's 1007 Breatstroke 226 Men's 1007 Breatstroke 226 Men's 2007 Butterfly 158 Men's 2007				-	4:49.93
Marx ENS Lukas 27 DEC 201 - Men's 400m Freestyle 215   MARTENS Lukas 27 DEC 201 - Men's 200m Freestyle 144   Marx ENS Lukas 27 DEC 201 - Men's 200m Freestyle 144   Men's 100m Backstroke 555 Men's 100m Backstroke 555   Marz ERATH Lucas 3 MAY 2000 - Men's 100m Backstroke 159   MINUTH Fynn 26 NOV 1997 - Men's 200m Freestyle 144   Muris 200m Freestyle 149 Men's 200m Breaststroke 255   MUFFELS Rob 8 DEC 1994 - Men's 200m Freestyle 153   MUHLLEITNER Henning 15 JUL 1997 - Men's 200m Freestyle 153   OEVERMANN Thorben 20 MAY 1997 - Men's 200m Freestyle 153   PALM Yannick 16 MAR 2003 - Men's 100m Freestyle 153   PALM Yannick 11 NOV 2003 - Men's 100m Freestyle 225   PALM Yannick 11 NOV 2003 - Men's 100m Freestyle 23   Men's 100m Freestyle 120 Men's 100m Freestyle 23   Men'	LUNGEN Janne	13 MAY 2003	-	-	2:00.35
MARTENS Lukas   27 DEC 2001   -   Men's 2000 Facestyle   1.48     MARTENS Lukas   27 DEC 2001   -   Men's 2000 Freestyle   1.535     Men's 1000 Freestyle   1.535   Men's 2000 Freestyle   1.535     MartzERATH Lucas   3 MAY 2000   -   Men's 2000 Freestyle   1.535     MINUTH Fynn   26 NOV 1997   -   Men's 2000 Freestyle   1.201     MUFFELS Rob   8 DEC 1994   -   Men's 2000 Freestyle   1.535     MUFFELS Rob   8 DEC 1994   -   Men's 2000 Freestyle   1.535     MUFFELS Rob   8 DEC 1994   -   Men's 2000 Freestyle   1.535     OEVERMANN Thorben   20 MAY 1997   -   Men's 1500m Freestyle   1.535     OEVERMANN Thorben   20 MAY 1997   -   Men's 50m Breeststroke   2.030     Men's 1000 Breeststroke   1.100   -   Men's 100m Freestyle   1.530     PALM Yannick   16 MAR 2003   -   Men's 50m Breeststroke   2.030     Men's 1000 Breeststroke   2.255   Men's 100m Freestyle   1.101   2.				•	4:15.53
MARTENS Lukas 27 DEC 2001 - Men's 200m Freestyle 148   Men's 1500m Freestyle 1533   MATZERATH Lucas 3 MAY 2000 - Men's 50m Backstroke 159   MATZERATH Lucas 3 MAY 2000 - Men's 50m Breestyle 161   MINUTH Fynn 26 NOV 1997 - Men's 200m Breestyle 161   MINUTH Fynn 26 NOV 1997 - Men's 200m Breestyle 153   MUFFELS Rob 8 DEC 1994 - Men's 100m Breestyle 153   MUHLLEITNER Henning 15 JUL 1997 - Men's 200m Freestyle 153   OEVERMANN Thorben 20 MAY 1997 - Men's 50m Breestyle 153   OEVERMANN Thorben 20 MAY 1997 - Men's 100m Breestyle 153   OEVERMANN Thorben 20 MAY 1997 - Men's 100m Breestyle 153   PALM Yannick 11 NOV 2003 - Men's 100m Breestyle 120   PASIEKA David 11 NOV 2003 - Men's 100m Breestyle 120   PASIEKA David 11 NOV 2003 - Men's 100m Breestyle 20   PASIEKA David					2:15.66
Meris 1500m Freestyle   15:35 Meris 100m Backstroke   15:35 Meris 100m Backstroke   15:35 Meris 100m Backstroke   15:35 Meris 200m Backstroke   15:35 Meris 200m Backstroke   15:99     MATZERATH Lucas   3 MAY 2000   -   Meris 50m Breaststroke   28   215     MINUTH Fynn   26 NOV 1997   -   Meris 200m Breestyle   149     MUFFELS Rob   8 DEC 1994   -   Meris 200m Freestyle   153     MUHLLEITNER Henning   15 JUL 1997   -   Meris 1500m Freestyle   153     OEVERMANN Thorben   20 MAY 1997   -   Meris 50m Freestyle   153     OEVERMANN Thorben   20 MAY 1997   -   Meris 1500m Freestyle   24     PALM Yannick   16 MAR 2003   -   Meris 100m Freestyle   100     Meris 1000 Freestyle   110   Meris 100m Freestyle   20   22     PALM Yannick   11 NOV 2003   -   Meris 100m Freestyle   100     Meris 100m Freestyle   100   Meris 100m Freestyle   100   100     Meris 100 Freestyle   100   Meris 100m Freestyle   100				Men's 50m Butterfly	26.58
Matzerath   Mark   Som   Mark   Som   Som <th< td=""><td>MARTENS Lukas</td><td>27 DEC 2001</td><td>-</td><td>Men's 200m Freestyle</td><td>1:48.98</td></th<>	MARTENS Lukas	27 DEC 2001	-	Men's 200m Freestyle	1:48.98
Matzerath Lucas   Mary 2000   Mary 2000   Mary 2000   Mary 2000   Mary 2000   Reaststroke   283     MINUTH Fynn   26 NOV 1997   Mary 2000   Freestyle   114     MUFFELS Rob   8 DEC 1994   -   Men's 1000 Breaststroke   31532     MUHFELS Rob   8 DEC 1994   -   Men's 2000 Freestyle   1532     MUHLEITNER Henning   15 JUL 1997   -   Men's 5000 Freestyle   1532     OEVERMANN Thorben   20 MAY 1997   -   Men's 5000 Freestyle   1533     OEVERMANN Thorben   20 MAY 1997   -   Men's 5000 Freestyle   1533     PALM Yannick   16 MAR 2003   -   Men's 5000 Breaststroke   300     Men's 1000 Breaststroke   100   Men's 1000 Breaststroke   300   100     PASIEKA David   11 NOV 2003   -   Men's 1000 Breaststroke   100   100     Men's 1000 Breaststroke   1000   Backstroke   100   100   100   100   100   100   100   100   100   100   100   100 <td></td> <td></td> <td></td> <td>Men's 1500m Freestyle</td> <td>15:35.34</td>				Men's 1500m Freestyle	15:35.34
MATZERATH Lucas 3 MAY 2000 - Men's 50m Breaststroke 121   MINUTH Fynn 26 NOV 1997 - Men's 200m Breaststroke 121   MUFFELS Rob 8 DEC 1994 - Men's 200m Breestyle 355   MUHLLETINER Henning 15 JUL 1997 - Men's 200m Breestyle 1532   OEVERMANN Thorben 20 MAY 1997 - Men's 50m Freestyle 1532   OEVERMANN Thorben 20 MAY 1997 - Men's 50m Breaststroke 303   PALM Yannick 16 MAR 2003 - Men's 100m Breaststroke 106   PASIEKA David 11 NOV 2003 - Men's 100m Breaststroke 109   Men's 100m Breaststroke 120 Men's 100m Breaststroke 120 100   Men's 100m Breaststroke 120 - Men's 100m Breaststroke 120   PASIEKA David 11 NOV 2003 - Men's 100m Breaststroke 120   Men's 100m Backstroke 120 - Men's 100m Breestyle 123   Men's 100m Butterfly 505 506 100 100 100 100 100 100 100 100 <td></td> <td></td> <td></td> <td>Men's 100m Backstroke</td> <td>55.67</td>				Men's 100m Backstroke	55.67
MINUTH Fynn 26 NOV 1997 - Men's 100m Breaststroke 2:15   MUFFELS Rob 26 NOV 1997 - Men's 200m Freestyle 1:49   MUFFELS Rob 8 DEC 1994 - Men's 200m Freestyle 1:53   MUHLLEITNER Henning 15 JUL 1997 - Men's 500m Freestyle 1:53   OEVERMANN Thorben 20 MAY 1997 - Men's 500m Freestyle 24   PALM Yannick 16 MAR 2003 - Men's 100m Breaststroke 1:00   Men's 200m Breaststroke 1:00 Men's 100m Freestyle 1:01   PALM Yannick 16 MAR 2003 - Men's 100m Breaststroke 1:00   Men's 100m Breaststroke 1:00 Men's 100m Breaststroke 1:00   PASIEKA David 11 NOV 2003 - Men's 100m Backstroke 1:00   Men's 100m Backstroke 1:00 Men's 100m Backstroke 1:00   PIERRE-LOUIS Sebastian 11 JUL 2000 - Men's 100m Backstroke 1:00   Men's 100m Butterfly 35 35 36 36 36 36   PIERRE-LOUIS Sebastian 11 JUL 2000 - Men's 100m Butt				Men's 200m Backstroke	1:59.92
MINUTH Fynn26 NOV 1997Mer's 200m Breaststroke2:15MINUTH Fynn26 NOV 1997Mer's 200m Freestyle1:49 Mer's 200m Freestyle1:49 Mer's 200m ButterflyMUFFELS Rob8 DEC 1994-Mer's 200m Butterfly1:57 Mer's 200m Freestyle1:532 Mer's 200m Freestyle1:532 Mer's 200m Freestyle1:532 Mer's 100m Freestyle1:532 Mer's 100m Freestyle1:535 Mer's 100m Freestyle2:4 Mer's 100m Freestyle2:4 Mer's 100m Freestyle2:4 Mer's 200m Breaststroke3:0 Mer's 200m Breaststroke<	MATZERATH Lucas	3 MAY 2000	-	Men's 50m Breaststroke	28.03
MINUTH Fynn26 NOV 1997 26 NOV 1997 Hurks 400m FreestyleMen's 200m Freestyle 400m Freestyle1.49 400m FreestyleMUFFELS Rob8 DEC 1994-Men's 200m Butterfly1.53 1.53 Men's 200m Freestyle1.53 1.53MUHLLEITNER Henning15 JUL 1997-Men's 200m Freestyle1.53 1.53OEVERMANN Thorben20 MAY 1997-Men's 50m Freestyle2.4 4.6PALM Yannick16 MAR 2003-Men's 50m Breaststroke3.0 Men's 100m Breaststroke3.0 4.0PASIEKA David11 NOV 2003-Men's 50m Breaststroke1.06 Men's 100m Breaststroke1.09 4.0PIERRE-LOUIS Sebastian11 JUL 2000-Men's 50m Freestyle2.3 Men's 100m Breaststroke3.0 4.0PINNEKER Daniel24 JAN 1999-Men's 200m Breestyle1.54 Men's 100m Butterfly5.7 4.0RAZETO Luisa Marie20 DEC 1992-Women's 100m Freestyle1.54 Men's 100m Butterfly1.58 4.0RAZETO Stefano8 MAR 1986-Women's 50m Breestyle2.6 Wen's 50m Butterfly2.7 4.0ROAS Johanna2 SEP 1993-Women's 50m Freestyle2.5ROAS Johanna2 SEP 1993-Women's 50m Freestyle2.5PINNEKER202.51.00 4.02.52.5Maria Son Butterfly2.72.52.52.5MAR 19862.02.51.53.53.5Maria Son Butterfly1.53.53.53.5Maria				Men's 100m Breaststroke	1:01.08
Men's 400m Freestyle 3:55 Men's 200m Butterfly 11:57 MUFFELS Rob 8 DEC 1994 - Men's 1500m Freestyle 15:32 MUHLLEITNER Henning 15 JUL 1997 - Men's 200m Freestyle 15:35 OEVERMANN Thorben 20 MAY 1997 - Men's 50m Freestyle 24 PALM Yannick 16 MAR 2003 - Men's 50m Breaststroke 30 Men's 100m Breaststroke 2:25 PASIEKA David 11 NOV 2003 - Men's 100m Freestyle 1:01 Men's 100m Breaststroke 1:09 PIERRE-LOUIS Sebastian 11 JUL 2000 - Men's 50m Freestyle 23 Men's 100m Breestyle 23 Men's 100m Breestyle 23 Men's 100m Breestyle 23 Men's 100m Breestyle 23 Men's 100m Freestyle 20 Men's 100m Breestyle 1:01 Men's 100m Breestyle 23 Men's 100m Freestyle 1:01 Men's 100m Breestyle 23 Men's 100m Freestyle 30 Men's 100m Freestyle 30 Men's 100m Breestyle 30 Men's 100m Butterfly 35 Men's 200m Butterfly 1:58 RAZETO Luisa Marie 20 DEC 1992 - Women's 100m Freestyle 1:00 Women's 50m Butterfly 37 RAZETO Stefano 8 MAR 1986 - Men's 50m Breestyle 22 ROAS Johanna 2 SEP 1993 - Women's 50m Freestyle 25				Men's 200m Breaststroke	2:15.77
MuFFELS Rob   8 DEC 1994   -   Men's 200m Butterfly   1:57     MUFLLEITNER Henning   15 JUL 1997   -   Men's 1500m Freestyle   15:32     MUHLLEITNER Henning   15 JUL 1997   -   Men's 200m Freestyle   15:35     OEVERMANN Thorben   20 MAY 1997   -   Men's 50m Freestyle   24     PALM Yannick   16 MAR 2003   -   Men's 50m Breaststroke   30     PALM Yannick   11 NOV 2003   -   Men's 100m Breaststroke   225     PASIEKA David   11 NOV 2003   -   Men's 100m Breaststroke   20     PIERRE-LOUIS Sebastian   11 JUL 2000   -   Men's 100m Backstroke   109     Men's 100m Streestyle   500   Men's 100m Breestyle   50     PINNEKER Daniel   24 JAN 1999   -   Men's 200m Freestyle   159     RAZETO Luisa Marie   20 DEC 1992   -   Women's 100m Butterfly   158     RAZETO Stefano   8 MAR 1986   -   Women's 50m Butterfly   26     Women's 50m Butterfly   158   26   Men's 200m Freestyle   1	MINUTH Fynn	26 NOV 1997	-	Men's 200m Freestyle	1:49.21
MUFFELS Rob8 DEC 1994-Men's 1500m Freestyle15.32MUHLLEITNER Henning15 JUL 1997-Men's 200m Freestyle15.05OEVERMANN Thorben20 MAY 1997-Men's 50m Freestyle24PALM Yannick16 MAR 2003-Men's 50m Breaststroke30PALM Yannick16 MAR 2003-Men's 100m Breaststroke30PASIEKA David11 NOV 2003-Men's 100m Breaststroke225PASIEKA David11 JUL 2000-Men's 100m Breestyle101Men's 100m Breaststroke109Men's 100m Breestyle23PIERRE-LOUIS Sebastian11 JUL 2000-Men's 100m Breestyle20PINNEKER Daniel24 JAN 1999-Men's 200m Breestyle50Men's 200 Butterfly53Men's 100m Butterfly5350RAZETO Luisa Marie20 DEC 1992-Women's 100m Freestyle100RAZETO Stefano8 MAR 1986-Men's 50m Butterfly24ROAS Johanna2 SEP 1993-Women's 50m Breestyle25ROAS Johanna2 SEP 1993-Women's 50m Freestyle25				Men's 400m Freestyle	3:55.29
MUHLLEITNER Henning15 JUL 1997-Men's 200m Freestyle1:50 Men's 1500m FreestyleOEVERMANN Thorben20 MAY 1997-Men's 50m Freestyle24PALM Yannick16 MAR 2003-Men's 50m Breaststroke300 Men's 100m Freestyle300 Men's 100m Freestyle300 Men's 100m Freestyle300 Men's 100m Butterfly300 Men's 200m Butterfly300 Men's 200m Butterfly300 Men's 200m Butterfly300 Men's 200m Som Butterfly300 Men's 50m Butterfly<				Men's 200m Butterfly	1:57.70
Men's 1500m Freestyle   15:35     OEVERMANN Thorben   20 MAY 1997   Men's 50m Freestyle   24     PALM Yannick   16 MAR 2003   Men's 50m Breaststroke   30     Men's 100m Breaststroke   106   30     Men's 100m Breaststroke   106     Men's 200m Breaststroke   225     PASIEKA David   11 NOV 2003   Men's 100m Breaststroke   109     PIERRE-LOUIS Sebastian   11 JUL 2000   Men's 100m Breestyle   109     PINNEKER Daniel   24 JAN 1999   Men's 100m Butterfly   26     Men's 100m Butterfly   26   Men's 100m Butterfly   57     PINNEKER Daniel   24 JAN 1999   Men's 200m Freestyle   1:54     Men's 100m Butterfly   53   50   Men's 100m Butterfly   53     RAZETO Luisa Marie   20 DEC 1992   Women's 100m Freestyle   1:00   1:00     RAZETO Stefano   8 MAR 1986   Men's 50m Butterfly   24   24     RAZETO Stefano   8 MAR 1986   Men's 50m Butterfly   24   24     RAS Johanna   2 SEP 1993   Women'	MUFFELS Rob	8 DEC 1994	-	Men's 1500m Freestyle	15:32.89
OEVERMANN Thorben20 MAY 1997-Men's 50m Freestyle24PALM Yannick16 MAR 2003-Men's 50m Breaststroke30Men's 100m Breaststroke106Men's 200m Breaststroke2:25PASIEKA David11 NOV 2003-Men's 100m Freestyle1:01Men's 200m Breaststroke1:09Men's 100m Breestyle1:09PIERRE-LOUIS Sebastian11 JUL 2000-Men's 50m Breestyle23Men's 50m Breestyle50Men's 100m Breestyle50Men's 100m Breestyle50Men's 100m Breestyle50Men's 100m Breestyle24JAN 1999Men's 200m Butterfly26Men's 100m Butterfly53Men's 100m Butterfly53PINNEKER Daniel20 DEC 1992-Women's 200m Butterfly1:58RAZETO Luisa Marie20 DEC 1992-Women's 50m Butterfly27RAZETO Stefano8 MAR 1986-Men's 50m Backstroke26Men's 50m Butterfly24242525ROAS Johanna2 SEP 1993-Women's 50m Freestyle25	MUHLLEITNER Henning	15 JUL 1997	-	Men's 200m Freestyle	1:50.12
PALM Yannick16 MAR 2003Men's 50m Breaststroke30 Men's 100m BreaststrokePASIEKA David11 NOV 2003Men's 200m Breaststroke2:25 Men's 100m FreestylePASIEKA David11 NOV 2003Men's 100m Freestyle1:01 Men's 100m BackstrokePIERRE-LOUIS Sebastian11 JUL 2000Men's 50m Freestyle2:3 Men's 100m FreestylePIERRE-LOUIS Sebastian11 JUL 2000Men's 50m Freestyle2:3 Men's 100m FreestylePIERRE-LOUIS Sebastian12 JUL 2000Men's 50m Breestyle2:3 Men's 100m FreestylePINNEKER Daniel24 JAN 1999Men's 200m Freestyle5:7 Men's 200m ButterflyPINNEKER Daniel20 DEC 1992Men's 100m Butterfly1:58 Men's 100m ButterflyRAZETO Luisa Marie20 DEC 1992Women's 50m Butterfly1:50 Men's 50m ButterflyRAZETO Stefano8 MAR 1986Men's 50m Backstroke26 Men's 50m ButterflyROAS Johanna2 SEP 1993Women's 50m Freestyle25				Men's 1500m Freestyle	15:35.06
Men's 100m Breaststroke1:06 Men's 200m BreaststrokePASIEKA David11 NOV 2003-Men's 100m FreestylePIERRE-LOUIS Sebastian11 JUL 2000-Men's 50m FreestylePIERRE-LOUIS Sebastian11 JUL 2000-Men's 50m FreestylePINNEKER Daniel24 JAN 1999-Men's 200m ButterflyPINNEKER Daniel20 DEC 1992-Women's 100m ButterflyRAZETO Luisa Marie20 DEC 1992-Women's 50m ButterflyRAZETO Stefano8 MAR 1986-Men's 50m BackstrokeRAZETO Stefano8 MAR 1986-Men's 50m BackstrokeROAS Johanna2 SEP 1993-Women's 50m FreestyleROAS Johanna2 SEP 1993-Women's 50m Freestyle	OEVERMANN Thorben	20 MAY 1997	-	Men's 50m Freestyle	24.60
PASIEKA David11 NOV 2003-Men's 200m Breaststroke2:25PASIEKA David11 NOV 2003-Men's 100m Freestyle1:01PIERRE-LOUIS Sebastian11 JUL 2000-Men's 50m Freestyle23Men's 100m Freestyle50Men's 100m Freestyle50PIERRE Daniel24 JAN 1999-Men's 200m Freestyle53PINNEKER Daniel20 DEC 1992-Men's 200m Freestyle1:54Men's 200m Butterfly53Men's 200m Butterfly53RAZETO Luisa Marie20 DEC 1992-Women's 100m Freestyle1:00RAZETO Stefano8 MAR 1986-Men's 50m Butterfly24ROAS Johanna2 SEP 1993-Women's 50m Freestyle25	PALM Yannick	16 MAR 2003	-	Men's 50m Breaststroke	30.97
PASIEKA David11 NOV 2003-Men's 100m Freestyle1:01 Men's 100m BackstrokePIERRE-LOUIS Sebastian11 JUL 2000-Men's 50m Freestyle23 Men's 50m Freestyle23 Men's 100m Freestyle23 Men's 100m Freestyle50 Men's 50m Butterfly26 Men's 100m Butterfly50 Men's 50m Butterfly50 Men's 100m Butterfly57PINNEKER Daniel24 JAN 1999-Men's 200m Freestyle1:54 Men's 100m Butterfly53 Men's 200m Butterfly53 Men's 200m Butterfly53 Men's 200m Butterfly53 Men's 200m Butterfly1:58 Men's 50m Butterfly1:58 Men's 50m Butterfly1:00 Momen's 50m Butterfly27 Momen's 50m Butterfly27 Men's 50m Butterfly27 Men's 50m Butterfly24 Men's 50m Butterfly27 Men's 50m Butterfly24 Men's 50m Freestyle25 M				Men's 100m Breaststroke	1:06.83
Men's 100m Backstroke1:09PIERRE-LOUIS Sebastian11 JUL 2000-Men's 50m Freestyle23Men's 100m Freestyle50Men's 50m Butterfly26Men's 50m Butterfly26Men's 100m Butterfly57PINNEKER Daniel24 JAN 1999-Men's 200m Freestyle1:54Men's 200m Butterfly53Men's 200m Butterfly53Men's 200m Butterfly1:581:001:58RAZETO Luisa Marie20 DEC 1992-Women's 100m Freestyle1:00Women's 50m Butterfly27261:00RAZETO Stefano8 MAR 1986-Men's 50m Backstroke26ROAS Johanna2 SEP 1993-Women's 50m Freestyle25				Men's 200m Breaststroke	2:25.11
PIERRE-LOUIS Sebastian11 JUL 2000-Men's 50m Freestyle23 Men's 100m Freestyle50 Men's 50m Butterfly26 Men's 50m Butterfly26 Men's 50m Butterfly26 Men's 100m Butterfly57 57PINNEKER Daniel24 JAN 1999-Men's 200m Freestyle1:54 Men's 100m Butterfly53 Men's 200m Butterfly53 Men's 200m Butterfly53 Men's 200m Butterfly53 Men's 200m Butterfly1:58 S0 Men's 200m Butterfly1:58 S0 Men's 200m Butterfly1:59 S0 Men's 50m Butterfly1:00 S0 Men's 50m Butterfly27 S0 S0 Men's 50m Butterfly27 S0 S0 Men's 50m Butterfly26 S0 Men's 50m Butterfly26 S0 S0 Men's 50m Butterfly26 S0 S0 Men's 50m Butterfly26 S0 S0 S0 S0 Men's 50m Butterfly26 S0 S0 Men's 50m Butterfly26 S0 <td>PASIEKA David</td> <td>11 NOV 2003</td> <td>-</td> <td>-</td> <td>1:01.96</td>	PASIEKA David	11 NOV 2003	-	-	1:01.96
Men's 100m Freestyle 50 Men's 50m Butterfly 26 Men's 50m Butterfly 57 Men's 100m Butterfly 57 Men's 200m Freestyle 1:54 Men's 100m Butterfly 53 Men's 200m Butterfly 1:58 Men's 200m Butterfly 1:58 Men's 200m Butterfly 27 RAZETO Luisa Marie 20 DEC 1992 - Women's 100m Freestyle 1:00 Women's 50m Butterfly 27 RAZETO Stefano 8 MAR 1986 - Men's 50m Backstroke 26 Men's 50m Butterfly 24 ROAS Johanna 2 SEP 1993 - Women's 50m Freestyle 25					1:09.04
Men's 50m Butterfly26 Men's 100m ButterflyPINNEKER Daniel24 JAN 1999-Men's 200m Freestyle1:54 Men's 200m ButterflyRAZETO Luisa Marie20 DEC 1992-Women's 200m Butterfly1:58 Men's 200m ButterflyRAZETO Stefano8 MAR 1986-Men's 50m Butterfly27 Men's 50m ButterflyRAZETO Stefano2 SEP 1993-Women's 50m Butterfly24 Men's 50m ButterflyROAS Johanna2 SEP 1993-Women's 50m Freestyle25	PIERRE-LOUIS Sebastian	11 JUL 2000	-	-	23.40
PINNEKER Daniel24 JAN 1999-Men's 100m Butterfly57PINNEKER Daniel24 JAN 1999-Men's 200m Freestyle1:54Men's 100m Butterfly53Men's 200m Butterfly53Men's 200m Butterfly1:58Men's 200m Butterfly1:58RAZETO Luisa Marie20 DEC 1992-Women's 100m Freestyle1:00RAZETO Stefano8 MAR 1986-Men's 50m Butterfly27RAZETO Stefano2 SEP 1993-Women's 50m Butterfly24ROAS Johanna2 SEP 1993-Women's 50m Freestyle25				,	50.86
PINNEKER Daniel24 JAN 1999-Men's 200m Freestyle1:54 Men's 100m ButterflyRAZETO Luisa Marie20 DEC 1992-Women's 200m Butterfly1:58 Men's 200m ButterflyRAZETO Stefano8 MAR 1986-Men's 50m Butterfly27 Men's 50m ButterflyRAZETO Stefano8 MAR 1986-Men's 50m Butterfly24 Men's 50m ButterflyRAS Johanna2 SEP 1993-Women's 50m Freestyle25					26.20
Men's 100m Butterfly53 Men's 200m Butterfly53 Men's 200m ButterflyRAZETO Luisa Marie20 DEC 1992-Women's 100m Freestyle1:00 Women's 50m ButterflyRAZETO Stefano8 MAR 1986-Men's 50m Backstroke Men's 50m Butterfly26 Men's 50m ButterflyROAS Johanna2 SEP 1993-Women's 50m Freestyle25					57.91
Men's 200m Butterfly 1:58   RAZETO Luisa Marie 20 DEC 1992 - Women's 100m Freestyle 1:00   Women's 50m Butterfly 27   RAZETO Stefano 8 MAR 1986 - Men's 50m Butterfly 27   ROAS Johanna 2 SEP 1993 - Women's 50m Freestyle 26	PINNEKER Daniel	24 JAN 1999	-	-	1:54.34
RAZETO Luisa Marie 20 DEC 1992 - Women's 100m Freestyle 1:00   Women's 50m Butterfly 27   RAZETO Stefano 8 MAR 1986 - Men's 50m Butterfly 26   Men's 50m Butterfly 24   ROAS Johanna 2 SEP 1993 - Women's 50m Freestyle 25				-	53.69
KAZETO Stefano8 MAR 1986Women's 50m Butterfly27RAZETO Stefano8 MAR 1986Men's 50m Backstroke26Men's 50m Butterfly24ROAS Johanna2 SEP 1993Women's 50m Freestyle25	DAZETO Luizz M				1:58.70
RAZETO Stefano   8 MAR 1986   -   Men's 50m Backstroke   26     Men's 50m Butterfly   24     ROAS Johanna   2 SEP 1993   -   Women's 50m Freestyle   25	RAZE I O LUISA MARIE	20 DEC 1992	-	-	1:00.58
Men's 50m Butterfly24ROAS Johanna2 SEP 1993-Women's 50m Freestyle25				-	27.75
ROAS Johanna 2 SEP 1993 - Women's 50m Freestyle 25	RAZEIU STETANO	8 MAR 1986	-		26.17
	ROAS Jahanna	0.055.4000		2	24.21
vvomen's 100m Freestyle 55	RUAS Jonanna	2 SEP 1993	-	•	25.86
•				-	55.43 2:04.07

Official Timekeeping by Omega

Report Created by OMEGA 9 OCT 17:33

SWM------\_\_32A 1.0

农夫山泉 NONGFU SPRING

Salonpas



speedo

NIEMNA HOUSE





Page 2/3





NAT	Date of Birth	Height m / ft in	Event	Entry Time
			Women's 50m Backstroke	28.40
SCHINDLER Jette Helene	17 SEP 2006	-	Women's 100m Breaststroke	1:24.30
			Women's 400m Individual Medley	5:56.14
SCHMIDTKE Aliena	20 NOV 1992	-	Women's 50m Freestyle	26.10
			Women's 50m Butterfly	25.77
			Women's 100m Butterfly	58.89
SCHNELL Sonke	21 OCT 2007	-	Men's 400m Freestyle	4:56.91
SCHWINGENSCHLOGL Fabian	15 AUG 1991	-	Men's 50m Breaststroke	27.29
			Men's 100m Breaststroke	1:00.11
STEINHAGEN Erik	11 OCT 1989	-	Men's 50m Breaststroke	28.66
			Men's 100m Breaststroke	1:04.17
TAUBE Karolin	2 DEC 1991	-	Women's 50m Backstroke	31.33
			Women's 100m Backstroke	1:06.99
			Women's 200m Backstroke	2:26.89
TEKIDIS Vasileios	3 JUL 2000	-	Men's 1500m Freestyle	16:27.90
TISCHBIER Jan	11 MAY 1996	-	Men's 50m Backstroke	29.13
			Men's 50m Butterfly	27.39
TITZE Julia	12 AUG 2001	-	Women's 50m Breaststroke	33.18
			Women's 200m Individual Medley	2:19.24
			Women's 400m Individual Medley	4:58.87
WEIDNER Franziska	8 MAY 1996	-	Women's 50m Freestyle	26.31
			Women's 100m Freestyle	55.49
			Women's 200m Freestyle	2:02.96
			Women's 100m Breaststroke	1:11.35
WIESNER Andreas	30 JUL 1994	-	Men's 100m Backstroke	55.53
			Men's 200m Backstroke	1:59.77
			Men's 200m Individual Medley	2:04.72
WROBEL Olivia	8 FEB 1998	-	Women's 50m Butterfly	27.13
			Women's 100m Butterfly	1:02.19
ZACHENHUBER Amelie	21 MAY 2004	-	Women's 50m Freestyle	25.18
			Women's 50m Backstroke	28.76
			Women's 50m Butterfly	27.00
ZIEMANN Max	18 JUN 1994	-	Men's 50m Breaststroke	27.88
			Men's 100m Breaststroke	1:01.76
			Men's 50m Butterfly	25.26
ZOBEL Marius	18 NOV 1999	-	Men's 50m Freestyle	23.75
			Men's 100m Freestyle	50.73
			Men's 200m Freestyle	1:49.02
			Men's 400m Freestyle	4:01.92







As of WED 9 OCT 2019

AT	Date of Birth	Height m / ft in	Event	Entry Time
ZE - Czech Republic				
CHELBERG Robert	17 AUG 1999	-	Men's 50m Freestyle	24.76
			Men's 100m Freestyle	54.05
			Men's 50m Butterfly	27.93
ELHENICKA Martina	10 OCT 1993	1.74 / 5'9"	Women's 50m Freestyle	27.57
			Women's 100m Freestyle	1:00.81
			Women's 400m Freestyle	4:20.13
			Women's 800m Freestyle	8:54.29
			Women's 400m Individual Medley	5:12.52
FRANTA Tomas	18 APR 1998	1.87 / 6'2"	Men's 50m Backstroke	25.42
			Men's 100m Backstroke	54.16
			Men's 200m Backstroke	2:00.22
GEMOV Ondrej	12 JUN 1999	-	Men's 200m Freestyle	1:56.79
j			Men's 400m Freestyle	3:58.62
			Men's 50m Butterfly	25.49
			Men's 100m Butterfly	55.44
			Men's 200m Butterfly	1:58.53
HORSKA Kristyna	30 SEP 1997	1.68 / 5'6"	Women's 50m Freestyle	28.16
Hereivitaidyna		1.00700	Women's 100m Breaststroke	1:10.88
			Women's 200m Breaststroke	2:31.17
			Women's 200m Individual Medley	2:15.22
			Women's 200m Individual Medley	4:48.9
	7 APR 1994	1.95 / 6'5"	,	4.48.96
JANECEK Pavel	7 APR 1994	1.95/05	Men's 200m Freestyle	
			Men's 400m Freestyle	4:09.0
			Men's 200m Butterfly	1:59.60
			Men's 200m Individual Medley	2:03.78
JEZBERA Filip	27 SEP 2002	-	Men's 50m Backstroke	28.0
			Men's 100m Backstroke	59.23
			Men's 200m Backstroke	2:08.1
LAHODA Jakub	10 MAR 2000	-	Men's 50m Freestyle	26.99
			Men's 200m Freestyle	1:54.87
			Men's 400m Freestyle	4:14.58
			Men's 200m Individual Medley	2:02.88
			Men's 400m Individual Medley	4:27.37
LUDVIK David	5 AUG 2002	-	Men's 50m Backstroke	27.92
			Men's 100m Backstroke	58.84
			Men's 200m Backstroke	2:04.2
			Men's 400m Individual Medley	4:37.97
LUDVIK Tomas	31 AUG 1999	1.81 / 5'11"	Men's 100m Freestyle	54.87
			Men's 200m Freestyle	1:54.43
			Men's 100m Backstroke	57.50
			Men's 200m Backstroke	2:00.72
			Men's 200m Individual Medley	2:09.73
MATOSKOVA Katerina	8 JAN 2001	-	Women's 100m Freestyle	1:00.62
			Women's 400m Freestyle	4:33.62
			Women's 50m Backstroke	31.18
			Women's 100m Backstroke	1:05.48
			Women's 200m Backstroke	2:20.5
			Women's 50m Butterfly	29.64
SEEMANOVA Barbora	1 APR 2000	1.70 / 5'7"	Women's 50m Freestyle	25.14
			Women's 100m Freestyle	54.19

Official Timekeeping by Omega Report Created by OMEGA 9 OCT 17:33

SWM------\_\_32A 1.0

农夫山泉 NONGFU SPRING







VIENNA HOUSE ANDEL'S









NAT	Date of Birth	Height m / ft in	Event	Entry Time
			Women's 400m Freestyle	4:09.73
SMRCEK Ondrej	21 MAR 2002	-	Men's 200m Freestyle	1:57.44
			Men's 400m Freestyle	4:10.82
			Men's 50m Butterfly	26.19
			Men's 100m Butterfly	57.20
			Men's 200m Butterfly	2:06.75
STEMBERK Jakub	12 OCT 2001	-	Men's 200m Freestyle	1:50.07
			Men's 400m Freestyle	3:56.17
			Men's 200m Individual Medley	2:03.75
SVECENA Lucie	21 AUG 1997	1.75 / 5'9"	Women's 50m Butterfly	26.90
			Women's 100m Butterfly	59.75
			Women's 200m Butterfly	2:14.85







NAT	Date of Birth	Height m / ft in	Event	Entry Time
DEN - Denmark				
BECKMANN Emilie	4 FEB 1997	-	Women's 50m Freestyle	26.00
			Women's 50m Butterfly	25.72
			Women's 100m Butterfly	58.40
BJERG Tobias	21 APR 1998	-	Men's 50m Breaststroke	27.08
			Men's 100m Breaststroke	59.17
			Men's 50m Butterfly	24.47
KROYER Marcus	3 JAN 1997	-	Men's 100m Freestyle	50.85
			Men's 200m Freestyle	1:49.30
MIKKELSEN Amalie	15 MAY 1997	-	Women's 50m Butterfly	26.47
			Women's 100m Butterfly	59.63
RYSGAARD Mathias Zander	12 JUL 1998	-	Men's 100m Freestyle	49.30
			Men's 200m Freestyle	1:49.61
SCHRODER Matilde	23 MAR 1996	-	Women's 50m Breaststroke	31.23
			Women's 100m Breaststroke	1:08.38







As of WED 9 OCT 2019

AT	Date of Birth	Height m / ft in	Event	Entry Time
SP - Spain				
BELMONTE Mireia	10 NOV 1990	1.70 / 5'7"	Women's 200m Freestyle	2:00.83
			Women's 400m Freestyle	4:06.81
			Women's 800m Freestyle	8:24.28
			Women's 100m Backstroke	1:11.81
			Women's 200m Backstroke	2:25.11
			Women's 200m Butterfly	2:10.63
			Women's 200m Individual Medley	2:14.41
			Women's 400m Individual Medley	4:34.47
CHACON MATEOS F.J.	25 MAR 1999	-	Men's 200m Freestyle	1:50.66
			Men's 100m Breaststroke	
			Men's 50m Butterfly	25.65
			Men's 100m Butterfly	54.41
			Men's 200m Butterfly	1:58.10
			Men's 200m Individual Medley	1.00.10
de CELIS MONTALBAN	18 JAN 2000	_	Men's 50m Freestyle	23.28
de OELIO MONTALDAN	10 3414 2000		Men's 100m Freestyle	50.13
			Men's 200m Freestyle	1:50.54
			-	3:56.09
	22 SED 4008	1.82 / 6'0"	Men's 400m Freestyle	
ESCRITS Albert	22 SEP 1998	1.82/60	Men's 200m Freestyle	1:56.75
			Men's 400m Freestyle	3:56.06
	0 11 11 1 00 1		Men's 1500m Freestyle	15:10.78
GARCIA URZAINQUI Marina	6 JUN 1994	1.66 / 5'5"	Women's 50m Freestyle	26.99
			Women's 50m Breaststroke	31.72
			Women's 100m Breaststroke	1:07.55
			Women's 200m Breaststroke	2:23.36
			Women's 200m Individual Medley	2:18.83
PEREZ BLANCO Jimena	22 AUG 1997	1.69 / 5'7"	Women's 200m Freestyle	2:06.05
			Women's 400m Freestyle	4:14.44
			Women's 800m Freestyle	8:32.38
			Women's 100m Backstroke	1:11.76
			Women's 200m Backstroke	2:23.99
			Women's 200m Butterfly	2:16.30
			Women's 200m Individual Medley	2:20.36
			Women's 400m Individual Medley	4:42.32
PONS Joanllu	9 DEC 1996	1.70 / 5'7"	Men's 400m Freestyle	3:58.58
			Men's 100m Butterfly	56.47
			Men's 200m Butterfly	1:58.28
			Men's 400m Individual Medley	4:13.30
PUJADAS Julia	15 OCT 2001	-	Women's 50m Freestyle	26.74
			Women's 200m Freestyle	2:01.06
			Women's 100m Butterfly	1:02.60
			Women's 200m Butterfly	2:11.72
			Women's 200m Individual Medley	2:18.19
SEGURA Juan	18 AUG 1994	-	Men's 50m Freestyle	22.64
			Men's 100m Freestyle	50.12
			Men's 50m Backstroke	25.03
			Men's 100m Backstroke	54.52
VALL MONTERO Jessica	22 NOV 1988	1.64 / 5'5"	Women's 50m Breaststroke	30.89
			Women's 100m Breaststroke	1:06.58
			Women's 200m Breaststroke	2:23.02
				2.20.02

Official Timekeeping by Omega

SWM-------\_32A 1.0

农夫山泉 NONGFU SPRING







VIENNA HOUSE ANDEL'S





Page 1/2





ΝΑΤ	Date of Birth	Height m / ft in	Event	Entry Time
			Women's 100m Butterfly Women's 200m Butterfly	1:03.03 2:14.49
ZAMORANO SANZ Africa	11 JAN 1998	1.69 / 5'7"	Women's 200m Butterny Women's 400m Freestyle	4:13.63
			Women's 100m Backstroke	1:01.61
			Women's 200m Backstroke	2:09.60
			Women's 50m Butterfly	28.16
			Women's 200m Individual Medley	2:14.44







NAT	Date of Birth	Height m / ft in	Event	Entry Time
EST - Estonia				
KORNET Diana	21 AUG 2002	-	Women's 50m Freestyle	
			Women's 50m Backstroke	
			Women's 50m Butterfly	
			Women's 100m Butterfly	
			Women's 200m Individual Medley	
ORAV Patrick	28 FEB 2004	-	Men's 50m Freestyle	
			Men's 200m Freestyle	
			Men's 50m Breaststroke	
			Men's 50m Butterfly	
			Men's 100m Butterfly	
TAMMIS Tristan	12 MAR 2004	-	Men's 50m Freestyle	
			Men's 50m Backstroke	
			Men's 100m Backstroke	
			Men's 200m Backstroke	
			Men's 50m Butterfly	
TSOPP Tristan	17 JUN 2004	-	Men's 50m Backstroke	
			Men's 100m Backstroke	
			Men's 200m Backstroke	

Legend:						]
- Informa	ation not available					
		Off	icial Timekeeping	by Omega		
SWM	32A 1.0	Repor	t Created by OMEGA	9 OCT 17:33		Page 1/1
Salonpas	农夫山泉 NONGFU SPRING	$\Omega$ OMEGA	speedo	NIEMMA HOUSE ANDEL'S	a	<b>be</b> Sports Metropolis





NAT	Date of Birth	Height m / ft in	Event	Entry Time
FAR - Faroe Islands JOENSEN Signhild	14 NOV 2000	-	Women's 50m Backstroke Women's 100m Backstroke Women's 200m Backstroke	29.54 1:03.01 2:15.84







NAT	Date of Birth	Height m / ft in	Event	Entry Time
FRA - France				
AUBRY David	8 NOV 1996	1.74 / 5'9"	Men's 200m Freestyle	1:53.64
			Men's 400m Freestyle	3:47.06
			Men's 1500m Freestyle	14:44.72
GROUSSET Maxime	24 APR 1999	-	Men's 50m Freestyle	21.86
			Men's 100m Freestyle	49.09
			Men's 200m Freestyle	1:53.45
JOLY Damien	4 JUN 1992	1.88 / 6'2"	Men's 200m Freestyle	1:54.96
			Men's 400m Freestyle	3:51.99
			Men's 1500m Freestyle	14:53.52
MIGNON Clement	21 JAN 1993	1.88 / 6'2"	Men's 50m Freestyle	21.93
			Men's 100m Freestyle	48.20
			Men's 200m Freestyle	
			Men's 50m Breaststroke	27.93
			Men's 100m Breaststroke	1:02.21
MULLER Aurelie	7 JUN 1990	1.69 / 5'7"	Women's 400m Freestyle	4:16.87
			Women's 800m Freestyle	8:43.84
NDOYE-BROUARD Yohann	29 NOV 2000	-	Men's 50m Backstroke	25.55
			Men's 100m Backstroke	53.80
			Men's 200m Backstroke	2:00.10
POTHAIN Jordan	14 OCT 1994	1.86 / 6'1"	Men's 100m Freestyle	49.67
			Men's 200m Freestyle	1:47.33
			Men's 400m Freestyle	3:50.59
RIHOUX Charles	7 MAR 1998	1.90 / 6'3"	Men's 50m Freestyle	23.66
			Men's 100m Freestyle	50.20
			Men's 200m Freestyle	1:57.10
			Men's 100m Butterfly	54.80
SALCZER Ladislas	20 DEC 2000	-	Men's 50m Backstroke	25.49
			Men's 100m Backstroke	55.31
			Men's 200m Backstroke	2:00.88







NAT	Date of Birth	Height m / ft in	Event	Entry Time
GER - Germany				
ELENDT Anna	4 SEP 2001	-	Women's 50m Breaststroke	30.93
			Women's 100m Breaststroke	1:08.06
KOHLER Angelina	12 NOV 2000	-	Women's 50m Butterfly	26.53
			Women's 100m Butterfly	57.85
WELLBROCK Florian	19 AUG 1997	1.91 / 6'3"	Men's 200m Freestyle	1:49.18
			Men's 400m Freestyle	3:45.59
			Men's 1500m Freestyle	14:36.15
			Men's 200m Butterfly	







As of WED 9 OCT 2019

AT	Date of Birth	Height m / ft in	Event	Entry Time
JN - Hungary				
BICZO Bence	19 JAN 1993	1.82 / 6'0"	Men's 200m Freestyle	1:50.95
			Men's 400m Freestyle	4:02.54
			Men's 50m Butterfly	25.57
			Men's 100m Butterfly	54.22
			Men's 200m Butterfly	1:55.86
BUJDOSO Zsombor	3 JUL 2004	-	Men's 50m Freestyle	
			Men's 100m Freestyle	
			Men's 200m Freestyle	
			Men's 400m Freestyle	
			Men's 1500m Freestyle	
			Men's 50m Backstroke	
			Men's 100m Backstroke	
			Men's 200m Backstroke	
			Men's 50m Breaststroke	
			Men's 100m Breaststroke	
			Men's 200m Breaststroke	
			Men's 50m Butterfly	
			Men's 100m Butterfly	
			Men's 200m Butterfly	
			Men's 200m Individual Medley	
			Men's 400m Individual Medley	
FOLDHAZI David	6 JAN 1995	1.87 / 6'2"	Men's 50m Freestyle	
			Men's 100m Freestyle	
			Men's 200m Freestyle	
			Men's 400m Freestyle	
			Men's 50m Backstroke	
			Men's 200m Backstroke	
			Men's 100m Breaststroke	
HOSSZU Katinka	3 MAY 1989	1.72 / 5'8"	Women's 100m Freestyle	55.75
			Women's 200m Freestyle	1:57.18
			Women's 400m Freestyle	4:05.16
			Women's 800m Freestyle	8:34.58
			Women's 50m Backstroke	28.37
			Women's 100m Backstroke	59.48
			Women's 200m Backstroke	2:06.94
			Women's 100m Breaststroke	1:09.33
			Women's 200m Breaststroke	2:30.16
			Women's 50m Butterfly	27.11
			Women's 100m Butterfly	57.80
			Women's 200m Butterfly	2:06.62
			Women's 200m Individual Medley	2:07.02
			Women's 400m Individual Medley	4:30.39
JAKABOS Zsuzsanna	3 APR 1989	1.82 / 6'0"	Women's 50m Freestyle	25.92
			Women's 200m Freestyle	1:58.40
			Women's 400m Freestyle	4:14.70
			Women's 800m Freestyle	8:50.81
			Women's 200m Backstroke	2:14.12
			Women's 100m Butterfly	58.39
			Women's 200m Butterfly	2:07.48
			-	
			Women's 200m Individual Medley	2:12.75

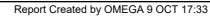
Official Timekeeping by Omega

SWM-----\_\_32A 1.0





OMEGA





ANDEL'S





Page 1/2





NAT	Date of Birth	Height m / ft in	Event	Entry Time
LOBANOVSKIJ Maxim	18 JAN 1996	2.04 / 6'8"	Men's 50m Freestyle	21.79
			Men's 100m Freestyle	49.81
			Men's 50m Butterfly	24.57
MILAK Kristof	20 FEB 2000	1.80 / 5'11"	Men's 50m Freestyle	23.87
			Men's 200m Freestyle	1:46.90
			Men's 400m Freestyle	3:48.08
			Men's 50m Backstroke	25.99
			Men's 50m Butterfly	23.63
			Men's 200m Butterfly	1:50.73
NEMETH Nandor	19 NOV 1999	-	Men's 50m Freestyle	22.18
			Men's 100m Freestyle	48.10
			Men's 200m Freestyle	1:47.80
			Men's 400m Freestyle	
			Men's 50m Backstroke	
			Men's 100m Backstroke	
			Men's 50m Butterfly	24.23
SZABO Szebasztian	11 MAR 1996	-	Men's 50m Freestyle	22.37
			Men's 100m Freestyle	48.45
			Men's 50m Backstroke	
			Men's 50m Butterfly	22.90
			Men's 100m Butterfly	51.28
SZILAGYI Liliana	19 NOV 1996	1.72 / 5'8"	Women's 50m Freestyle	28.60
			Women's 100m Freestyle	59.04
			Women's 200m Freestyle	2:05.70
			Women's 50m Butterfly	27.09
			Women's 100m Butterfly	58.53
			Women's 200m Butterfly	2:07.67
VERRASZTO David	22 AUG 1988	1.81 / 5'11"	Men's 200m Freestyle	1:53.53
			Men's 400m Freestyle	3:55.60
			Men's 200m Backstroke	2:02.87
			Men's 200m Breaststroke	2:14.44
			Men's 200m Butterfly	1:58.70
			Men's 200m Individual Medley	1:59.65
			Men's 400m Individual Medley	4:10.65
VERRASZTO Evelin	17 JUL 1989	1.74 / 5'9"	Women's 50m Freestyle	26.25
			Women's 100m Freestyle	55.76
			Women's 200m Freestyle	2:00.26
			Women's 50m Butterfly	27.29
			Women's 100m Butterfly	59.94
			Women's 200m Butterfly	2:14.04
			Women's 200m Individual Medley	2:15.04







As of WED 9 OCT 2019

NAT	Date of Birth	Height m / ft in	Event	Entry Time
ITA - Italy				
BURDISSO Federico	20 SEP 2001	-	Men's 200m Freestyle	1:48.95
			Men's 100m Butterfly	51.83
			Men's 200m Butterfly	1:54.39
CUSINATO Ilaria	5 OCT 1999	1.80 / 5'11"	Women's 50m Freestyle	29.98
			Women's 100m Freestyle	1:01.49
			Women's 200m Freestyle	2:01.49
			Women's 400m Freestyle	4:16.10
			Women's 800m Freestyle	
			Women's 50m Backstroke	
			Women's 100m Backstroke	
			Women's 200m Backstroke	2:13.60
			Women's 50m Breaststroke	
			Women's 100m Breaststroke	
			Women's 200m Breaststroke	2:31.63
			Women's 50m Butterfly	28.22
			Women's 100m Butterfly	1:01.25
			Women's 200m Butterfly	2:08.84
			Women's 200m Individual Medley	2:10.25
			Women's 400m Individual Medley	4:34.65

Legend: Information not available Official Timekeeping by Omega SWM-------\_32A 1.0 Report Created by OMEGA 9 OCT 17:33 Page 1/1 VIENNA HOUSE Ω be min Berlin 农夫山泉 NONGFU SPRING speedo Salonpas ANDEL'S OMEGA Sports Metropolis





NAT	Date of Birth	Height m / ft in	Event	Entry Time
JPN - Japan				
HINOMOTO Yuya	14 FEB 1997	-	Men's 50m Breaststroke	27.77
			Men's 100m Breaststroke	59.72
IKARI Yuki	21 AUG 2000	-	Men's 200m Freestyle	1:49.98
			Men's 400m Freestyle	
			Men's 100m Backstroke	
			Men's 100m Butterfly	57.15
			Men's 200m Butterfly	
			Men's 200m Individual Medley	2:00.13
			Men's 400m Individual Medley	4:12.54
IRIE Ryosuke	24 JAN 1990	1.78 / 5'10"	Men's 50m Backstroke	24.88
			Men's 100m Backstroke	52.53
			Men's 200m Backstroke	1:55.11
			Men's 200m Individual Medley	
KOHINATA Kazuki	12 OCT 1994	-	Men's 50m Breaststroke	28.04
			Men's 100m Breaststroke	1:00.19
			Men's 200m Breaststroke	2:08.42
MATSUI Kosuke	28 MAR 1994	-	Men's 50m Freestyle	22.07
			Men's 100m Freestyle	49.40
			Men's 50m Butterfly	23.98
MATSUMOTO Katsuhiro	28 FEB 1997	-	Men's 100m Freestyle	48.52
			Men's 200m Freestyle	1:45.22
OMOTO Rika	8 MAY 1997	-	Women's 50m Freestyle	24.97
			Women's 50m Butterfly	26.38
			Women's 200m Individual Medley	2:08.64
TERAMURA Miho	27 SEP 1994	-	Women's 100m Breaststroke	1:06.77
			Women's 100m Butterfly	
			Women's 200m Individual Medley	2:09.86
WATANABE Hayato	12 JUL 1993	-	Men's 50m Breaststroke	27.58
-			Men's 100m Breaststroke	1:00.04
			Men's 200m Breaststroke	2:10.41
WATANABE Ippei	18 MAR 1997	1.92 / 6'4"	Men's 100m Breaststroke	59.58
••			Men's 200m Breaststroke	2:06.73







As of WED 9 OCT 2019

ΝΑΤ	Date of Birth	Height m / ft in	Event	Entry Time
KGZ - Kyrgyzstan PETRASHOV Denis	1 FEB 2000	1.86 / 6'1"	Men's 50m Breaststroke Men's 100m Breaststroke Men's 200m Breaststroke	28.43 1:00.94 2:11.65

Official Timekeeping by Omega







NAT	Date of Birth	Height m / ft in	Event	Entry Time
LAT - Latvia				
MALUKA leva	9 APR 2003	-	Women's 100m Freestyle	55.57
			Women's 200m Freestyle	2:02.38
			Women's 400m Freestyle	4:24.64
NIKITINA Gabriela	2 JUN 1994	1.79 / 5'10"	Women's 50m Freestyle	25.58
			Women's 100m Freestyle	57.32
			Women's 50m Butterfly	27.48







NAT	Date of Birth	Height m / ft in	Event	Entry Time
LTU - Lithuania				
MARGEVICIUS Deividas	26 APR 1995	-	Men's 50m Butterfly	23.99
			Men's 100m Butterfly	52.55
			Men's 200m Butterfly	2:00.89
RAPSYS Danas	21 MAY 1995	1.91 / 6'3"	Men's 200m Freestyle	1:44.38
			Men's 400m Freestyle	3:43.36
			Men's 1500m Freestyle	
			Men's 200m Individual Medley	1:59.14
SIDLAUSKAS Andrius	6 APR 1997	1.86 / 6'1"	Men's 50m Breaststroke	27.77
			Men's 100m Breaststroke	59.62
			Men's 200m Breaststroke	2:09.71
			Men's 200m Individual Medley	2:01.95







As of WED 9 OCT 2019

NAT	Date of Birth	Height m / ft in	Event	Entry Time
LUX - Luxembourg HENX Julien	20 JUN 1995	1.82 / 6'0"	Men's 50m Freestyle Men's 50m Butterfly	22.71 23.91

Official Timekeeping by Omega







NAT	Date of Birth	Height m / ft in	Event	Entry Time
MRI - Mauritius CHUNG YEE Jonathan	10 AUG 1998	-	Men's 100m Breaststroke Men's 200m Breaststroke	1:06.58 2:21.81







NAT	Date of Birth	Height m / ft in	Event	Entry Time
NED - Netherlands				
KAMMINGA Arno	22 OCT 1995	-	Men's 50m Breaststroke	27.36
			Men's 100m Breaststroke	59.39
			Men's 200m Breaststroke	2:08.48
KROMOWIDJOJO Ranomi	20 AUG 1990	1.79 / 5'10"	Women's 50m Freestyle	24.21
			Women's 100m Freestyle	53.29
			Women's 50m Backstroke	28.25
			Women's 50m Butterfly	25.35
PUTS Jesse	1 AUG 1994	1.88 / 6'2"	Men's 50m Freestyle	21.91
			Men's 100m Freestyle	49.05
			Men's 50m Backstroke	25.45
			Men's 50m Butterfly	23.62
SCHOUTEN Tes	31 DEC 2000	-	Women's 50m Breaststroke	30.97
			Women's 100m Breaststroke	1:06.96
			Women's 200m Breaststroke	2:32.20
TOUSSAINT Kira	22 MAY 1994	1.74 / 5'9"	Women's 50m Freestyle	25.38
			Women's 100m Freestyle	55.12
			Women's 50m Backstroke	27.63
			Women's 100m Backstroke	59.80

Legend:						
- Informa	ation not available					
		Off	icial Timekeeping b	oy Omega		
SWM32A 1.0   Report Created by OMEGA 9 OCT 17:34   P					Page 1/1	
Salonpas	农夫山泉 NONGFU SPRING	$\Omega$ OMEGA	speedo	VIENNA HOUSE ANDEL'S Desce	Constanting of the second seco	Sports Metropolis





As of WED 9 OCT 2019

NAT	Date of Birth	Height m / ft in	Event	Entry Time
PAR - Paraguay				
ARRUA Maria	3 MAR 1999	1.64 / 5'5"	Women's 50m Freestyle	
			Women's 50m Backstroke	30.24
			Women's 100m Backstroke	1:05.21
			Women's 200m Backstroke	2:24.48
HOCKIN Benjamin	27 SEP 1986	1.95 / 6'5"	Men's 50m Freestyle	23.02
			Men's 100m Freestyle	49.33
			Men's 50m Butterfly	23.90
			Men's 100m Butterfly	53.43

Official Timekeeping by Omega







As of WED 9 OCT 2019

NAT	Date of Birth	Height m / ft in	Event	Entry Time
POL - Poland				
BARTOSIEWICZ Jakub	2 AUG 1995	-	Men's 50m Freestyle	
			Men's 100m Freestyle	
			Men's 50m Butterfly	
			Men's 100m Butterfly	
BUJAK Dominik	27 APR 1999	-	Men's 400m Freestyle	3:57.6
			Men's 200m Individual Medley	2:02.8
			Men's 400m Individual Medley	4:19.4
HALLMANN Weronika	20 JUL 2000	-	Women's 50m Breaststroke	31.4
			Women's 100m Breaststroke	1:08.7
			Women's 200m Breaststroke	2:29.5
KACZOROWSKI Jakub	18 MAY 1997	-	Men's 50m Freestyle	
			Men's 100m Freestyle	
			Men's 200m Freestyle	
			Men's 400m Freestyle	
KLIMEK Marta	24 JAN 2003	_	Women's 50m Freestyle	26.9
	24 0/ 11 2000		Women's 100m Freestyle	57.0
			Women's 200m Freestyle	2:00.3
			Women's 200m Freestyle	4:28.2
KNOP Aleksandra	9 SEP 2003		,	4.20.2
KNOP Aleksanura	9 SEF 2003	-	Women's 100m Freestyle	2:01.1
			Women's 200m Freestyle	
	11 MAD 2000		Women's 400m Freestyle	4:14.4
M YNARCZYK Karol	14 MAR 2000	-	Men's 100m Freestyle	
			Men's 200m Freestyle	
			Men's 50m Backstroke	
			Men's 100m Backstroke	
			Men's 200m Backstroke	
MAJERSKI Jakub	18 AUG 2000	-	Men's 200m Freestyle	
			Men's 50m Butterfly	24.2
			Men's 100m Butterfly	52.6
			Men's 200m Butterfly	2:00.7
RADZISZEWSKI Krzysztof	29 JAN 2002	-	Men's 50m Freestyle	24.2
			Men's 50m Backstroke	25.6
			Men's 100m Backstroke	57.0
ROGUSKI Bart Omiej	13 MAY 1993	-	Men's 50m Breaststroke	28.4
			Men's 100m Breaststroke	1:02.0
			Men's 200m Breaststroke	2:11.3
SKIERKA Jakub	4 OCT 1998	1.85 / 6'1"	Men's 50m Backstroke	26.8
			Men's 100m Backstroke	55.6
			Men's 200m Backstroke	1:57.6
STOKOWSKI Kacper	6 JAN 1999	1.89 / 6'2"	Men's 100m Freestyle	50.4
			Men's 200m Freestyle	1:49.4
			Men's 50m Backstroke	25.2
			Men's 100m Backstroke	55.0
			Men's 100m Butterfly	
WAGROWSKI Marcel	19 DEC 1999	-	Men's 100m Butterfly	59.7
			Men's 200m Individual Medley	2:00.7
			Men's 400m Individual Medley	4:24.6
WOJDAK Wojciech	13 MAR 1996	1.92 / 6'4"	Men's 200m Freestyle	1:50.5
2			Men's 400m Freestyle	3:47.8
			Men's 1500m Freestyle	14:59.9

Official Timekeeping by Omega



Report Created by OMEGA 9 OCT 17:34



ANDEL'S





Page 1/2







NAT Date of Birth	Height m / ft in	Event	Entry Time
-------------------	---------------------	-------	------------







As of WED 9 OCT 2019

NAT	Date of Birth	Height m / ft in	Event	Entry Time
POR - Portugal				
DURAES Diana	8 JUN 1996	1.73 / 5'8"	Women's 200m Freestyle	2:02.86
			Women's 400m Freestyle	4:12.16
			Women's 800m Freestyle	8:35.53
			Women's 200m Individual Medley	2:21.84
			Women's 400m Individual Medley	4:46.66

Official Timekeeping by Omega







NAT	Date of Birth	Height m / ft in	Event	Entry Time
QAT - Qatar				
ABOUELELA Youssef	19 JAN 2005	-	Men's 50m Freestyle	30.45
			Men's 100m Freestyle	1:02.06
			Men's 50m Backstroke	
			Men's 100m Backstroke	
			Men's 200m Backstroke	
			Men's 50m Butterfly	29.72
			Men's 200m Individual Medley	2:24.16
ELHAMAYDA Tameea	12 SEP 2006	-	Men's 50m Freestyle	31.40
			Men's 100m Freestyle	1:03.84
			Men's 50m Backstroke	32.45
			Men's 100m Backstroke	
			Men's 50m Butterfly	28.31
			Men's 100m Butterfly	1:08.20







Γ				
NAT	Date of Birth	Height m / ft in	Event	Entry Time
RSA - South Africa				
BLAKEMORE Kyla	29 MAY 2001	-	Women's 50m Backstroke	32.36
			Women's 100m Backstroke	1:07.37
			Women's 200m Backstroke	
			Women's 50m Butterfly	30.54
MATTHYSEN Lucian	30 MAR 1999	-	Men's 50m Freestyle	
			Men's 100m Freestyle	
Mc GRATH Rourke	7 AUG 2000	-	Men's 50m Freestyle	
			Men's 100m Freestyle	
			Men's 50m Breaststroke	
			Men's 100m Breaststroke	
			Men's 50m Butterfly	







NAT	Date of Birth	Height m / ft in	Event	Entry Time
RUS - Russian Federation				
MOROZOV Vladimir	16 JUN 1992	-	Men's 50m Freestyle	21.44
			Men's 100m Freestyle	47.88
			Men's 50m Backstroke	24.29
			Men's 50m Butterfly	23.38
PAKHOMOV Daniil	5 AUG 1998	1.86 / 6'1"	Men's 50m Butterfly	23.86
			Men's 100m Butterfly	52.04
			Men's 200m Butterfly	1:56.90
			Men's 200m Individual Medley	
			Men's 400m Individual Medley	
SIMONOVA Vitalina	18 SEP 1992	-	Women's 50m Freestyle	26.99
			Women's 100m Freestyle	58.00
			Women's 200m Freestyle	2:05.06
			Women's 400m Freestyle	4:25.62
			Women's 800m Freestyle	9:01.22
			Women's 50m Breaststroke	32.01
			Women's 100m Breaststroke	1:07.56
			Women's 200m Breaststroke	2:23.86
			Women's 50m Butterfly	28.72
			Women's 100m Butterfly	1:04.29
			Women's 200m Individual Medley	2:18.43
			Women's 400m Individual Medley	4:52.49
TARASEVICH Grigory	1 AUG 1995	-	Men's 50m Backstroke	24.64
			Men's 100m Backstroke	53.29
			Men's 200m Backstroke	1:57.07
ZHILKIN Andrey	9 MAR 1995	-	Men's 50m Freestyle	23.18
-			Men's 50m Butterfly	23.06
			Men's 100m Butterfly	52.18
			Men's 200m Individual Medley	1:58.16







As of WED 9 OCT 2019

NAT	Date of Birth	Height m / ft in	Event	Entry Time
SEN - Senegal NIANE Abdoul K M	20 AUG 1988	1.86 / 6'1"	Men's 50m Freestyle Men's 100m Freestyle	23.58 51.92

Official Timekeeping by Omega







As of WED 9 OCT 2019

NAT	Date of Birth	Height m / ft in	Event	Entry Time
SGP - Singapore				
CHUA Yi Shou Darren	20 MAR 2000	1.75 / 5'9"	Men's 50m Freestyle	22.99
			Men's 100m Freestyle	49.66
			Men's 200m Freestyle	1:48.63
			Men's 50m Backstroke	
			Men's 50m Breaststroke	28.86
			Men's 50m Butterfly	26.00
			Men's 100m Butterfly	
			Men's 200m Individual Medley	2:03.54
TAN Jonathan Eu Jin	11 MAR 2002	1.65 / 5'5"	Men's 50m Freestyle	22.46
			Men's 100m Freestyle	49.73
			Men's 200m Freestyle	1:48.70
			Men's 50m Backstroke	
			Men's 50m Breaststroke	
			Men's 50m Butterfly	25.54
			Men's 100m Butterfly	54.12
			Men's 200m Butterfly	

Official Timekeeping by Omega







NAT	Date of Birth	Height m / ft in	Event	Entry Time
SRB - Serbia				
BOBAR Aleksa	9 DEC 1999	-	Men's 100m Freestyle	50.17
			Men's 200m Freestyle	1:50.18
CELIC Vuk	7 NOV 1996	1.90 / 6'3"	Men's 400m Freestyle	3:55.76
			Men's 1500m Freestyle	15:11.52
NIKOLIC Uros	20 JUL 1996	1.88 / 6'2"	Men's 50m Freestyle	22.73
			Men's 100m Freestyle	49.59
SILADI Caba	23 AUG 1990	1.85 / 6'1"	Men's 50m Breaststroke	26.83
			Men's 100m Breaststroke	59.40







NAT	Date of Birth	Height m / ft in	Event	Entry Time
SUI - Switzerland				
DESPLANCHES Jeremy	7 AUG 1994	-	Men's 50m Backstroke	
			Men's 200m Backstroke	2:00.61
			Men's 100m Breaststroke	1:02.74
			Men's 200m Breaststroke	2:12.45
			Men's 200m Individual Medley	1:56.56
			Men's 400m Individual Medley	4:12.86
TOURETSKI Alexandra	20 SEP 1994	-	Women's 50m Freestyle	25.21
			Women's 100m Freestyle	56.51
			Women's 50m Butterfly	26.19
			Women's 100m Butterfly	59.17







As of WED 9 OCT 2019

NAT	Date of Birth	Height m / ft in	Event	Entry Time
SUR - Suriname TJON-A-JOE Renzo	8 JUL 1995	1.95 / 6'5"	Men's 50m Freestyle Men's 100m Freestyle	22.24 49.29

Official Timekeeping by Omega







As of WED 9 OCT 2019

NAT	Date of Birth	Height m / ft in	Event	Entry Time
SVK - Slovakia				
TRNIKOVA Nikoleta	29 JUL 2002	1.68 / 5'6"	Women's 50m Breaststroke	32.98
			Women's 100m Breaststroke	1:11.57
			Women's 200m Breaststroke	2:27.96
			Women's 200m Individual Medley	2:17.88
			Women's 400m Individual Medley	4:50.29

Official Timekeeping by Omega







As of WED 9 OCT 2019

ντ	Date of Birth	Height m / ft in	Event	Entry Time
/E - Sweden				
COLEMAN Michelle	31 OCT 1993	1.86 / 6'1"	Women's 50m Freestyle	24.65
			Women's 100m Freestyle	53.63
			Women's 200m Freestyle	1:58.68
			Women's 50m Butterfly	26.78
EDVARDSSON Albin	12 APR 2000	-	Men's 50m Breaststroke	29.2
			Men's 100m Breaststroke	1:04.5
			Men's 50m Butterfly	26.2
ERIKSSON Hanna	12 APR 1999	1.73 / 5'8"	Women's 100m Freestyle	56.0
			Women's 200m Freestyle	2:00.4
			Women's 400m Freestyle	4:14.8
FISCHER Daniel	27 MAR 2002	-	Men's 50m Freestyle	23.9
			Men's 100m Freestyle	52.2
			Men's 200m Freestyle	1:54.5
			Men's 50m Butterfly	26.0
			Men's 200m Individual Medley	2:09.5
FORSS Trine	19 MAY 2003	-	Women's 50m Freestyle	27.0
			Women's 100m Freestyle	57.9
			Women's 50m Backstroke	29.1
			Women's 100m Backstroke	1:03.1
GUSTAVSSON Julius	5 JUN 2002	-	Men's 100m Breaststroke	1:04.7
			Men's 200m Breaststroke	2:20.9
			Men's 200m Individual Medley	2:10.8
HASSLING Emil	24 JUN 2000	1.86 / 6'1"	Men's 100m Breaststroke	1:04.7
			Men's 200m Individual Medley	2:04.3
			Men's 400m Individual Medley	4:28.5
HENRIKSEN Gustav	9 JUN 2002	-	Men's 50m Backstroke	27.3
			Men's 100m Backstroke	57.5
			Men's 200m Backstroke	2:05.0
HOEKFELT Gustav	30 AUG 1994	1.82 / 6'0"	Men's 50m Backstroke	25.2
			Men's 100m Backstroke	54.8
			Men's 200m Backstroke	2:05.6
HOLMBERG Sebastian	18 DEC 1991	1.91 / 6'3"	Men's 50m Freestyle	23.6
			Men's 100m Freestyle	
			Men's 50m Backstroke	27.1
	0.1411.0000		Men's 50m Butterfly	24.0
JERNSTEDT Edith	9 JAN 2002	-	Women's 100m Butterfly	1:00.0
			Women's 200m Butterfly	2:14.7
			Women's 200m Individual Medley	2:19.6
			Women's 400m Individual Medley	4:58.6
JUNEVIK Sara	14 FEB 2000	-	Women's 50m Freestyle	26.4
			Women's 100m Freestyle Women's 50m Backstroke	56.5 30.1
			Women's 50m Butterfly Women's 100m Butterfly	26.3 1:00.2
KAHL Linus	17 MAY 2001		Men's 50m Breaststroke	29.7
	17 WAT 2001	-	Men's 100m Breaststroke	1:03.4
			Men's 200m Breaststroke	2:19.1
			Men's 50m Butterfly	25.0
			Men's 100m Butterfly	57.0
			Men's 200m Individual Medley	2:04.7
KLINGERYD JALAMO Victor	9 APR 2000	-	Men's 50m Butterfly	2.04.7
	574172000			20.0

Official Timekeeping by Omega Report Created by OMEGA 9 OCT 17:34

SWM-------\_32A 1.0

农夫山泉 NONGFU SPRING





speedo

VIENNA HOUSE ANDEL'S





Page 1/3

Sports Metropolis





As of WED 9 OCT 2019

NAT		Date of Birth	Height m / ft in	Event	Entry Time
				Man's 100m Buttorfu	
				Men's 100m Butterfly Men's 200m Butterfly	55.50 2:03.65
KE	RON Kristian	9 MAR 1992	1.94 / 6'4"	2	52.53
NP	CON KIISIIAN	9 MAR 1992	1.94/04	Men's 100m Freestyle	1:54.10
				Men's 200m Freestyle Men's 50m Backstroke	27.74
				Men's 100m Backstroke	57.56
				Men's 200m Backstroke	2:03.62
KI	IRAS Magdalena	14 MAY 1988	1.72 / 5'8"	Women's 50m Freestyle	25.90
		14 10/01 1000	1.72700	Women's 100m Freestyle	56.47
				Women's 50m Backstroke	29.51
				Women's 100m Backstroke	1:09.61
				Women's 50m Butterfly	27.54
	JEQVIST Ida	5 MAY 1999	1.81 / 5'11"	Women's 50m Freestyle	26.09
		0 100 1000	1.017011	Women's 50m Backstroke	30.02
				Women's 50m Butterfly	26.58
				Women's 100m Butterfly	1:02.48
ιu	NDBLAD Alicia	6 APR 2001	-	Women's 50m Freestyle	26.96
20		07.1.1.2001		Women's 100m Freestyle	57.03
				Women's 200m Freestyle	2:04.72
				Women's 400m Freestyle	4:28.33
				Women's 50m Butterfly	28.34
				Women's 100m Butterfly	1:03.36
PA	PAULSSON Adam	14 MAR 1995	1.91 / 6'3"	Men's 100m Freestyle	52.20
				Men's 200m Freestyle	1:50.04
				Men's 400m Freestyle	3:51.28
				Men's 400m Individual Medley	4:17.32
PE	RSSON Elias	3 APR 2002	-	Men's 50m Freestyle	23.28
				Men's 100m Freestyle	51.04
				Men's 200m Freestyle	1:53.59
				Men's 50m Butterfly	24.86
				Men's 100m Butterfly	56.20
PE	RSSON Gustav	8 JUN 2000	-	Men's 50m Breaststroke	29.13
				Men's 100m Breaststroke	1:03.20
				Men's 200m Breaststroke	2:17.21
RA	SMUSSON Nelly	16 SEP 2001	-	Women's 50m Breaststroke	33.71
				Women's 100m Breaststroke	1:11.31
				Women's 200m Breaststroke	2:37.97
RC	ONNINGDAL Emilia	29 JUL 2002	-	Women's 100m Freestyle	57.65
				Women's 200m Freestyle	2:05.01
				Women's 400m Freestyle	4:28.55
				Women's 200m Individual Medley	2:21.00
RC	SVALL Hanna	10 FEB 2000	-	Women's 50m Backstroke	29.42
				Women's 100m Backstroke	1:02.39
				Women's 200m Backstroke	2:15.74
				Women's 50m Butterfly	27.24
RY	′DAHL Johan	3 MAY 2001	-	Men's 50m Freestyle	24.24
				Men's 100m Freestyle	51.99
				Men's 50m Butterfly	24.63
				Men's 100m Butterfly	55.29
RY	DBECK NORDEN Esther	30 NOV 2001	-	Women's 200m Freestyle	2:07.35

Official Timekeeping by Omega Report Created by OMEGA 9 OCT 17:34

SWM------\_\_32A 1.0

农夫山泉 NONGFU SPRING







ANDEL'S







be in Berlin

Sports Metropolis





NAT	Date of Birth	Height m / ft in	Event	Entry Time
			Women's 800m Freestyle	9:02.25
SEELIGER Bjoern	11 JAN 2000	2.00 / 6'7"	Men's 50m Freestyle	22.27
			Men's 100m Freestyle	50.41
			Men's 50m Backstroke	25.45
			Men's 100m Backstroke	55.89
VARGA Stefan	27 NOV 2000	-	Men's 50m Freestyle	26.02
			Men's 100m Freestyle	53.06
			Men's 50m Backstroke	26.64
			Men's 100m Backstroke	57.71
			Men's 100m Butterfly	56.65
			Men's 200m Individual Medley	2:08.05







NAT	Date of Birth	Height m / ft in	Event	Entry Time
TUN - Tunisia				
HAFNAOUI Ahmed	4 DEC 2002	-	Men's 200m Freestyle	1:50.86
			Men's 400m Freestyle	3:52.05
			Men's 1500m Freestyle	15:16.04







NAT	Date of Birth	Height m / ft in	Event	Entry Time
UR - Turkey				
ACIMIS Yalim	8 NOV 1994	-	Men's 50m Freestyle	22.72
			Men's 100m Freestyle	50.05
			Men's 50m Butterfly	25.34
AYDIN Metin	26 FEB 1995	-	Men's 100m Backstroke	55.27
			Men's 200m Backstroke	2:06.24
			Men's 100m Breaststroke	1:07.28
			Men's 50m Butterfly	26.01
			Men's 200m Individual Medley	2:00.95
BILGIN Zehra	27 APR 2002	-	Women's 100m Freestyle	57.91
			Women's 100m Butterfly	1:00.63
			Women's 200m Butterfly	2:11.70
GUVENC Gizem	9 AUG 2002	-	Women's 50m Freestyle	26.38
			Women's 100m Freestyle	56.12
			Women's 200m Freestyle	2:00.77
			Women's 400m Freestyle	
			Women's 50m Butterfly	29.09
			Women's 100m Butterfly	1:02.30
HAKAN Batuhan	22 JUL 1998	1.90 / 6'3"	Men's 200m Freestyle	1:50.77
			Men's 400m Freestyle	3:55.08
			Men's 1500m Freestyle	
OZBILEN Selen	22 MAR 2001	-	Women's 50m Freestyle	25.48
			Women's 100m Freestyle	55.30
			Women's 200m Freestyle	2:04.45
OZKUL Berk	30 JUN 1998	-	Men's 100m Freestyle	53.02
			Men's 50m Backstroke	26.24
			Men's 100m Backstroke	55.91
			Men's 200m Backstroke	2:02.58
			Men's 50m Butterfly	24.29
			Men's 100m Butterfly	53.50
SAKCI Huseyin	15 NOV 1997	2.03 / 6'8"	Men's 50m Freestyle	22.19
			Men's 100m Freestyle	49.43
			Men's 50m Breaststroke	26.87
			Men's 100m Breaststroke	58.85
			Men's 50m Butterfly	24.29
ZEREN Zulal	15 APR 1995	1.77 / 5'10"	Women's 50m Backstroke	31.22
· <u>····································</u>			Women's 100m Backstroke	1:04.37
			Women's 200m Backstroke	2:15.52







As of WED 9 OCT 2019

AT	Date of Birth	Height m / ft in	Event	Entry Time
SA - United States of America				
ANDREW Michael	18 APR 1999	1.96 / 6'5"	Men's 50m Freestyle	21.40
			Men's 100m Freestyle	49.8
			Men's 50m Backstroke	24.39
			Men's 100m Backstroke	53.40
			Men's 200m Backstroke	
			Men's 50m Breaststroke	26.84
			Men's 100m Breaststroke Men's 200m Breaststroke	59.38
			Men's 50m Butterfly	22.8
			Men's 100m Butterfly	51.5
			Men's 200m Individual Medley	1:57.4
			Men's 400m Individual Medley	
ERVIN Anthony	26 MAY 1981	1.90 / 6'3"	Men's 50m Freestyle Men's 100m Freestyle	22.68
GAMBETTA Paige	20 JAN 2002	-	Women's 50m Freestyle	27.99
U U			Women's 100m Freestyle	1:00.2
			Women's 200m Freestyle	2:08.6
			Women's 50m Backstroke	33.6
			Women's 100m Backstroke	1:07.0
			Women's 200m Backstroke	2:22.7
JUNG Yurack	18 MAR 2003	-	Men's 50m Freestyle	27.1
			Men's 100m Freestyle	57.6
			Men's 50m Breaststroke	31.0
			Men's 100m Breaststroke	1:05.9
			Men's 200m Breaststroke	2:26.1
			Men's 50m Butterfly	2.2011
KIM Ryan	13 MAY 2002	-	Men's 50m Breaststroke	30.7
			Men's 100m Breaststroke	1:07.6
			Men's 200m Breaststroke	2:26.5
			Men's 50m Butterfly	25.7
			Men's 100m Butterfly	57.7
			Men's 200m Butterfly	2:11.4
LI Kaia	29 NOV 2003	-	Women's 50m Freestyle	27.5
	201101 2000		Women's 200m Backstroke	2:22.2
			Women's 100m Breaststroke	1:14.5
			Women's 200m Breaststroke	2:39.2
			Women's 200m Individual Medley	2:21.9
			Women's 400m Individual Medley	5:03.7
LU Sydney	29 JUN 2004	_	Women's 50m Freestyle	28.2
Lo cyulicy	23 0011 2004		Women's 100m Breaststroke	1:15.0
			Women's 100m Butterfly	1:01.4
			Women's 200m Butterfly	2:19.6
			Women's 200m Individual Medley	2:13.6
			Women's 400m Individual Medley	5:09.2
MORIDAIRA Shogo	27 JUN 2001	_	Men's 100m Breaststroke	1:06.9
	27 0011 2001	-	Men's 200m Breaststroke	2:23.3
			Men's 200m Breaststroke	58.4
			Men's 200m Butterfly	2:11.5
			Men's 200m Individual Medley	2:11.5
			Men's 200m Individual Medley Men's 400m Individual Medley	4:37.2
REN Alex	14 4110 2002			4.37.2
REIN AIEX	14 AUG 2002	-	Men's 100m Freestyle	55.3

Official Timekeeping by Omega Report Created by OMEGA 9 OCT 17:34

SWM------\_\_32A 1.0

农夫山泉 NONGFU SPRING

Salonpas





ANDEL'S





Page 1/2





NAT	Date of Birth	Height m / ft in	Event	Entry Time
			Men's 200m Freestyle	1:54.93
			Men's 200m Preestyle	2:08.42
				2.08.42
			Men's 100m Butterfly	
			Men's 200m Individual Medley	2:08.57
			Men's 400m Individual Medley	4:36.28
RUDOLPH Alexandra	1 MAR 2002	-	Women's 50m Freestyle	27.74
			Women's 100m Freestyle	58.75
			Women's 50m Breaststroke	34.48
			Women's 100m Breaststroke	1:14.37
			Women's 200m Breaststroke	2:39.44
			Women's 50m Butterfly	28.58
WANG Andrew	26 DEC 2002	-	Men's 100m Freestyle	58.11
			Men's 200m Freestyle	1:59.72
			Men's 400m Freestyle	4:11.26
			Men's 1500m Freestyle	16:33.83
			Men's 400m Individual Medley	4:46.66
WU Amy	4 APR 2002	-	Women's 50m Backstroke	31.59
			Women's 100m Backstroke	1:06.97
			Women's 50m Breaststroke	35.78
			Women's 100m Breaststroke	1:15.96
			Women's 200m Breaststroke	2:46.47
			Women's 100m Butterfly	1:05.38







NAT	Date of Birth	Height m / ft in	Event	Entry Time
UZB - Uzbekistan				
ABDIJALILOV Mukhamedjan	15 JUN 2000	-	Men's 50m Freestyle	
			Men's 100m Freestyle	
			Men's 200m Freestyle	
			Men's 50m Butterfly	
ABDUJALILOV Khojiakbar	30 JAN 2002	-	Men's 50m Freestyle	24.08
			Men's 100m Freestyle	53.69
			Men's 100m Backstroke	1:00.53
JUMABAEVA Muslima	9 NOV 2002	-	Women's 50m Freestyle	28.21
			Women's 100m Freestyle	1:02.48
			Women's 50m Butterfly	29.89
			Women's 100m Butterfly	1:07.33
KRITININA Natalya	6 JAN 2001	-	Women's 50m Freestyle	26.47
			Women's 100m Freestyle	59.19
MUSTAFIN Vladislav	26 SEP 1995	1.81 / 5'11"	Men's 50m Breaststroke	27.41
			Men's 100m Breaststroke	1:01.04
SIDORCHUK Aleksey	14 MAY 2002	-	Men's 50m Breaststroke	28.30
			Men's 100m Breaststroke	1:03.76
TURSUNOV Khurshidjon	5 AUG 1994	1.94 / 6'4"	Men's 50m Freestyle	23.02
			Men's 100m Freestyle	49.90
YUSUPBAEV Adilbek	5 APR 2002	-	Men's 50m Freestyle	23.67
			Men's 50m Backstroke	26.76
			Men's 100m Backstroke	58.01
			Men's 200m Backstroke	

